GOODING Police Department

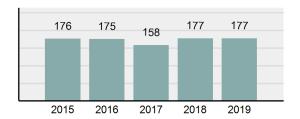
Population: 3,457 County: Gooding

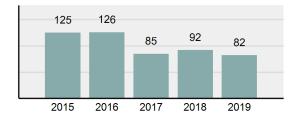
| Offense Overview | | | |
|------------------|--|----------|--|
| • | Offense Total | 177 | |
| • | % change from 2018 | 0% | |
| • | # of cleared offenses | 94 | |
| • | Percent Cleared | 53.11% | |
| • | Group "A" Crime Rate per 100,000 population | 5,120.05 | |
| • | Summary based reporting crime rate per 100,000 populated is calculated for other state crime comparisons only. | 1,562.05 | |

| Overview |
|----------|
| |
| |

| • | Arrest Total | 82 |
|---|------------------------------------|----------|
| • | % change from 2018 | -10.87% |
| • | Adult Arrest total | 60 |
| • | Juvenile Arrest total | 22 |
| • | Arrest Rate per 100,000 population | 2,372.00 |

Total Offenses - 5 year trend





| | Offenses | | Arrests | |
|--|------------|-----------|---------|----------|
| Group "A" Offenses | # Reported | # Cleared | Adult | Juvenile |
| Murder | 0 | 0 | 0 | 0 |
| Negligent Manslaughter | 0 | 0 | 0 | 0 |
| Rape | 0 | 0 | 0 | 0 |
| Sodomy | 0 | 0 | 0 | 0 |
| Sexual Assault w/Obj | 0 | 0 | 0 | 0 |
| Fondling | 12 | 10 | 1 | 2 |
| Aggravated Assault | 3 | 2 | 1 | 0 |
| Simple Assault | 26 | 22 | 7 | 3 |
| Intimidation | 3 | 2 | 0 | 0 |
| Kidnapping | 5 | 3 | 0 | 0 |
| Incest | 0 | 0 | 0 | 0 |
| Statutory Rape | 0 | 0 | 0 | 0 |
| Human Trafficking, Commercial Sex Acts | 0 | 0 | 0 | 0 |
| Human Trafficking, Involuntary Servitude | 0 | 0 | 0 | 0 |
| Robbery | 1 | 0 | 0 | 0 |
| Burglary/Breaking and Entering | 14 | 3 | 2 | 0 |
| Larceny/Theft Offenses | 32 | 8 | 1 | 0 |
| Motor Vehicle Theft | 3 | 2 | 1 | 0 |
| Arson | 1 | 0 | 0 | 0 |
| Destruction Of Property | 21 | 3 | 1 | 1 |
| Counterfeiting/Forgery | 3 | 1 | 1 | 0 |
| Fraud Offenses | 18 | 9 | 0 | 0 |
| Embezzlement | 0 | 0 | 0 | 0 |
| Extortion/Blackmail | 0 | 0 | 0 | 0 |
| Bribery | 0 | 0 | 0 | 0 |
| Stolen Property Offenses | 1 | 1 | 0 | 0 |
| Drug/Narcotic Violations | 17 | 15 | 7 | 5 |
| Drug Equipment Violations | 14 | 12 | 1 | 1 |
| Gambling Offenses | 0 | 0 | 0 | 0 |
| Pornography/Obscene Material | 0 | 0 | 0 | 0 |
| Prostitution Offenses | 0 | 0 | 0 | 0 |
| Weapons Law Violations | 3 | 1 | 0 | 1 |
| Animal Cruelty | 0 | 0 | 0 | 0 |
| Total Group "A" | 177 | 94 | 23 | 13 |

| | Arrests | |
|--------------------------------------|---------|----------|
| Group "B" Arrests | Adult | Juvenile |
| Bad Checks | 0 | 0 |
| Curfew/Loitering/Vagrancy Violations | 0 | 0 |
| Disorderly Conduct | 4 | 1 |
| DUI | 9 | 0 |
| Drunkenness | 0 | 0 |
| Family Offenses, Nonviolent | 0 | 0 |
| Liquor Law Violations | 0 | 0 |
| Peeping Tom | 0 | 0 |
| Trespass of Real Property | 3 | 3 |
| All Other Offenses | 21 | 5 |
| Total Group "B" | 37 | 9 |

HAGERMAN Police Department

Population: 883
County: Gooding

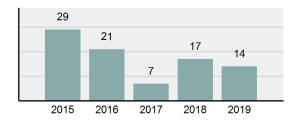
| Offense Total | 14 |
|--|---|
| % change from 2018 | -17.65% |
| # of cleared offenses | 2 |
| Percent Cleared | 14.29% |
| Group "A" Crime Rate per 100,000 population | 1,585.50 |
| Summary based reporting crime rate per 100,000 populated is calculated for other state crime comparisons only. | 679.50 |
| | % change from 2018 # of cleared offenses Percent Cleared Group "A" Crime Rate per 100,000 population Summary based reporting crime rate per 100,000 populated is calculated for other state crime |

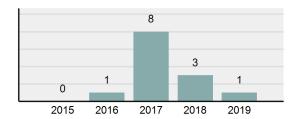
| Arrest | |
|--------|--|
| | |

Offense Overview

| • | Arrest Total | 1 |
|---|------------------------------------|---------|
| • | % change from 2018 | -66.67% |
| • | Adult Arrest total | 1 |
| • | Juvenile Arrest total | 0 |
| • | Arrest Rate per 100,000 population | 113.25 |

Total Offenses - 5 year trend





| | Offenses | | Arrests | |
|---|------------|-----------|---------|----------|
| Group "A" Offenses | # Reported | # Cleared | Adult | Juvenile |
| Murder | 0 | 0 | 0 | 0 |
| Negligent Manslaughter | 0 | 0 | 0 | 0 |
| Rape | 0 | 0 | 0 | 0 |
| Sodomy | 0 | 0 | 0 | 0 |
| Sexual Assault w/Obj | 0 | 0 | 0 | 0 |
| Fondling | 0 | 0 | 0 | 0 |
| Aggravated Assault | 1 | 0 | 0 | 0 |
| Simple Assault | 2 | 0 | 0 | 0 |
| Intimidation | 0 | 0 | 0 | 0 |
| Kidnapping | 0 | 0 | 0 | 0 |
| Incest | 0 | 0 | 0 | 0 |
| Statutory Rape | 0 | 0 | 0 | 0 |
| Human Trafficking, Commercial Sex Acts | 0 | 0 | 0 | 0 |
| Human Trafficking, Involuntary Servitude | 0 | 0 | 0 | 0 |
| Robbery | 0 | 0 | 0 | 0 |
| Burglary/Breaking and Entering | 2 | 0 | 0 | 0 |
| Larceny/Theft Offenses | 2 | 0 | 0 | 0 |
| Motor Vehicle Theft | 1 | 0 | 0 | 0 |
| Arson | 0 | 0 | 0 | 0 |
| Destruction Of Property | 0 | 0 | 0 | 0 |
| Counterfeiting/Forgery | 0 | 0 | 0 | 0 |
| Fraud Offenses | 0 | 0 | 0 | 0 |
| Embezzlement | 0 | 0 | 0 | 0 |
| Extortion/Blackmail | 0 | 0 | 0 | 0 |
| Bribery | 0 | 0 | 0 | 0 |
| Stolen Property Offenses | 0 | 0 | 0 | 0 |
| Drug/Narcotic Violations | 3 | 1 | 1 | 0 |
| Drug Equipment Violations | 3 | 1 | 0 | 0 |
| Gambling Offenses | 0 | 0 | 0 | 0 |
| Pornography/Obscene Material | 0 | 0 | 0 | 0 |
| Prostitution Offenses | 0 | 0 | 0 | 0 |
| Weapons Law Violations | 0 | 0 | 0 | 0 |
| Animal Cruelty | 0 | 0 | 0 | 0 |
| Total Group "A" | 14 | 2 | 1 | 0 |

| | Arrests | |
|--------------------------------------|---------|----------|
| Group "B" Arrests | Adult | Juvenile |
| Bad Checks | 0 | 0 |
| Curfew/Loitering/Vagrancy Violations | 0 | 0 |
| Disorderly Conduct | 0 | 0 |
| DUI | 0 | 0 |
| Drunkenness | 0 | 0 |
| Family Offenses, Nonviolent | 0 | 0 |
| Liquor Law Violations | 0 | 0 |
| Peeping Tom | 0 | 0 |
| Trespass of Real Property | 0 | 0 |
| All Other Offenses | 0 | 0 |
| Total Group "B" | 0 | 0 |

WENDELL Police Department

Population: 2,707 County: Gooding

| • | Offense Total | 81 |
|---|--|----------|
| • | % change from 2018 | -29.57% |
| • | # of cleared offenses | 7 |
| • | Percent Cleared | 8.64% |
| • | Group "A" Crime Rate per 100,000 population | 2,992.24 |
| • | Summary based reporting crime rate per 100,000 populated is calculated for other state crime comparisons only. | 1,034.36 |

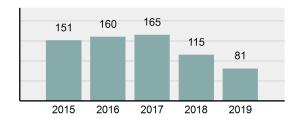
| • | Offense Total | 81 |
|---|--|----------|
| • | % change from 2018 | -29.57% |
| • | # of cleared offenses | 7 |
| • | Percent Cleared | 8.64% |
| • | Group "A" Crime Rate per 100,000 population | 2,992.24 |
| • | Summary based reporting crime rate per 100,000 populated is calculated for other state crime comparisons only. | 1,034.36 |
| 4 | O m . i | |

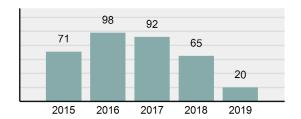
Arrest Overview

Offense Overview

| • | Arrest Total | 20 |
|---|------------------------------------|---------|
| • | % change from 2018 | -69.23% |
| • | Adult Arrest total | 20 |
| • | Juvenile Arrest total | 0 |
| • | Arrest Rate per 100,000 population | 738.83 |

Total Offenses - 5 year trend





| | Offer | nses | Arre | ests |
|---|------------|-----------|-------|----------|
| Group "A" Offenses | # Reported | # Cleared | Adult | Juvenile |
| Murder | 0 | 0 | 0 | 0 |
| Negligent Manslaughter | 0 | 0 | 0 | 0 |
| Rape | 4 | 1 | 1 | 0 |
| Sodomy | 0 | 0 | 0 | 0 |
| Sexual Assault w/Obj | 0 | 0 | 0 | 0 |
| Fondling | 1 | 0 | 0 | 0 |
| Aggravated Assault | 3 | 1 | 0 | 0 |
| Simple Assault | 20 | 1 | 1 | 0 |
| Intimidation | 1 | 0 | 0 | 0 |
| Kidnapping | 0 | 0 | 0 | 0 |
| Incest | 0 | 0 | 0 | 0 |
| Statutory Rape | 0 | 0 | 0 | 0 |
| Human Trafficking, Commercial Sex Acts | 0 | 0 | 0 | 0 |
| Human Trafficking, Involuntary Servitude | 0 | 0 | 0 | 0 |
| Robbery | 0 | 0 | 0 | 0 |
| Burglary/Breaking and Entering | 5 | 0 | 0 | 0 |
| Larceny/Theft Offenses | 11 | 1 | 0 | 0 |
| Motor Vehicle Theft | 5 | 2 | 1 | 0 |
| Arson | 0 | 0 | 0 | 0 |
| Destruction Of Property | 4 | 0 | 0 | 0 |
| Counterfeiting/Forgery | 0 | 0 | 0 | 0 |
| Fraud Offenses | 1 | 0 | 0 | 0 |
| Embezzlement | 0 | 0 | 0 | 0 |
| Extortion/Blackmail | 0 | 0 | 0 | 0 |
| Bribery | 0 | 0 | 0 | 0 |
| Stolen Property Offenses | 0 | 0 | 0 | 0 |
| Drug/Narcotic Violations | 12 | 1 | 1 | 0 |
| Drug Equipment Violations | 13 | 0 | 0 | 0 |
| Gambling Offenses | 0 | 0 | 0 | 0 |
| Pornography/Obscene Material | 0 | 0 | 0 | 0 |
| Prostitution Offenses | 0 | 0 | 0 | 0 |
| Weapons Law Violations | 1 | 0 | 0 | 0 |
| Animal Cruelty | 0 | 0 | 0 | 0 |
| Total Group "A" | 81 | 7 | 4 | 0 |

| | Arrests | | |
|--------------------------------------|---------|----------|--|
| Group "B" Arrests | Adult | Juvenile | |
| Bad Checks | 0 | 0 | |
| Curfew/Loitering/Vagrancy Violations | 0 | 0 | |
| Disorderly Conduct | 1 | 0 | |
| DUI | 7 | 0 | |
| Drunkenness | 0 | 0 | |
| Family Offenses, Nonviolent | 0 | 0 | |
| Liquor Law Violations | 0 | 0 | |
| Peeping Tom | 0 | 0 | |
| Trespass of Real Property | 0 | 0 | |
| All Other Offenses | 8 | 0 | |
| Total Group "B" | 16 | 0 | |

GOODING County Sheriff's Office

Population: 8,182 County: Gooding

| • | Offense Total | 175 |
|---|--|----------|
| • | % change from 2018 | -40.27% |
| • | # of cleared offenses | 45 |
| • | Percent Cleared | 25.71% |
| • | Group "A" Crime Rate per 100,000 population | 2,138.84 |
| • | Summary based reporting crime rate per 100,000 populated is calculated for other state crime comparisons only. | 818.87 |

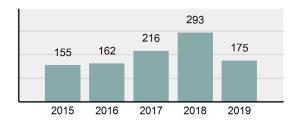
| • | Ollense Total | 175 |
|---|--|----------|
| • | % change from 2018 | -40.27% |
| • | # of cleared offenses | 45 |
| • | Percent Cleared | 25.71% |
| • | Group "A" Crime Rate per 100,000 population | 2,138.84 |
| • | Summary based reporting crime rate per 100,000 populated is calculated for other state crime comparisons only. | 818.87 |

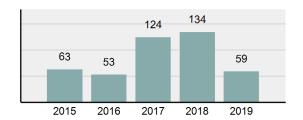
Arrest Overview

Offense Overview

| • | Arrest Total | 59 |
|---|------------------------------------|---------|
| • | % change from 2018 | -55.97% |
| • | Adult Arrest total | 59 |
| • | Juvenile Arrest total | 0 |
| • | Arrest Rate per 100,000 population | 721.10 |

Total Offenses - 5 year trend





| | Offer | nses | Arre | ests |
|---|------------|-----------|-------|----------|
| Group "A" Offenses | # Reported | # Cleared | Adult | Juvenile |
| Murder | 1 | 0 | 0 | 0 |
| Negligent Manslaughter | 0 | 0 | 0 | 0 |
| Rape | 2 | 1 | 0 | 0 |
| Sodomy | 1 | 0 | 0 | 0 |
| Sexual Assault w/Obj | 0 | 0 | 0 | 0 |
| Fondling | 6 | 1 | 1 | 0 |
| Aggravated Assault | 19 | 7 | 5 | 0 |
| Simple Assault | 18 | 6 | 2 | 0 |
| Intimidation | 2 | 0 | 0 | 0 |
| Kidnapping | 0 | 0 | 0 | 0 |
| Incest | 0 | 0 | 0 | 0 |
| Statutory Rape | 0 | 0 | 0 | 0 |
| Human Trafficking, Commercial Sex Acts | 0 | 0 | 0 | 0 |
| Human Trafficking, Involuntary Servitude | 0 | 0 | 0 | 0 |
| Robbery | 0 | 0 | 0 | 0 |
| Burglary/Breaking and Entering | 13 | 1 | 0 | 0 |
| Larceny/Theft Offenses | 20 | 1 | 1 | 0 |
| Motor Vehicle Theft | 12 | 0 | 0 | 0 |
| Arson | 0 | 0 | 0 | 0 |
| Destruction Of Property | 11 | 1 | 0 | 0 |
| Counterfeiting/Forgery | 0 | 0 | 0 | 0 |
| Fraud Offenses | 7 | 1 | 0 | 0 |
| Embezzlement | 0 | 0 | 0 | 0 |
| Extortion/Blackmail | 0 | 0 | 0 | 0 |
| Bribery | 0 | 0 | 0 | 0 |
| Stolen Property Offenses | 2 | 1 | 1 | 0 |
| Drug/Narcotic Violations | 37 | 15 | 14 | 0 |
| Drug Equipment Violations | 22 | 10 | 1 | 0 |
| Gambling Offenses | 0 | 0 | 0 | 0 |
| Pornography/Obscene Material | 0 | 0 | 0 | 0 |
| Prostitution Offenses | 0 | 0 | 0 | 0 |
| Weapons Law Violations | 2 | 0 | 0 | 0 |
| Animal Cruelty | 0 | 0 | 0 | 0 |
| Total Group "A" | 175 | 45 | 25 | 0 |

| | Arrests | | |
|--------------------------------------|---------|----------|--|
| Group "B" Arrests | Adult | Juvenile | |
| Bad Checks | 0 | 0 | |
| Curfew/Loitering/Vagrancy Violations | 0 | 0 | |
| Disorderly Conduct | 1 | 0 | |
| DUI | 13 | 0 | |
| Drunkenness | 0 | 0 | |
| Family Offenses, Nonviolent | 0 | 0 | |
| Liquor Law Violations | 0 | 0 | |
| Peeping Tom | 0 | 0 | |
| Trespass of Real Property | 3 | 0 | |
| All Other Offenses | 17 | 0 | |
| Total Group "B" | 34 | 0 | |

Gooding County Total

Offense Overview

Population: 15,229 County: Gooding

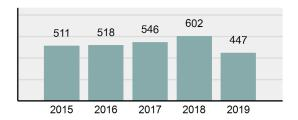
| • | Offense Total | 447 |
|---|--|----------|
| • | % change from 2018 | -25.75% |
| • | # of cleared offenses | 148 |
| • | Percent Cleared | 33.11% |
| • | Group "A" Crime Rate per 100,000 population | 2,935.19 |
| • | Summary based reporting crime rate per 100,000 populated is calculated for other state crime comparisons only. | 1,017.79 |

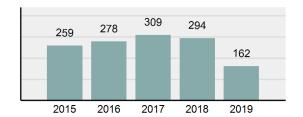
| • | Offense Total | 447 |
|---|--|----------|
| • | % change from 2018 | -25.75% |
| • | # of cleared offenses | 148 |
| • | Percent Cleared | 33.11% |
| • | Group "A" Crime Rate per 100,000 population | 2,935.19 |
| • | Summary based reporting crime rate per 100,000 populated is calculated for other state crime comparisons only. | 1,017.79 |

Arrest Overview

| • | Arrest Total | 162 |
|---|------------------------------------|----------|
| • | % change from 2018 | -44.9% |
| • | Adult Arrest total | 140 |
| • | Juvenile Arrest total | 22 |
| • | Arrest Rate per 100,000 population | 1,063.76 |

Total Offenses - 5 year trend





| | Offer | nses | Arre | ests |
|---|------------|-----------|-------|----------|
| Group "A" Offenses | # Reported | # Cleared | Adult | Juvenile |
| Murder | 1 | 0 | 0 | 0 |
| Negligent Manslaughter | 0 | 0 | 0 | 0 |
| Rape | 6 | 2 | 1 | 0 |
| Sodomy | 1 | 0 | 0 | 0 |
| Sexual Assault w/Obj | 0 | 0 | 0 | 0 |
| Fondling | 19 | 11 | 2 | 2 |
| Aggravated Assault | 26 | 10 | 6 | 0 |
| Simple Assault | 66 | 29 | 10 | 3 |
| Intimidation | 6 | 2 | 0 | 0 |
| Kidnapping | 5 | 3 | 0 | 0 |
| Incest | 0 | 0 | 0 | 0 |
| Statutory Rape | 0 | 0 | 0 | 0 |
| Human Trafficking, Commercial Sex Acts | 0 | 0 | 0 | 0 |
| Human Trafficking, Involuntary Servitude | 0 | 0 | 0 | 0 |
| Robbery | 1 | 0 | 0 | 0 |
| Burglary/Breaking and Entering | 34 | 4 | 2 | 0 |
| Larceny/Theft Offenses | 65 | 10 | 2 | 0 |
| Motor Vehicle Theft | 21 | 4 | 2 | 0 |
| Arson | 1 | 0 | 0 | 0 |
| Destruction Of Property | 36 | 4 | 1 | 1 |
| Counterfeiting/Forgery | 3 | 1 | 1 | 0 |
| Fraud Offenses | 26 | 10 | 0 | 0 |
| Embezzlement | 0 | 0 | 0 | 0 |
| Extortion/Blackmail | 0 | 0 | 0 | 0 |
| Bribery | 0 | 0 | 0 | 0 |
| Stolen Property Offenses | 3 | 2 | 1 | 0 |
| Drug/Narcotic Violations | 69 | 32 | 23 | 5 |
| Drug Equipment Violations | 52 | 23 | 2 | 1 |
| Gambling Offenses | 0 | 0 | 0 | 0 |
| Pornography/Obscene Material | 0 | 0 | 0 | 0 |
| Prostitution Offenses | 0 | 0 | 0 | 0 |
| Weapons Law Violations | 6 | 1 | 0 | 1 |
| Animal Cruelty | 0 | 0 | 0 | 0 |
| Total Group "A" | 447 | 148 | 53 | 13 |

| | Arrests | |
|--------------------------------------|---------|----------|
| Group "B" Arrests | Adult | Juvenile |
| Bad Checks | 0 | 0 |
| Curfew/Loitering/Vagrancy Violations | 0 | 0 |
| Disorderly Conduct | 6 | 1 |
| DUI | 29 | 0 |
| Drunkenness | 0 | 0 |
| Family Offenses, Nonviolent | 0 | 0 |
| Liquor Law Violations | 0 | 0 |
| Peeping Tom | 0 | 0 |
| Trespass of Real Property | 6 | 3 |
| All Other Offenses | 46 | 5 |
| Total Group "B" | 87 | 9 |