## **COTTONWOOD Police Department**

Population: 935 County: Idaho

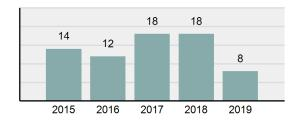
•	Offense Total	8
•	% change from 2018	-55.56%
•	# of cleared offenses	4
•	Percent Cleared	50%
•	Group "A" Crime Rate per 100,000 population	855.61
•	Summary based reporting crime rate per 100,000 populated is calculated for other state crime comparisons only.	213.90

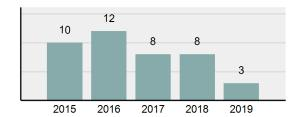
Arrest	Overview
Allest	CACIAICM

Offense Overview

•	Arrest Total	3
•	% change from 2018	-62.5%
•	Adult Arrest total	3
•	Juvenile Arrest total	0
•	Arrest Rate per 100,000	320.86

### Total Offenses - 5 year trend





	Offenses		Arrests	
Group "A" Offenses	# Reported	# Cleared	Adult	Juvenile
Murder	0	0	0	0
Negligent Manslaughter	0	0	0	0
Rape	0	0	0	0
Sodomy	0	0	0	0
Sexual Assault w/Obj	0	0	0	0
Fondling	0	0	0	0
Aggravated Assault	0	0	0	0
Simple Assault	2	2	1	0
Intimidation	0	0	0	0
Kidnapping	0	0	0	0
Incest	0	0	0	0
Statutory Rape	1	1	0	0
Human Trafficking, Commercial Sex Acts	0	0	0	0
Human Trafficking, Involuntary Servitude	0	0	0	0
Robbery	0	0	0	0
Burglary/Breaking and Entering	1	0	0	0
Larceny/Theft Offenses	1	0	0	0
Motor Vehicle Theft	0	0	0	0
Arson	0	0	0	0
Destruction Of Property	0	0	0	0
Counterfeiting/Forgery	1	1	0	0
Fraud Offenses	2	0	0	0
Embezzlement	0	0	0	0
Extortion/Blackmail	0	0	0	0
Bribery	0	0	0	0
Stolen Property Offenses	0	0	0	0
Drug/Narcotic Violations	0	0	0	0
Drug Equipment Violations	0	0	0	0
Gambling Offenses	0	0	0	0
Pornography/Obscene Material	0	0	0	0
Prostitution Offenses	0	0	0	0
Weapons Law Violations	0	0	0	0
Animal Cruelty	0	0	0	0
Total Group "A"	8	4	1	0

	Arrests	
Group "B" Arrests	Adult	Juvenile
Bad Checks	0	0
Curfew/Loitering/Vagrancy Violations	0	0
Disorderly Conduct	0	0
DUI	1	0
Drunkenness	0	0
Family Offenses, Nonviolent	0	0
Liquor Law Violations	0	0
Peeping Tom	0	0
Trespass of Real Property	0	0
All Other Offenses	1	0
Total Group "B"	2	0

## **GRANGEVILLE Police Department**

Population: 3,205 County: Idaho

•	Offense Total	30
•	% change from 2018	-75.21%
•	# of cleared offenses	23
•	Percent Cleared	76.67%
•	Group "A" Crime Rate per 100,000 population	936.04
•	Summary based reporting crime rate per 100,000 populated is calculated for other state crime comparisons only.	374.41

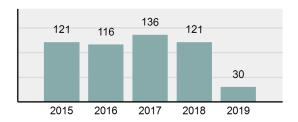
•	% change nom 2016	-13.2170
•	# of cleared offenses	23
•	Percent Cleared	76.67%
•	Group "A" Crime Rate per 100,000 population	936.04
•	Summary based reporting crime rate per 100,000 populated is calculated for other state crime comparisons only.	374.41

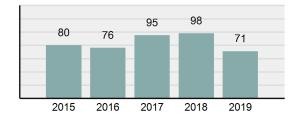
### **Arrest Overview**

Offense Overview

•	Arrest Total	71
•	% change from 2018	-27.55%
•	Adult Arrest total	69
•	Juvenile Arrest total	2
•	Arrest Rate per 100,000 population	2,215.29

### Total Offenses - 5 year trend





	Offenses		Arrests	
Group "A" Offenses	# Reported	# Cleared	Adult	Juvenile
Murder	0	0	0	0
Negligent Manslaughter	0	0	0	0
Rape	1	1	0	1
Sodomy	0	0	0	0
Sexual Assault w/Obj	0	0	0	0
Fondling	1	1	0	1
Aggravated Assault	6	6	4	0
Simple Assault	2	1	1	0
Intimidation	0	0	0	0
Kidnapping	0	0	0	0
Incest	0	0	0	0
Statutory Rape	0	0	0	0
Human Trafficking, Commercial Sex Acts	0	0	0	0
Human Trafficking, Involuntary Servitude	0	0	0	0
Robbery	0	0	0	0
Burglary/Breaking and Entering	1	0	0	0
Larceny/Theft Offenses	4	3	1	0
Motor Vehicle Theft	0	0	0	0
Arson	0	0	0	0
Destruction Of Property	1	0	0	0
Counterfeiting/Forgery	0	0	0	0
Fraud Offenses	0	0	0	0
Embezzlement	0	0	0	0
Extortion/Blackmail	0	0	0	0
Bribery	0	0	0	0
Stolen Property Offenses	0	0	0	0
Drug/Narcotic Violations	7	4	3	0
Drug Equipment Violations	7	7	5	0
Gambling Offenses	0	0	0	0
Pornography/Obscene Material	0	0	0	0
Prostitution Offenses	0	0	0	0
Weapons Law Violations	0	0	0	0
Animal Cruelty	0	0	0	0
Total Group "A"	30	23	14	2

	Arrests	
Group "B" Arrests	Adult	Juvenile
Bad Checks	0	0
Curfew/Loitering/Vagrancy Violations	0	0
Disorderly Conduct	1	0
DUI	10	0
Drunkenness	0	0
Family Offenses, Nonviolent	0	0
Liquor Law Violations	0	0
Peeping Tom	0	0
Trespass of Real Property	0	0
All Other Offenses	44	0
Total Group "B"	55	0

## **IDAHO County Sheriff's Office**

Population: 12,472 County: Idaho

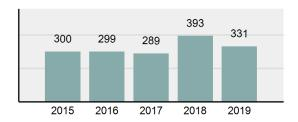
•	Offense Total	331
•	% change from 2018	-15.78%
•	# of cleared offenses	237
•	Percent Cleared	71.6%
•	Group "A" Crime Rate per 100,000 population	2,653.94
•	Summary based reporting crime rate per 100,000 populated is calculated for other state crime comparisons only.	729.63

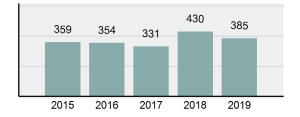
#### **Arrest Overview**

Offense Overview

•	Arrest Total	385
•	% change from 2018	-10.47%
•	Adult Arrest total	382
•	Juvenile Arrest total	3
•	Arrest Rate per 100,000 population	3,086.91

### Total Offenses - 5 year trend





	Offer	nses	Arre	ests
Group "A" Offenses	# Reported	# Cleared	Adult	Juvenile
Murder	0	0	0	0
Negligent Manslaughter	0	0	0	0
Rape	3	1	1	0
Sodomy	0	0	0	0
Sexual Assault w/Obj	0	0	0	0
Fondling	0	0	0	0
Aggravated Assault	22	14	11	0
Simple Assault	24	21	13	0
Intimidation	12	6	3	0
Kidnapping	0	0	0	0
Incest	0	0	0	0
Statutory Rape	2	2	1	0
Human Trafficking, Commercial Sex Acts	0	0	0	0
Human Trafficking, Involuntary Servitude	0	0	0	0
Robbery	1	1	2	0
Burglary/Breaking and Entering	20	1	1	0
Larceny/Theft Offenses	35	7	6	0
Motor Vehicle Theft	10	6	1	0
Arson	0	0	0	0
Destruction Of Property	34	18	8	0
Counterfeiting/Forgery	2	0	0	0
Fraud Offenses	6	3	1	0
Embezzlement	0	0	0	0
Extortion/Blackmail	0	0	0	0
Bribery	0	0	0	0
Stolen Property Offenses	1	1	2	0
Drug/Narcotic Violations	71	70	68	1
Drug Equipment Violations	81	80	19	0
Gambling Offenses	0	0	0	0
Pornography/Obscene Material	2	1	0	0
Prostitution Offenses	0	0	0	0
Weapons Law Violations	5	5	2	0
Animal Cruelty	0	0	0	0
Total Group "A"	331	237	139	1

	Arrests		
Group "B" Arrests	Adult	Juvenile	
Bad Checks	0	0	
Curfew/Loitering/Vagrancy Violations	0	0	
Disorderly Conduct	11	0	
DUI	46	1	
Drunkenness	0	0	
Family Offenses, Nonviolent	0	0	
Liquor Law Violations	4	1	
Peeping Tom	0	0	
Trespass of Real Property	3	0	
All Other Offenses	179	0	
Total Group "B"	243	2	

## **Idaho County Total**

Offense Overview

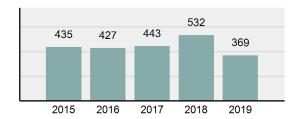
Population: 16,612 County: Idaho

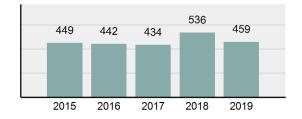
•	Offense Total	369
•	% change from 2018	-30.64%
•	# of cleared offenses	264
•	Percent Cleared	71.54%
•	Group "A" Crime Rate per 100,000 population	2,221.29
•	Summary based reporting crime rate per 100,000 populated is calculated for other state crime comparisons only.	632.07

Arrest	Overview

•	Arrest Total	459
•	% change from 2018	-14.37%
•	Adult Arrest total	454
•	Juvenile Arrest total	5
•	Arrest Rate per 100,000 population	2,763.06

### Total Offenses - 5 year trend





	Offer	nses	Arre	ests
Group "A" Offenses	# Reported	# Cleared	Adult	Juvenile
Murder	0	0	0	0
Negligent Manslaughter	0	0	0	0
Rape	4	2	1	1
Sodomy	0	0	0	0
Sexual Assault w/Obj	0	0	0	0
Fondling	1	1	0	1
Aggravated Assault	28	20	15	0
Simple Assault	28	24	15	0
Intimidation	12	6	3	0
Kidnapping	0	0	0	0
Incest	0	0	0	0
Statutory Rape	3	3	1	0
Human Trafficking, Commercial Sex Acts	0	0	0	0
Human Trafficking, Involuntary Servitude	0	0	0	0
Robbery	1	1	2	0
Burglary/Breaking and Entering	22	1	1	0
Larceny/Theft Offenses	40	10	7	0
Motor Vehicle Theft	10	6	1	0
Arson	0	0	0	0
Destruction Of Property	35	18	8	0
Counterfeiting/Forgery	3	1	0	0
Fraud Offenses	8	3	1	0
Embezzlement	0	0	0	0
Extortion/Blackmail	0	0	0	0
Bribery	0	0	0	0
Stolen Property Offenses	1	1	2	0
Drug/Narcotic Violations	78	74	71	1
Drug Equipment Violations	88	87	24	0
Gambling Offenses	0	0	0	0
Pornography/Obscene Material	2	1	0	0
Prostitution Offenses	0	0	0	0
Weapons Law Violations	5	5	2	0
Animal Cruelty	0	0	0	0
Total Group "A"	369	264	154	3

	Arrests		
Group "B" Arrests	Adult	Juvenile	
Bad Checks	0	0	
Curfew/Loitering/Vagrancy Violations	0	0	
Disorderly Conduct	12	0	
DUI	57	1	
Drunkenness	0	0	
Family Offenses, Nonviolent	0	0	
Liquor Law Violations	4	1	
Peeping Tom	0	0	
Trespass of Real Property	3	0	
All Other Offenses	224	0	
Total Group "B"	300	2	