**CHUBBUCK** Police Department

#### **Offense Overview**

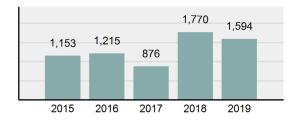
•	Offense Total	1,594
•	% change from 2018	<b>-9.94%</b>
•	# of cleared offenses	683
•	Percent Cleared	42.85%
•	Group "A" Crime Rate per 100,000 population	10,290.51
•	Summary based reporting crime rate per 100,000 populated is calculated for other state crime comparisons only.	3,847.64

#### **Arrest Overview**

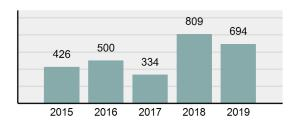
•	Arrest Total	694
•	% change from 2018	-14.22%
•	Adult Arrest total	625
•	Juvenile Arrest total	69
•	Arrest Rate per 100.000	4,480.31

Arrest Rate per 100,000 ٠ population

### Total Offenses - 5 year trend



Total Arrests - 5 year trend



	(	County:	Bannock		
	Offenses		Arrests		
Group "A" Offenses	# Reported	# Cleared	Adult	Juvenile	
Murder	0	0	0	0	
Negligent Manslaughter	0	0	0	0	
Rape	4	0	0	0	
Sodomy	0	0	0	0	
Sexual Assault w/Obj	0	0	0	0	
Fondling	13	5	1	1	
Aggravated Assault	28	20	7	0	
Simple Assault	256	161	36	3	
Intimidation	52	10	2	0	
Kidnapping	4	3	0	0	
Incest	0	0	0	0	
Statutory Rape	0	0	0	0	
Human Trafficking, Commercial Sex Acts	0	0	0	0	
Human Trafficking, Involuntary Servitude	0	0	0	0	
Robbery	6	2	4	0	
Burglary/Breaking and Entering	43	4	3	0	
Larceny/Theft Offenses	499	154	131	29	
Motor Vehicle Theft	15	3	1	0	
Arson	1	0	0	0	
Destruction Of Property	86	14	5	0	
Counterfeiting/Forgery	31	5	2	0	
Fraud Offenses	163	25	8	0	
Embezzlement	12	7	1	1	
Extortion/Blackmail	0	0	0	0	
Bribery	0	0	0	0	
Stolen Property Offenses	5	2	3	0	
Drug/Narcotic Violations	173	135	94	10	
Drug Equipment Violations	150	127	25	3	
Gambling Offenses	0	0	0	0	
Pornography/Obscene Material	10	2	2	0	
Prostitution Offenses	0	0	0	0	
Weapons Law Violations	43	4	1	0	
Animal Cruelty	0	0	0	0	
Total Group "A"	1,594	683	326	47	

Population:

15,490

	Arrests		
Group "B" Arrests	Adult	Juvenile	
Bad Checks	0	0	
Curfew/Loitering/Vagrancy Violations	0	3	
Disorderly Conduct	11	1	
DUI	48	0	
Drunkenness	23	0	
Family Offenses, Nonviolent	6	0	
Liquor Law Violations	7	4	
Peeping Tom	0	0	
Trespass of Real Property	6	0	
All Other Offenses	198	14	
Total Group "B"	299	22	

**POCATELLO Police Department** 

#### **Offense Overview**

Offense Overview				
•	Offense Total	4,047		
•	% change from 2018	-10.76%		
•	# of cleared offenses	1,911		
•	Percent Cleared	47.22%		
•	Group "A" Crime Rate per 100,000 population	7,161.06		
•	Summary based reporting crime rate per 100,000 populated is calculated for other state crime comparisons only.	2,786.92		
Arrest Overview				
•	Arrest Total	2,928		
•	% change from 2018	0.14%		

Adult Arrest total •

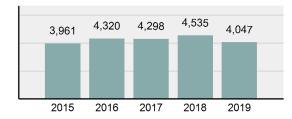
2,282

5,181.02

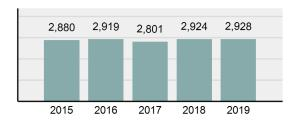
646

- Juvenile Arrest total •
- Arrest Rate per 100,000 • population

#### Total Offenses - 5 year trend



Total Arrests - 5 year trend



	(	County:		Bannock	
	Offenses		Arrests		
Group "A" Offenses	# Reported	# Cleared	Adult	Juvenile	
Murder	1	1	1	1	
Negligent Manslaughter	0	0	0	0	
Rape	20	10	5	0	
Sodomy	10	3	2	1	
Sexual Assault w/Obj	0	0	0	0	
Fondling	18	7	2	0	
Aggravated Assault	194	142	80	13	
Simple Assault	686	438	256	54	
Intimidation	46	37	24	3	
Kidnapping	7	7	6	0	
Incest	4	2	0	1	
Statutory Rape	1	0	0	0	
Human Trafficking, Commercial Sex Acts	0	0	0	0	
Human Trafficking, Involuntary Servitude	0	0	0	0	
Robbery	9	5	5	0	
Burglary/Breaking and Entering	229	76	60	10	
Larceny/Theft Offenses	1,025	276	208	52	
Motor Vehicle Theft	90	18	15	1	
Arson	7	5	2	3	
Destruction Of Property	312	100	45	42	
Counterfeiting/Forgery	70	14	13	0	
Fraud Offenses	313	41	21	2	
Embezzlement	11	8	4	1	
Extortion/Blackmail	1	0	0	0	
Bribery	0	0	0	0	
Stolen Property Offenses	11	8	5	1	
Drug/Narcotic Violations	540	385	288	40	
Drug Equipment Violations	376	296	37	12	
Gambling Offenses	0	0	0	0	
Pornography/Obscene Material	15	4	3	0	
Prostitution Offenses	0	0	0	0	
Weapons Law Violations	51	28	10	18	
Animal Cruelty	0	0	0	0	
Total Group "A"	4,047	1,911	1,092	255	

Population:

56,514

	Arrests		
Group "B" Arrests	Adult	Juvenile	
Bad Checks	2	0	
Curfew/Loitering/Vagrancy Violations	0	11	
Disorderly Conduct	100	77	
DUI	203	3	
Drunkenness	123	1	
Family Offenses, Nonviolent	17	0	
Liquor Law Violations	37	35	
Peeping Tom	0	0	
Trespass of Real Property	67	8	
All Other Offenses	641	256	
Total Group "B"	1,190	391	

92

36

2,047.42

### **BANNOCK County Sheriff's Office**

#### **Offense Overview**

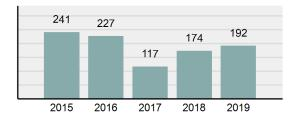
•	Offense Total	192
•	% change from 2018	10.34%
•	# of cleared offenses	123
•	Percent Cleared	64.06%
•	Group "A" Crime Rate per 100,000 population	1,194.85
•	Summary based reporting crime rate per 100,000 populated is calculated for other state crime comparisons only.	317.38
	Ourom diana	

#### **Arrest Overview**

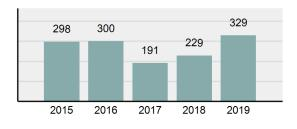
•	Arrest Total	329
•	% change from 2018	43.67%
•	Adult Arrest total	293

- Juvenile Arrest total •
- Arrest Rate per 100,000 • population

#### Total Offenses - 5 year trend



#### Total Arrests - 5 year trend



		County:		Bannock	
			A		
0	Offenses		Arre		
Group "A" Offenses	# Reported	# Cleared	Adult	Juvenile	
Murder	0	0	0	0	
Negligent Manslaughter	0	0	0	0	
Rape	1	1	1	0	
Sodomy	0	0	0	0	
Sexual Assault w/Obj	1	1	1	0	
Fondling	0	0	0	0	
Aggravated Assault	4	3	2	1	
Simple Assault	41	33	15	8	
Intimidation	4	4	1	C	
Kidnapping	0	0	0	0	
Incest	0	0	0	0	
Statutory Rape	0	0	0	C	
Human Trafficking, Commercial Sex Acts	0	0	0	C	
Human Trafficking, Involuntary Servitude	0	0	0	C	
Robbery	0	0	0	C	
Burglary/Breaking and Entering	10	1	1	C	
Larceny/Theft Offenses	28	8	4	3	
Motor Vehicle Theft	8	4	1	1	
Arson	0	0	0	C	
Destruction Of Property	19	7	4	3	
Counterfeiting/Forgery	0	0	0	C	
Fraud Offenses	1	1	1	C	
Embezzlement	1	0	0	C	
Extortion/Blackmail	0	0	0	C	
Bribery	0	0	0	C	
Stolen Property Offenses	0	0	1	C	
Drug/Narcotic Violations	39	32	18	1	
Drug Equipment Violations	35	28	8	2	
Gambling Offenses	0	0	0	C	
Pornography/Obscene Material	0	0	0	C	
Prostitution Offenses	0	0	0	C	
Weapons Law Violations	0	0	0	C	
Animal Cruelty	0	0	0	C	
Total Group "A"	192	123	58	19	

Population:

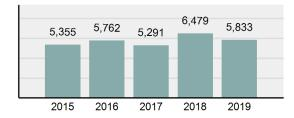
16,069

	Arrests		
Group "B" Arrests	Adult	Juvenile	
Bad Checks	1	0	
Curfew/Loitering/Vagrancy Violations	0	0	
Disorderly Conduct	5	1	
DUI	39	1	
Drunkenness	9	0	
Family Offenses, Nonviolent	1	0	
Liquor Law Violations	8	2	
Peeping Tom	0	0	
Trespass of Real Property	1	0	
All Other Offenses	171	13	
Total Group "B"	235	17	

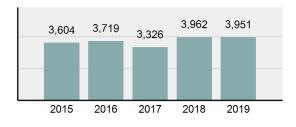
#### nnock County Total Ba

Bannock County	Total		Population:		88,073	
			County:		Bannock	
Offense Overview			Offe	nses	Arre	ests
Offense Total	5.833	Group "A" Offenses	# Reported	# Cleared	Adult	Juvenile
	,	Murder	1	1	1	1
% change from 201		Negligent Manslaughter	0	0	0	0
# of cleared offense	es 2,717	Rape	25	11	6	0
Percent Cleared	46.58%	Sodomy	10	3	2	1
Group "A" Crime Ra	ate per 6,622.92	Sexual Assault w/Obj	1	1	1	0
100,000 population		Fondling	31	12	3	1
<ul> <li>Summary based replaced</li> </ul>	porting 2,522.91	Aggravated Assault	226	165	89	14
crime rate per 100,0	000	Simple Assault	983	632	307	65
populated is calcula other state crime	ated for	Intimidation	102	51	27	3
comparisons only.		Kidnapping	11	10	6	0
		Incest	4	2	0	1
Arrest Overview		Statutory Rape	1	0	0	0
Arrest Total	3,951	Human Trafficking, Commercial Sex Acts	0	0	0	0
• % change from 201	<b>-0.28%</b>	Human Trafficking, Involuntary Servitude	0	0	0	0
<ul> <li>Adult Arrest total</li> </ul>	3,200	Robbery	15	7	9	0
<ul> <li>Juvenile Arrest tota</li> </ul>	l 751	Burglary/Breaking and Entering	282	81	64	10
Arrest Rate per 100	0,000 4,486.05	Larceny/Theft Offenses	1,552	438	343	84
population		Motor Vehicle Theft	113	25	17	2
		Arson	8	5	2	3
		Destruction Of Property	417	121	54	45
		Counterfeiting/Forgery	101	19	15	0
		Fraud Offenses	477	67	30	2
		Embezzlement	24	15	5	2
		Extortion/Blackmail	1	0	0	0
		Bribery	0	0	0	0

#### Total Offenses - 5 year trend



#### Total Arrests - 5 year trend



Robbery	1	5	7		9	0	
Burglary/Breaking and Entering	28	32	81		64	10	
Larceny/Theft Offenses	1,55	52	438		343	84	
Motor Vehicle Theft	11	3	25		17	2	
Arson		8	5		2	3	
Destruction Of Property	41	7	121		54	45	
Counterfeiting/Forgery	10	)1	19		15	0	
Fraud Offenses	47	77	67		30	2	
Embezzlement	2	24	15		5	2	
Extortion/Blackmail		1	0		0	0	
Bribery		0	0		0	0	
Stolen Property Offenses	1	6	10		9	1	
Drug/Narcotic Violations	75	52	552		400	51	
Drug Equipment Violations	56	51	451		70	17	
Gambling Offenses		0	0		0	0	
Pornography/Obscene Material	2	25	6		5	0	
Prostitution Offenses		0	0		0	0	
Weapons Law Violations	g	94	32		11	18	
Animal Cruelty		0	0		0	0	
Total Group "A"	5,83	33	2,717	1	,476	321	
	Г	Arrests					
Group "B" Arrests			Adult		Juvenile		
Bad Checks			3				
Curfew/Loitering/Vagrancy Violations			0 14				
Disorderly Conduct					79		
DUI		290			4		
Drunkenness			155				
Family Offenses, Nonviolent			24				
Liquor Law Violations		52			41		
Peeping Tom		0			0		
Trespass of Real Property			74			8	
All Other Offenses		1,010			283		
		_					

1,724

Total Group "B"