Agency 2019 Crime Report

SALMON Police Department

Offense Overview

•	Offense Total	75
•	% change from 2018	-29.25%
•	# of cleared offenses	36
•	Percent Cleared	48%
•	Group "A" Crime Rate per 100,000 population	2,387.77
•	Summary based reporting crime rate per 100,000 populated is calculated for other state crime comparisons only.	1,114.29
roct	Overview	

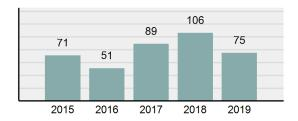
Arrest Overview

•	Arrest Total	47
•	% change from 2018	-28.79%
•	Adult Arrest total	40

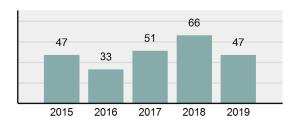
7

- Juvenile Arrest total •
- Arrest Rate per 100,000 1,496.34 population

Total Offenses - 5 year trend



Total Arrests - 5 year trend



	(County:	Lemhi	
	Offenses		Arrests	
Group "A" Offenses	# Reported	# Cleared	Adult	Juvenile
Murder	0	0	0	0
Negligent Manslaughter	0	0	0	0
Rape	0	0	0	0
Sodomy	0	0	0	0
Sexual Assault w/Obj	0	0	0	0
Fondling	1	1	1	0
Aggravated Assault	18	13	12	0
Simple Assault	2	2	2	0
Intimidation	5	2	1	1
Kidnapping	0	0	0	0
Incest	0	0	0	0
Statutory Rape	0	0	0	0
Human Trafficking, Commercial Sex Acts	0	0	0	0
Human Trafficking, Involuntary Servitude	0	0	0	0
Robbery	0	0	0	0
Burglary/Breaking and Entering	3	0	0	0
Larceny/Theft Offenses	14	2	2	0
Motor Vehicle Theft	0	0	0	0
Arson	0	0	0	0
Destruction Of Property	6	1	0	3
Counterfeiting/Forgery	0	0	0	0
Fraud Offenses	8	0	0	0
Embezzlement	0	0	0	0
Extortion/Blackmail	0	0	0	0
Bribery	0	0	0	0
Stolen Property Offenses	0	0	0	0
Drug/Narcotic Violations	15	12	11	3
Drug Equipment Violations	3	3	5	0
Gambling Offenses	0	0	0	0
Pornography/Obscene Material	0	0	0	0
Prostitution Offenses	0	0	0	0
Weapons Law Violations	0	0	0	0
Animal Cruelty	0	0	0	0
Total Group "A"	75	36	34	7

Population:

3,141

	Arrests		
Group "B" Arrests	Adult	Juvenile	
Bad Checks	0	0	
Curfew/Loitering/Vagrancy Violations	0	0	
Disorderly Conduct	0	0	
DUI	5	0	
Drunkenness	0	0	
Family Offenses, Nonviolent	0	0	
Liquor Law Violations	0	0	
Peeping Tom	0	0	
Trespass of Real Property	0	0	
All Other Offenses	1	0	
Total Group "B"	6	0	

Г

Agency 2019 Crime Report

0

638.25

LEMHI County Sheriff's Office

Offense Overview

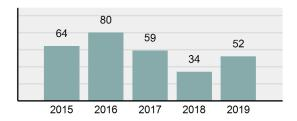
•	Offense Total	52
•	% change from 2018	52.94%
•	# of cleared offenses	24
•	Percent Cleared	46.15%
•	Group "A" Crime Rate per 100,000 population	1,070.62
•	Summary based reporting crime rate per 100,000 populated is calculated for other state crime comparisons only.	329.42
	Quantian	

Arrest Overview

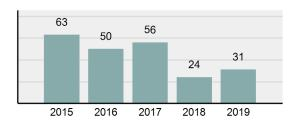
•	Arrest Total	31
•	% change from 2018	29.17%
•	Adult Arrest total	31

- Juvenile Arrest total •
- Arrest Rate per 100,000 • population

Total Offenses - 5 year trend



Total Arrests - 5 year trend



		County:		Lemhi
	Offe	-	Arre	
Group "A" Offenses	# Reported	# Cleared	Adult Juvenil	
Murder	0	0	0	0000011110
Negligent Manslaughter	0	0	0	0
Rape	0	0	0	0
Sodomy	0	0	0	0
Sexual Assault w/Obj	0	0	0	C
Fondling	0	0	0	C
Aggravated Assault	6	5	5	C
Simple Assault	0	0	0	C
Intimidation	0	0	0	C
Kidnapping	0	0	0	C
Incest	0	0	0	C
Statutory Rape	0	0	0	C
Human Trafficking, Commercial Sex Acts	0	0	0	C
Human Trafficking, Involuntary Servitude	0	0	0	(
Robbery	0	0	0	(
Burglary/Breaking and Entering	4	2	3	C
Larceny/Theft Offenses	4	0	0	C
Motor Vehicle Theft	2	0	0	C
Arson	0	0	0	(
Destruction Of Property	3	1	1	(
Counterfeiting/Forgery	1	0	0	(
Fraud Offenses	5	0	0	C
Embezzlement	0	0	0	C
Extortion/Blackmail	0	0	0	C
Bribery	0	0	0	C
Stolen Property Offenses	1	0	0	(
Drug/Narcotic Violations	11	7	5	C
Drug Equipment Violations	14	8	2	C
Gambling Offenses	0	0	0	(
Pornography/Obscene Material	0	0	0	(
Prostitution Offenses	0	0	0	C
Weapons Law Violations	1	1	1	C
Animal Cruelty	0	0	0	(
Total Group "A"	52	24	17	C

Population:

4,857

	Arrests		
Group "B" Arrests	Adult	Juvenile	
Bad Checks	0	0	
Curfew/Loitering/Vagrancy Violations	0	0	
Disorderly Conduct	0	0	
DUI	14	0	
Drunkenness	0	0	
Family Offenses, Nonviolent	0	0	
Liquor Law Violations	0	0	
Peeping Tom	0	0	
Trespass of Real Property	0	0	
All Other Offenses	0	0	
Total Group "B"	14	0	

ſ

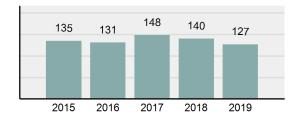
•

Agency 2019 Crime Report

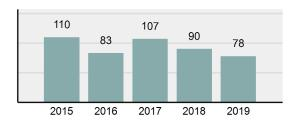
Lemhi County Total

			(County:		Lemhi
Offense Overview			Offe	nses	Arre	ests
Offense Total	127	Group "A" Offenses	# Reported	# Cleared	Adult	Juvenile
	-9.29%	Murder	0	0	0	0
% change from 2018	-9.29%	Negligent Manslaughter	0	0	0	0
# of cleared offenses	60	Rape	0	0	0	0
Percent Cleared	47.24%	Sodomy	0	0	0	0
Group "A" Crime Rate per	1,587.90	Sexual Assault w/Obj	0	0	0	0
100,000 population		Fondling	1	1	1	0
 Summary based reporting 	637.66	Aggravated Assault	24	18	17	0
crime rate per 100,000		Simple Assault	2	2	2	0
populated is calculated for other state crime		Intimidation	5	2	1	1
comparisons only.		Kidnapping	0	0	0	0
		Incest	0	0	0	0
Arrest Overview		Statutory Rape	0	0	0	0
	78	Human Trafficking, Commercial Sex Acts	0	0	0	0
Arrest Total	_	Human Trafficking, Involuntary	0	0	0	0
% change from 2018	-13.33%	Servitude	0	0	0	0
Adult Arrest total	71	Robbery	0	0	0	0
Juvenile Arrest total	7	Burglary/Breaking and Entering	7	2	3	0
Arrest Rate per 100,000	975.24	Larceny/Theft Offenses	18	2	2	0
population		Motor Vehicle Theft	2	0	0	0
		Arson	0	0	0	0
		Destruction Of Property	9	2	1	3
		Counterfeiting/Forgery	1	0	0	0
		Fraud Offenses	13	0	0	0
						•

Total Offenses - 5 year trend



Total Arrests - 5 year trend



	-	-		-
Fondling	1	1	1	0
Aggravated Assault	24	18	17	0
Simple Assault	2	2	2	0
Intimidation	5	2	1	1
Kidnapping	0	0	0	0
Incest	0	0	0	0
Statutory Rape	0	0	0	0
Human Trafficking, Commercial Sex Acts	0	0	0	0
Human Trafficking, Involuntary Servitude	0	0	0	0
Robbery	0	0	0	0
Burglary/Breaking and Entering	7	2	3	0
Larceny/Theft Offenses	18	2	2	0
Motor Vehicle Theft	2	0	0	0
Arson	0	0	0	0
Destruction Of Property	9	2	1	3
Counterfeiting/Forgery	1	0	0	0
Fraud Offenses	13	0	0	0
Embezzlement	0	0	0	0
Extortion/Blackmail	0	0	0	0
Bribery	0	0	0	0
Stolen Property Offenses	1	0	0	0
Drug/Narcotic Violations	26	19	16	3
Drug Equipment Violations	17	11	7	0
Gambling Offenses	0	0	0	0
Pornography/Obscene Material	0	0	0	0
Prostitution Offenses	0	0	0	0
Weapons Law Violations	1	1	1	0
Animal Cruelty	0	0	0	0
Total Group "A"	127	60	51	7
			Arrooto	
		Arrests		

Population:

7,998

Group "B" Arrests	Adult	Juvenile
Bad Checks	0	0
Curfew/Loitering/Vagrancy Violations	0	0
Disorderly Conduct	0	0
DUI	19	0
Drunkenness	0	0
Family Offenses, Nonviolent	0	0
Liquor Law Violations	0	0
Peeping Tom	0	0
Trespass of Real Property	0	0
All Other Offenses	1	0
Total Group "B"	20	0