HEYBURN Police Department

Offense Overview

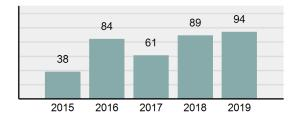
•	Offense Total	94
•	% change from 2018	5.62%
•	# of cleared offenses	63
•	Percent Cleared	67.02%
•	Group "A" Crime Rate per 100,000 population	2,716.76
•	Summary based reporting crime rate per 100,000 populated is calculated for other state crime comparisons only.	953.76
root	Overview	

Arrest Overview

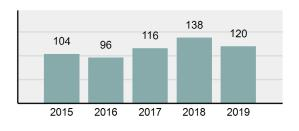
•	Arrest Total	120
•	% change from 2018	-13.04%
•	Adult Arrest total	102
•	Juvenile Arrest total	18
•	Arrest Rate per 100.000	3,468.21

Arrest Rate per 100,000 • population

Total Offenses - 5 year trend



Total Arrests - 5 year trend



	County:		Minidoka	
	Offenses		Arrests	
Group "A" Offenses	# Reported	# Cleared	Adult	Juvenile
Murder	0	0	0	0
Negligent Manslaughter	0	0	0	0
Rape	1	0	0	0
Sodomy	0	0	0	0
Sexual Assault w/Obj	0	0	0	0
Fondling	1	1	1	0
Aggravated Assault	1	1	1	0
Simple Assault	8	7	6	2
Intimidation	0	0	0	0
Kidnapping	0	0	0	0
Incest	0	0	0	0
Statutory Rape	0	0	0	0
Human Trafficking, Commercial Sex Acts	0	0	0	0
Human Trafficking, Involuntary Servitude	0	0	0	0
Robbery	0	0	0	0
Burglary/Breaking and Entering	5	1	0	0
Larceny/Theft Offenses	24	3	4	0
Motor Vehicle Theft	2	1	1	0
Arson	0	0	0	0
Destruction Of Property	0	0	0	0
Counterfeiting/Forgery	0	0	0	0
Fraud Offenses	1	0	0	0
Embezzlement	2	0	0	0
Extortion/Blackmail	0	0	0	0
Bribery	0	0	0	0
Stolen Property Offenses	0	0	0	0
Drug/Narcotic Violations	30	30	25	2
Drug Equipment Violations	18	18	3	1
Gambling Offenses	0	0	0	0
Pornography/Obscene Material	0	0	0	0
Prostitution Offenses	0	0	0	0
Weapons Law Violations	1	1	0	0
Animal Cruelty	0	0	0	0
Total Group "A"	94	63	41	5

Population:

3,460

Arrests		
Group "B" Arrests	Adult	Juvenile
Bad Checks	0	0
Curfew/Loitering/Vagrancy Violations	0	0
Disorderly Conduct	0	1
DUI	17	1
Drunkenness	0	0
Family Offenses, Nonviolent	3	0
Liquor Law Violations	2	0
Peeping Tom	0	0
Trespass of Real Property	0	0
All Other Offenses	39	11
Total Group "B"	61	13

Г

RUPERT Police Department

Offense	Overview
01101100	010111011

•	Offense Total	204
•	% change from 2018	-24.16%
•	# of cleared offenses	47
•	Percent Cleared	23.04%
•	Group "A" Crime Rate per 100,000 population	3,522.71
•	Summary based reporting crime rate per 100,000 populated is calculated for other state crime comparisons only.	1,381.45
rest	Overview	

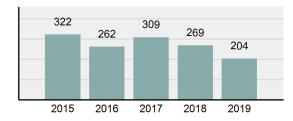
Arrest Overview

•	Arrest Total	100
•	% change from 2018	-3.85%
•	Adult Arrest total	90
•	Juvenile Arrest total	10

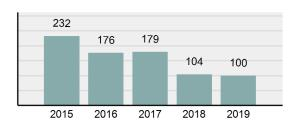
1,726.82

Arrest Rate per 100,000 • population

Total Offenses - 5 year trend



Total Arrests - 5 year trend



		County:		Minidoka
	Offe		Arrests	
Group "A" Offenses	# Reported # Cleared		Adult	Juvenile
Murder	0	0	0	0
Negligent Manslaughter	0	0	0	0
Rape	0	0	0	0
Sodomy	0	0	0	0
Sexual Assault w/Obj	0	0	0	0
Fondling	6	0	0	0
Aggravated Assault	4	3	3	1
Simple Assault	27	10	4	1
Intimidation	3	1	1	0
Kidnapping	0	0	0	0
Incest	2	2	2	0
Statutory Rape	0	0	0	0
Human Trafficking, Commercial Sex Acts	0	0	0	0
Human Trafficking, Involuntary Servitude	0	0	0	0
Robbery	0	0	0	0
Burglary/Breaking and Entering	19	1	1	0
Larceny/Theft Offenses	56	5	2	1
Motor Vehicle Theft	1	0	0	0
Arson	0	0	0	0
Destruction Of Property	32	1	0	0
Counterfeiting/Forgery	2	0	0	0
Fraud Offenses	17	3	0	0
Embezzlement	0	0	0	0
Extortion/Blackmail	0	0	0	0
Bribery	0	0	0	0
Stolen Property Offenses	0	0	0	0
Drug/Narcotic Violations	16	12	7	2
Drug Equipment Violations	12	9	0	0
Gambling Offenses	0	0	0	0
Pornography/Obscene Material	5	0	0	0
Prostitution Offenses	0	0	0	0
Weapons Law Violations	2	0	0	0
Animal Cruelty	0	0	0	0
Total Group "A"	204	47	20	5

Population:

5,791

	Arrests		
Group "B" Arrests	Adult	Juvenile	
Bad Checks	0	0	
Curfew/Loitering/Vagrancy Violations	0	0	
Disorderly Conduct	0	0	
DUI	24	0	
Drunkenness	0	1	
Family Offenses, Nonviolent	0	0	
Liquor Law Violations	2	0	
Peeping Tom	0	0	
Trespass of Real Property	1	0	
All Other Offenses	43	4	
Total Group "B"	70	5	

Г

MINIDOKA County Sheriff's Office

Offense Overview

•	Offense Total	291
•	% change from 2018	-31.04%
•	# of cleared offenses	123
•	Percent Cleared	42.27%
•	Group "A" Crime Rate per 100,000 population	2,474.07
•	Summary based reporting crime rate per 100,000 populated is calculated for other state crime comparisons only.	807.69
	0	

Arrest Overview

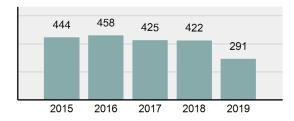
•	Arrest Total	212
•	% change from 2018	-24.29%
•	Adult Arrest total	174

38

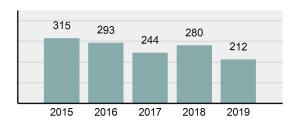
1,802.41

- Juvenile Arrest total
- Arrest Rate per 100,000
 population

Total Offenses - 5 year trend



Total Arrests - 5 year trend



	County:		Minidoka	
	Offenses		Arrests	
Group "A" Offenses	# Reported	# Cleared	Adult	Juvenile
Murder	0	0	0	(
Negligent Manslaughter	0	0	0	(
Rape	1	1	0	(
Sodomy	0	0	0	(
Sexual Assault w/Obj	0	0	0	(
Fondling	11	8	0	(
Aggravated Assault	11	9	6	(
Simple Assault	43	26	5	:
Intimidation	1	0	0	(
Kidnapping	6	0	0	(
Incest	3	0	0	
Statutory Rape	0	0	0	
Human Trafficking, Commercial Sex Acts	0	0	0	
Human Trafficking, Involuntary Servitude	0	0	0	
Robbery	0	0	0	
Burglary/Breaking and Entering	21	1	0	
Larceny/Theft Offenses	54	9	0	
Motor Vehicle Theft	8	2	1	
Arson	0	0	0	
Destruction Of Property	43	6	5	
Counterfeiting/Forgery	2	0	0	
Fraud Offenses	11	1	0	
Embezzlement	0	0	0	
Extortion/Blackmail	0	0	0	
Bribery	0	0	0	
Stolen Property Offenses	3	1	0	
Drug/Narcotic Violations	35	28	23	
Drug Equipment Violations	32	27	8	
Gambling Offenses	0	0	0	
Pornography/Obscene Material	2	1	0	
Prostitution Offenses	0	0	0	
Weapons Law Violations	3	3	1	
Animal Cruelty	1	0	0	

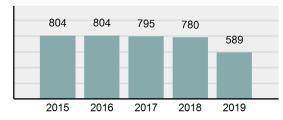
Population:

11,762

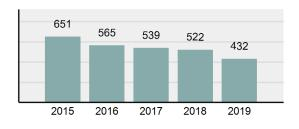
	Arrests		
Group "B" Arrests	Adult	Juvenile	
Bad Checks	0	0	
Curfew/Loitering/Vagrancy Violations	0	0	
Disorderly Conduct	0	0	
DUI	53	1	
Drunkenness	2	1	
Family Offenses, Nonviolent	0	0	
Liquor Law Violations	4	1	
Peeping Tom	0	0	
Trespass of Real Property	1	1	
All Other Offenses	65	18	
Total Group "B"	125	22	

Minidoka County Total

Minidoka County Total			Population: County:		21,013 Minidoka		
Offens	e Overview			Offenses		Arrests	
	Offense Total	589	Group "A" Offenses	# Reported	# Cleared	Adult	Juvenile
-			Murder	0	0	0	0
•	% change from 2018	-24.49%	Negligent Manslaughter	0	0	0	0
•	# of cleared offenses	233	Rape	2	1	0	0
•	Percent Cleared	39.56%	Sodomy	0	0	0	0
•	Group "A" Crime Rate per	2,803.03	Sexual Assault w/Obj	0	0	0	0
	100,000 population	,	Fondling	18	9	1	0
•	Summary based reporting	989.86	Aggravated Assault	16	13	10	1
	crime rate per 100,000		Simple Assault	78	43	15	5
	populated is calculated for other state crime comparisons only.		Intimidation	4	1	1	0
			Kidnapping	6	0	0	0
eenip di			Incest	5	2	2	0
Arrest Overview		Statutory Rape	0	0	0	0	
•	Arrest Total	432	Human Trafficking, Commercial Sex Acts	0	0	0	0
-		_	Human Trafficking, Involuntary	0	0	0	0
•	% change from 2018	-17.24%	Servitude				-
•	Adult Arrest total	366	Robbery	0	0	0	0
•	Juvenile Arrest total	66	Burglary/Breaking and Entering	45	3	1	0
•	Arrest Rate per 100,000	2,055.87	Larceny/Theft Offenses	134	17	6	5
	population		Motor Vehicle Theft	11	3	2	0
			Arson	0	0	0	0
			Destruction Of Property	75	7	5	1
			Counterfeiting/Forgery	4	0	0	0
			Fraud Offenses	29	4	0	0
			Embezzlement	2	0	0	0
			Extortion/Blackmail	0	0	0	0
			Bribery	0	0	0	0
			Stolen Property Offenses	3	1	0	0
	<u>Total Offenses - 5 ye</u>	ar trend	Drug/Narcotic Violations	81	70	55	10
	<u> </u>		Drug Equipment Violations	62	54	11	1
			Gambling Offenses	0	0	0	0



Total Arrests - 5 year trend



	Arrests		
Group "B" Arrests	Adult	Juvenile	
Bad Checks	0	0	
Curfew/Loitering/Vagrancy Violations	0	0	
Disorderly Conduct	0	1	
DUI	94	2	
Drunkenness	2	2	
Family Offenses, Nonviolent	3	0	
Liquor Law Violations	8	1	
Peeping Tom	0	0	
Trespass of Real Property	2	1	
All Other Offenses	147	33	
Total Group "B"	256	40	

Pornography/Obscene Material

Prostitution Offenses

Animal Cruelty

Total Group "A"

Weapons Law Violations