Agency 2019 Crime Report

LEWISTON Police Department

Offense Ov

% •

•

•

•

e Overview		
Offense Total	2,021	Gro
% change from 2018	-9.82%	Ne
# of cleared offenses	810	Ra
Percent Cleared	40.08%	So
Group "A" Crime Rate per	6,137.07	Se

3,039.69

3,619.69

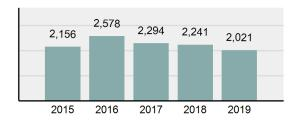
- Group "A" Crime Rate per 100,000 population
- Summary based reporting • crime rate per 100,000 populated is calculated for other state crime comparisons only.

Arrest Overview

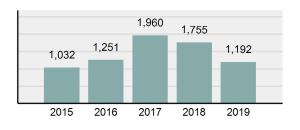
•	Arrest Total	1,192
•	% change from 2018	-32.08%
•	Adult Arrest total	1,073
•	Juvenile Arrest total	119

- Juvenile Arrest total •
- Arrest Rate per 100,000 population

Total Offenses - 5 year trend



Total Arrests - 5 year trend



	County:		Nez Perce	
	Offenses		Arrests	
Group "A" Offenses	# Reported	# Cleared	Adult	Juvenile
Murder	0	0	0	0
Negligent Manslaughter	0	0	0	0
Rape	13	8	4	1
Sodomy	2	0	0	0
Sexual Assault w/Obj	0	0	0	0
Fondling	26	14	10	4
Aggravated Assault	25	18	21	9
Simple Assault	243	199	148	30
Intimidation	17	17	9	0
Kidnapping	3	3	3	0
Incest	0	0	1	0
Statutory Rape	4	0	0	0
Human Trafficking, Commercial Sex Acts	0	0	0	0
Human Trafficking, Involuntary Servitude	0	0	0	0
Robbery	2	1	0	2
Burglary/Breaking and Entering	145	35	51	2
Larceny/Theft Offenses	759	128	125	10
Motor Vehicle Theft	55	6	0	0
Arson	2	1	0	1
Destruction Of Property	280	53	19	20
Counterfeiting/Forgery	22	2	1	0
Fraud Offenses	81	5	7	0
Embezzlement	4	0	0	0
Extortion/Blackmail	0	0	0	0
Bribery	0	0	0	0
Stolen Property Offenses	9	5	1	0
Drug/Narcotic Violations	171	166	136	20
Drug Equipment Violations	141	139	60	3
Gambling Offenses	0	0	0	0
Pornography/Obscene Material	2	1	0	0
Prostitution Offenses	0	0	0	0
Weapons Law Violations	15	9	6	1
Animal Cruelty	0	0	0	0
Total Group "A"	2,021	810	602	103

Population:

32,931

	Arrests			
Group "B" Arrests	Adult	Juvenile		
Bad Checks	1	0		
Curfew/Loitering/Vagrancy Violations	0	0		
Disorderly Conduct	40	0		
DUI	116	2		
Drunkenness	0	0		
Family Offenses, Nonviolent	22	1		
Liquor Law Violations	15	2		
Peeping Tom	0	0		
Trespass of Real Property	18	0		
All Other Offenses	259	11		
Total Group "B"	471	16		

Г

Agency 2019 Crime Report

NEZ PERCE County Sheriff's Office

Offense Overview

• •

ise Overview	
Offense Total	386
% change from 2018	-6.99%
# of cleared offenses	278
Percent Cleared	72.02%
Group "A" Crime Rate per 100,000 population	4,951.26
Summary based reporting crime rate per 100,000 populated is calculated for other state crime comparisons only.	1,154.44
st Overview	

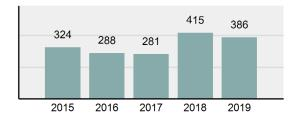
Arrest

•	Arrest Total	696
•	% change from 2018	-8.06%
•	Adult Arrest total	682
•	Juvenile Arrest total	14

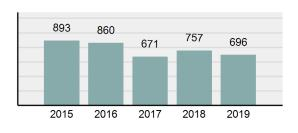
8,927.66

Arrest Rate per 100,000 • population

Total Offenses - 5 year trend



Total Arrests - 5 year trend



	County:		Nez Perce	
	Offenses		Arre	sts
Group "A" Offenses	# Reported	# Cleared	Adult	Juvenile
Murder	0	0	0	0
Negligent Manslaughter	0	0	0	0
Rape	0	0	0	0
Sodomy	3	3	0	1
Sexual Assault w/Obj	1	1	1	0
Fondling	1	1	1	0
Aggravated Assault	4	3	5	0
Simple Assault	38	32	26	0
Intimidation	1	1	1	0
Kidnapping	0	0	0	C
Incest	0	0	0	0
Statutory Rape	0	0	0	0
Human Trafficking, Commercial Sex Acts	0	0	0	0
Human Trafficking, Involuntary Servitude	0	0	0	C
Robbery	0	0	0	C
Burglary/Breaking and Entering	12	2	2	C
Larceny/Theft Offenses	69	12	10	1
Motor Vehicle Theft	5	0	0	C
Arson	0	0	0	C
Destruction Of Property	17	6	6	C
Counterfeiting/Forgery	1	1	0	C
Fraud Offenses	0	0	0	C
Embezzlement	0	0	0	C
Extortion/Blackmail	0	0	0	C
Bribery	0	0	0	C
Stolen Property Offenses	3	3	2	C
Drug/Narcotic Violations	113	104	106	6
Drug Equipment Violations	114	105	30	4
Gambling Offenses	0	0	0	C
Pornography/Obscene Material	0	0	0	C
Prostitution Offenses	0	0	0	C
Weapons Law Violations	4	4	2	C
Animal Cruelty	0	0	0	0
Total Group "A"	386	278	192	12

Population:

7,796

	Arrests		
Group "B" Arrests	Adult	Juvenile	
Bad Checks	0	0	
Curfew/Loitering/Vagrancy Violations	0	0	
Disorderly Conduct	12	0	
DUI	67	1	
Drunkenness	0	0	
Family Offenses, Nonviolent	1	0	
Liquor Law Violations	6	1	
Peeping Tom	0	0	
Trespass of Real Property	3	0	
All Other Offenses	401	0	
Total Group "B"	490	2	

Г

Agency 2019 Crime Report

Nez Perce County Total

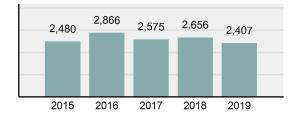
Nez	Perce County Total			County: Nez		lez Perce	
						1	
Offens	se Overview			Offe		Arre	
•	Offense Total	2,407	Group "A" Offenses	# Reported		Adult	Juvenile
•	% change from 2018	-9.38%	Murder	0	0	0	0
	5		Negligent Manslaughter	0	0	0	0
•	# of cleared offenses	1,088	Rape	13	8	4	1
•	Percent Cleared	45.2%	Sodomy	5	3	0	1
•	Group "A" Crime Rate per	5,910.08	Sexual Assault w/Obj	1	1	1	0
	100,000 population		Fondling	27	15	11	4
•	Summary based reporting	2,678.81	Aggravated Assault	29	21	26	9
	crime rate per 100,000	-	Simple Assault	281	231	174	30
	populated is calculated for other state crime		Intimidation	18	18	10	0
	comparisons only.		Kidnapping	3	3	3	0
			Incest	0	0	1	0
Arrest Overview		Statutory Rape	4	0	0	0	
Allesi	Overview		Human Trafficking, Commercial	0	0	0	0
•	Arrest Total	1,888	Sex Acts				
•	% change from 2018	-24.84%	Human Trafficking, Involuntary Servitude	0	0	0	0
•	Adult Arrest total	1,755	Robbery	2	1	0	2
•	Juvenile Arrest total	133	Burglary/Breaking and Entering	157	37	53	2
•	Arrest Rate per 100,000	4,635.75	Larceny/Theft Offenses	828	140	135	11
	population		Motor Vehicle Theft	60	6	0	0
			Arson	2	1	0	1
			Destruction Of Property	297	59	25	20
			Counterfeiting/Forgery	23	3	1	0
			Fraud Offenses	81	5	7	0
			Embezzlement	4	0	0	0

Extortion/Blackmail

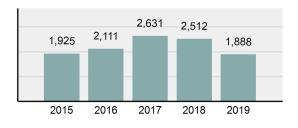
Stolen Property Offenses

Bribery

Total Offenses - 5 year trend



Total Arrests - 5 year trend



Drug/Narcotic Violations	28	1 2	70	242	26
Drug Equipment Violations	25	5 2	44	90	7
Gambling Offenses)	0	0	0
Pornography/Obscene Material	:	2	1	0	0
Prostitution Offenses)	0	0	0
Weapons Law Violations	1	9	13	8	1
Animal Cruelty)	0	0	0
Total Group "A"	2,40	7 1,0	88	794	115
	Г		Arre	ests	
Group "B" Arrests		Adul	t	Ju	ivenile
Bad Checks			1		0
Curfew/Loitering/Vagrancy Viola	tions		0		0
Disorderly Conduct			52		0
DUI			183		3

Population:

40,727

Curfew/Loitering/Vagrancy Violations	0	0
Disorderly Conduct	52	0
DUI	183	3
Drunkenness	0	0
Family Offenses, Nonviolent	23	1
Liquor Law Violations	21	3
Peeping Tom	0	0
Trespass of Real Property	21	0
All Other Offenses	660	11
Total Group "B"	961	18