BUHL Police Department

Population: 4,440
County: Twin Falls

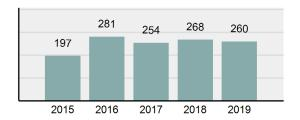
•	Offense Total	260
•	% change from 2018	-2.99%
•	# of cleared offenses	121
•	Percent Cleared	46.54%
•	Group "A" Crime Rate per 100,000 population	5,855.86
•	Summary based reporting crime rate per 100,000 populated is calculated for other state crime comparisons only.	1,644.14

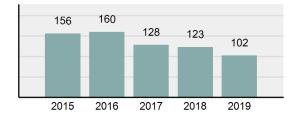
Arrest	Overview

Offense Overview

•	Arrest Total	102
•	% change from 2018	-17.07%
•	Adult Arrest total	73
•	Juvenile Arrest total	29
•	Arrest Rate per 100,000 population	2,297.30

Total Offenses - 5 year trend





	Offenses		Arrests	
Group "A" Offenses	# Reported	# Cleared	Adult	Juvenile
Murder	0	0	0	0
Negligent Manslaughter	0	0	0	0
Rape	3	1	0	0
Sodomy	1	0	0	0
Sexual Assault w/Obj	0	0	0	0
Fondling	9	1	0	2
Aggravated Assault	12	10	10	2
Simple Assault	52	28	2	3
Intimidation	3	2	0	0
Kidnapping	1	1	1	0
Incest	0	0	0	0
Statutory Rape	0	0	0	0
Human Trafficking, Commercial Sex Acts	0	0	0	0
Human Trafficking, Involuntary Servitude	0	0	0	0
Robbery	0	0	0	0
Burglary/Breaking and Entering	13	1	2	0
Larceny/Theft Offenses	37	11	6	7
Motor Vehicle Theft	8	2	0	0
Arson	0	0	0	0
Destruction Of Property	31	5	3	2
Counterfeiting/Forgery	3	0	0	0
Fraud Offenses	10	0	0	0
Embezzlement	2	2	0	0
Extortion/Blackmail	0	0	0	0
Bribery	0	0	0	0
Stolen Property Offenses	1	0	0	0
Drug/Narcotic Violations	39	32	17	9
Drug Equipment Violations	27	25	4	3
Gambling Offenses	0	0	0	0
Pornography/Obscene Material	5	0	0	0
Prostitution Offenses	0	0	0	0
Weapons Law Violations	3	0	0	0
Animal Cruelty	0	0	0	0
Total Group "A"	260	121	45	28

	Arrests		
Group "B" Arrests	Adult	Juvenile	
Bad Checks	0	0	
Curfew/Loitering/Vagrancy Violations	0	0	
Disorderly Conduct	2	0	
DUI	12	1	
Drunkenness	0	0	
Family Offenses, Nonviolent	1	0	
Liquor Law Violations	3	0	
Peeping Tom	1	0	
Trespass of Real Property	0	0	
All Other Offenses	9	0	
Total Group "B"	28	1	

FILER Police Department

Offense Overview

Population: 2.894 County: Twin Falls

Arrests

•	Offense Total	75
•	% change from 2018	11.94%
•	# of cleared offenses	36
•	Percent Cleared	48%
•	Group "A" Crime Rate per 100,000 population	2,591.57
•	Summary based reporting crime rate per 100,000 populated is calculated for other state crime comparisons only.	656.53

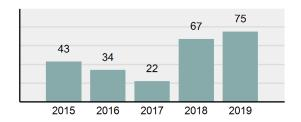
•	Offense Total	75
•	% change from 2018	11.94%
•	# of cleared offenses	36
•	Percent Cleared	48%
•	Group "A" Crime Rate per 100,000 population	2,591.57
•	Summary based reporting crime rate per 100,000 populated is calculated for other state crime comparisons only.	656.53
rest	Overview	

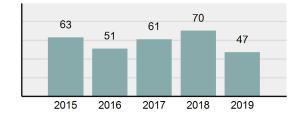
Arı Arrest Total -32.86% % change from 2018 Adult Arrest total Juvenile Arrest total 1,624.05 Arrest Rate per 100,000 population

Reported # Cleared Group "A" Offenses Adult Juvenile Murder Negligent Manslaughter Rape Sodomy Sexual Assault w/Obj Fondling Aggravated Assault Simple Assault Intimidation Kidnapping Incest Statutory Rape Human Trafficking, Commercial Sex Acts Human Trafficking, Involuntary Servitude Robbery Burglary/Breaking and Entering Larceny/Theft Offenses Motor Vehicle Theft Arson **Destruction Of Property** Counterfeiting/Forgery Fraud Offenses Embezzlement Extortion/Blackmail Bribery Stolen Property Offenses Drug/Narcotic Violations **Drug Equipment Violations** Gambling Offenses Pornography/Obscene Material **Prostitution Offenses** Weapons Law Violations **Animal Cruelty** Total Group "A"

Offenses

Total Offenses - 5 year trend





	Arrests		
Group "B" Arrests	Adult	Juvenile	
Bad Checks	0	0	
Curfew/Loitering/Vagrancy Violations	0	0	
Disorderly Conduct	2	1	
DUI	6	0	
Drunkenness	0	0	
Family Offenses, Nonviolent	0	0	
Liquor Law Violations	1	0	
Peeping Tom	0	0	
Trespass of Real Property	2	0	
All Other Offenses	2	1	
Total Group "B"	13	2	

KIMBERLY-HANSEN Police Department

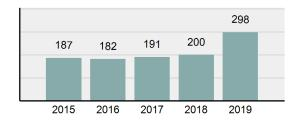
Population: 4,052 County: Twin Falls

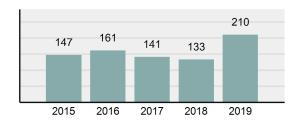
Offense Overview			
•	Offense Total	298	
•	% change from 2018	49%	
•	# of cleared offenses	229	
•	Percent Cleared	76.85%	
•	Group "A" Crime Rate per 100,000 population	7,354.39	
•	Summary based reporting crime rate per 100,000 populated is calculated for other state crime comparisons only.	789.73	

Arrest	Ove	rview
,		

•	Arrest Total	210
•	% change from 2018	57.89%
•	Adult Arrest total	181
•	Juvenile Arrest total	29
•	Arrest Rate per 100,000 population	5,182.63

Total Offenses - 5 year trend





	Offenses		Arrests	
Group "A" Offenses	# Reported	# Cleared	Adult	Juvenile
Murder	0	0	0	0
Negligent Manslaughter	0	0	0	0
Rape	2	0	0	0
Sodomy	0	0	0	0
Sexual Assault w/Obj	0	0	0	0
Fondling	0	0	0	0
Aggravated Assault	3	1	1	0
Simple Assault	21	17	9	3
Intimidation	4	3	1	0
Kidnapping	0	0	0	0
Incest	0	0	0	0
Statutory Rape	0	0	0	0
Human Trafficking, Commercial Sex Acts	0	0	0	0
Human Trafficking, Involuntary Servitude	0	0	0	0
Robbery	0	0	0	0
Burglary/Breaking and Entering	13	1	2	0
Larceny/Theft Offenses	14	7	3	5
Motor Vehicle Theft	0	0	0	0
Arson	0	0	0	0
Destruction Of Property	14	3	1	3
Counterfeiting/Forgery	1	0	0	0
Fraud Offenses	6	1	0	0
Embezzlement	0	0	0	0
Extortion/Blackmail	1	0	0	0
Bribery	0	0	0	0
Stolen Property Offenses	2	1	0	0
Drug/Narcotic Violations	105	94	77	9
Drug Equipment Violations	105	97	37	3
Gambling Offenses	0	0	0	0
Pornography/Obscene Material	0	0	0	0
Prostitution Offenses	0	0	0	0
Weapons Law Violations	7	4	0	1
Animal Cruelty	0	0	0	0
Total Group "A"	298	229	131	24

	Arrests	
Group "B" Arrests	Adult	Juvenile
Bad Checks	0	0
Curfew/Loitering/Vagrancy Violations	0	0
Disorderly Conduct	0	0
DUI	18	0
Drunkenness	0	0
Family Offenses, Nonviolent	2	0
Liquor Law Violations	10	0
Peeping Tom	0	0
Trespass of Real Property	0	0
All Other Offenses	20	5
Total Group "B"	50	5

TWIN FALLS Police Department

Population: 50,463 County: Twin Falls

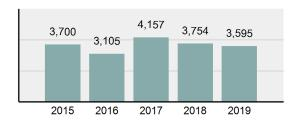
•	Offense Total	3,595
•	% change from 2018	-4.24%
•	# of cleared offenses	1,748
•	Percent Cleared	48.62%
•	Group "A" Crime Rate per 100,000 population	7,124.03
•	Summary based reporting crime rate per 100,000 populated is calculated for other state crime comparisons only.	2,510.75

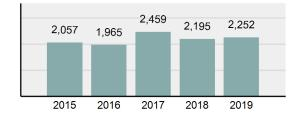
Arrest Overview

Offense Overview

•	Arrest Total	2,252
•	% change from 2018	2.6%
•	Adult Arrest total	1,999
•	Juvenile Arrest total	253
•	Arrest Rate per 100,000 population	4,462.68

Total Offenses - 5 year trend





	Offenses		Arre	ests
Group "A" Offenses	# Reported	# Cleared	Adult	Juvenile
Murder	1	1	1	2
Negligent Manslaughter	0	0	0	0
Rape	23	9	0	0
Sodomy	1	0	0	0
Sexual Assault w/Obj	3	0	0	0
Fondling	48	13	5	1
Aggravated Assault	166	115	66	7
Simple Assault	720	466	131	26
Intimidation	83	37	11	2
Kidnapping	10	5	1	0
Incest	0	0	0	0
Statutory Rape	9	5	4	0
Human Trafficking, Commercial Sex Acts	0	0	0	0
Human Trafficking, Involuntary Servitude	0	0	0	0
Robbery	12	7	10	0
Burglary/Breaking and Entering	156	29	22	1
Larceny/Theft Offenses	843	292	253	38
Motor Vehicle Theft	58	7	1	1
Arson	8	2	0	2
Destruction Of Property	380	76	21	8
Counterfeiting/Forgery	22	4	2	0
Fraud Offenses	264	39	8	1
Embezzlement	2	1	0	0
Extortion/Blackmail	0	0	0	0
Bribery	0	0	0	0
Stolen Property Offenses	13	9	3	0
Drug/Narcotic Violations	559	473	469	51
Drug Equipment Violations	149	122	14	1
Gambling Offenses	0	0	0	0
Pornography/Obscene Material	3	1	0	0
Prostitution Offenses	2	1	0	0
Weapons Law Violations	60	34	13	12
Animal Cruelty	0	0	0	0
Total Group "A"	3,595	1,748	1,035	153

	Arrests	
Group "B" Arrests	Adult	Juvenile
Bad Checks	10	0
Curfew/Loitering/Vagrancy Violations	2	0
Disorderly Conduct	22	0
DUI	203	1
Drunkenness	6	0
Family Offenses, Nonviolent	31	4
Liquor Law Violations	15	5
Peeping Tom	0	0
Trespass of Real Property	14	0
All Other Offenses	661	90
Total Group "B"	964	100

TWIN FALLS County Sheriff's Office

Population: 25,753
County: Twin Falls

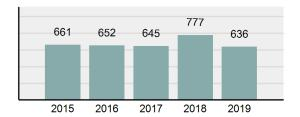
•	Offense Total	636
•	% change from 2018	-18.15%
•	# of cleared offenses	281
•	Percent Cleared	44.18%
•	Group "A" Crime Rate per 100,000 population	2,469.62
•	Summary based reporting crime rate per 100,000 populated is calculated for other state crime comparisons only.	745.54

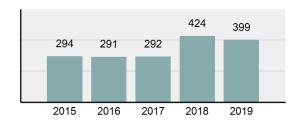
Arrost	Overview
Anesi	Overview

Offense Overview

•	Arrest Total	399
•	% change from 2018	-5.9%
•	Adult Arrest total	371
•	Juvenile Arrest total	28
•	Arrest Rate per 100,000 population	1,549.33

Total Offenses - 5 year trend





	Offenses		Arre	ests
Group "A" Offenses	# Reported	# Cleared	Adult	Juvenile
Murder	0	0	0	0
Negligent Manslaughter	0	0	0	0
Rape	8	0	0	0
Sodomy	0	0	0	0
Sexual Assault w/Obj	1	0	0	0
Fondling	23	4	4	0
Aggravated Assault	33	22	24	0
Simple Assault	67	28	12	4
Intimidation	10	1	0	1
Kidnapping	6	5	2	0
Incest	1	0	0	0
Statutory Rape	1	0	0	0
Human Trafficking, Commercial Sex Acts	0	0	0	0
Human Trafficking, Involuntary Servitude	0	0	0	0
Robbery	0	0	0	0
Burglary/Breaking and Entering	63	2	2	0
Larceny/Theft Offenses	71	1	2	0
Motor Vehicle Theft	15	0	0	0
Arson	2	0	0	0
Destruction Of Property	50	3	1	0
Counterfeiting/Forgery	9	0	0	0
Fraud Offenses	26	1	1	0
Embezzlement	5	0	0	0
Extortion/Blackmail	1	0	0	0
Bribery	0	0	0	0
Stolen Property Offenses	9	5	3	0
Drug/Narcotic Violations	128	111	110	10
Drug Equipment Violations	97	91	20	2
Gambling Offenses	0	0	0	0
Pornography/Obscene Material	1	1	0	0
Prostitution Offenses	2	1	0	0
Weapons Law Violations	7	5	2	0
Animal Cruelty	0	0	0	0
Total Group "A"	636	281	183	17

	Arrests	
Group "B" Arrests	Adult	Juvenile
Bad Checks	0	0
Curfew/Loitering/Vagrancy Violations	0	0
Disorderly Conduct	3	0
DUI	84	0
Drunkenness	0	0
Family Offenses, Nonviolent	12	0
Liquor Law Violations	7	0
Peeping Tom	0	0
Trespass of Real Property	1	0
All Other Offenses	81	11
Total Group "B"	188	11

Twin Falls County Total

Population: 87,602 County: Twin Falls

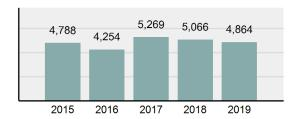
•	Offense Total	4,864
•	% change from 2018	-3.99%
•	# of cleared offenses	2,415
•	Percent Cleared	49.65%
•	Group "A" Crime Rate per 100,000 population	5,552.38
•	Summary based reporting crime rate per 100,000 populated is calculated for other state crime comparisons only.	1,807.04

Arrest	Overview

Offense Overview

•	Arrest Total	3,010
•	% change from 2018	2.21%
•	Adult Arrest total	2,650
•	Juvenile Arrest total	360
•	Arrest Rate per 100,000 population	3,435.99

Total Offenses - 5 year trend



2,717	2,628	3,081	2,945	3,010	
2015	2016	2017	2018	2019	

	Offenses		Arrests	
Group "A" Offenses	# Reported	# Cleared	Adult	Juvenile
Murder	1	1	1	2
Negligent Manslaughter	0	0	0	0
Rape	37	10	0	0
Sodomy	2	0	0	0
Sexual Assault w/Obj	4	0	0	0
Fondling	83	18	9	3
Aggravated Assault	216	149	102	9
Simple Assault	882	552	157	42
Intimidation	100	43	12	3
Kidnapping	17	11	4	0
Incest	1	0	0	0
Statutory Rape	10	5	4	0
Human Trafficking, Commercial Sex Acts	0	0	0	0
Human Trafficking, Involuntary Servitude	0	0	0	0
Robbery	12	7	10	0
Burglary/Breaking and Entering	249	35	28	5
Larceny/Theft Offenses	973	314	266	53
Motor Vehicle Theft	85	10	2	1
Arson	10	2	0	2
Destruction Of Property	481	88	27	13
Counterfeiting/Forgery	35	4	2	0
Fraud Offenses	314	41	9	1
Embezzlement	9	3	0	0
Extortion/Blackmail	2	0	0	0
Bribery	0	0	0	0
Stolen Property Offenses	26	15	6	0
Drug/Narcotic Violations	838	717	677	80
Drug Equipment Violations	386	343	76	14
Gambling Offenses	0	0	0	0
Pornography/Obscene Material	10	2	0	0
Prostitution Offenses	4	2	0	0
Weapons Law Violations	77	43	15	13
Animal Cruelty	0	0	0	0
Total Group "A"	4,864	2,415	1,407	241

	Arrests	
Group "B" Arrests	Adult	Juvenile
Bad Checks	10	0
Curfew/Loitering/Vagrancy Violations	2	0
Disorderly Conduct	29	1
DUI	323	2
Drunkenness	6	0
Family Offenses, Nonviolent	46	4
Liquor Law Violations	36	5
Peeping Tom	1	0
Trespass of Real Property	17	0
All Other Offenses	773	107
Total Group "B"	1,243	119