Agency 2019 Crime Report

ID STATE POLICE

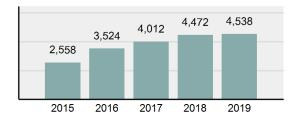
Offense Overview

•	Offense Total	4,538
•	% change from 2018	1.48%
•	# of cleared offenses	3,777
•	Percent Cleared	83.23%

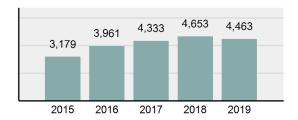
Arrest Overview

•	Arrest Total	4,463
•	% change from 2018	-4.08%
•	Adult Arrest total	4,359
•	Juvenile Arrest total	104

Total Offenses - 5 year trend



Total Arrests - 5 year trend



	Offe	nses	Arre	ests
Group "A" Offenses	# Reported	# Cleared	Adult	Juvenile
Murder	2	1	1	0
Negligent Manslaughter	0	0	0	0
Rape	5	1	2	0
Sodomy	0	0	0	0
Sexual Assault w/Obj	1	0	0	0
Fondling	12	2	2	0
Aggravated Assault	51	42	23	0
Simple Assault	26	17	18	1
Intimidation	10	5	2	0
Kidnapping	6	1	0	0
Incest	0	0	0	0
Statutory Rape	0	0	0	0
Human Trafficking, Commercial Sex Acts	0	0	0	0
Human Trafficking, Involuntary Servitude	0	0	0	0
Robbery	0	0	0	0
Burglary/Breaking and Entering	2	2	1	0
Larceny/Theft Offenses	8	3	4	0
Motor Vehicle Theft	8	7	10	0
Arson	0	0	0	0
Destruction Of Property	5	4	1	0
Counterfeiting/Forgery	3	3	3	0
Fraud Offenses	8	1	5	0
Embezzlement	2	0	0	0
Extortion/Blackmail	2	0	0	0
Bribery	1	0	0	0
Stolen Property Offenses	33	31	16	0
Drug/Narcotic Violations	2,152	1,772	1697	37
Drug Equipment Violations	2,160	1,852	301	8
Gambling Offenses	1	0	0	0
Pornography/Obscene Material	4	0	0	0
Prostitution Offenses	1	0	0	0
Weapons Law Violations	35	33	13	0
Animal Cruelty	0	0	0	0
Total Group "A"	4,538	3,777	2,099	46

	Arrests		
Group "B" Arrests	Adult	Juvenile	
Bad Checks	0	0	
Curfew/Loitering/Vagrancy Violations	0	0	
Disorderly Conduct	1	0	
DUI	1,541	14	
Drunkenness	5	0	
Family Offenses, Nonviolent	0	0	
Liquor Law Violations	122	26	
Peeping Tom	0	0	
Trespass of Real Property	0	0	
All Other Offenses	591	18	
Total Group "B"	2,260	58	

Agency 2019 Crime Report

IDAHO ATTORNEY GENERAL

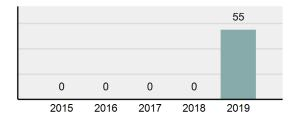
Offense Overview

•	Offense Total	55
•	% change from 2018	0
•	# of cleared offenses	21
•	Percent Cleared	38.18%

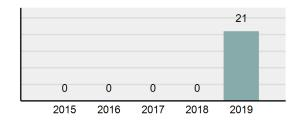
Arrest Overview

•	Arrest Total	21
•	% change from 2018	0
•	Adult Arrest total	21
•	Juvenile Arrest total	0

Total Offenses - 5 year trend



Total Arrests - 5 year trend



	Offer	nses	Arre	ests
Group "A" Offenses	# Reported	# Cleared	Adult	Juvenile
Murder	0	0	0	0
Negligent Manslaughter	0	0	0	0
Rape	0	0	0	0
Sodomy	0	0	0	0
Sexual Assault w/Obj	0	0	0	0
Fondling	0	0	0	0
Aggravated Assault	0	0	0	0
Simple Assault	1	0	0	0
Intimidation	1	0	0	0
Kidnapping	0	0	0	0
Incest	0	0	0	0
Statutory Rape	0	0	0	0
Human Trafficking, Commercial Sex Acts	0	0	0	0
Human Trafficking, Involuntary Servitude	0	0	0	0
Robbery	0	0	0	0
Burglary/Breaking and Entering	0	0	0	0
Larceny/Theft Offenses	0	0	0	0
Motor Vehicle Theft	0	0	0	0
Arson	0	0	0	0
Destruction Of Property	0	0	0	0
Counterfeiting/Forgery	2	0	0	0
Fraud Offenses	27	0	0	0
Embezzlement	1	0	0	0
Extortion/Blackmail	0	0	0	0
Bribery	2	0	0	0
Stolen Property Offenses	0	0	0	0
Drug/Narcotic Violations	0	0	0	0
Drug Equipment Violations	0	0	0	0
Gambling Offenses	0	0	0	0
Pornography/Obscene Material	21	21	20	0
Prostitution Offenses	0	0	0	0
Weapons Law Violations	0	0	0	0
Animal Cruelty	0	0	0	0
Total Group "A"	55	21	20	0

	Arrests		
Group "B" Arrests	Adult	Juvenile	
Bad Checks	0	0	
Curfew/Loitering/Vagrancy Violations	0	0	
Disorderly Conduct	0	0	
DUI	0	0	
Drunkenness	0	0	
Family Offenses, Nonviolent	0	0	
Liquor Law Violations	0	0	
Peeping Tom	0	0	
Trespass of Real Property	0	0	
All Other Offenses	1	0	
Total Group "B"	1	0	