# **ABERDEEN Police Department**

### **Offense Overview**

•	Offense Total	69
•	% change from 2018	-6.76%
•	# of cleared offenses	32
•	Percent Cleared	46.38%
•	Group "A" Crime Rate per 100,000 population	3,545.73
•	Summary based reporting crime rate per 100,000 populated is calculated for other state crime comparisons only.	1,336.07

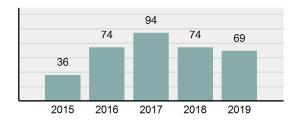
#### **Arrest Overview**

•	Arrest Total	42
•	% change from 2018	-19.23%
•	Adult Arrest total	40

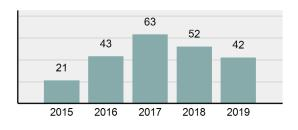
2

- Juvenile Arrest total •
- Arrest Rate per 100,000 2,158.27 • population

Total Offenses - 5 year trend



#### Total Arrests - 5 year trend



	County:		Bingham	
	Offenses		Arrests	
Group "A" Offenses	# Reported	# Cleared	Adult	Juvenile
Murder	0	0	0	0
Negligent Manslaughter	0	0	0	0
Rape	0	0	0	0
Sodomy	0	0	0	0
Sexual Assault w/Obj	0	0	0	0
Fondling	1	1	0	0
Aggravated Assault	4	2	2	0
Simple Assault	10	10	2	1
Intimidation	2	2	1	0
Kidnapping	0	0	0	0
Incest	1	1	1	0
Statutory Rape	0	0	0	0
Human Trafficking, Commercial Sex Acts	0	0	0	0
Human Trafficking, Involuntary Servitude	0	0	0	0
Robbery	0	0	0	0
Burglary/Breaking and Entering	4	1	0	0
Larceny/Theft Offenses	14	4	0	0
Motor Vehicle Theft	3	1	0	0
Arson	1	0	0	0
Destruction Of Property	12	1	0	0
Counterfeiting/Forgery	0	0	0	0
Fraud Offenses	5	1	0	0
Embezzlement	0	0	0	0
Extortion/Blackmail	0	0	0	0
Bribery	0	0	0	0
Stolen Property Offenses	2	1	0	0
Drug/Narcotic Violations	6	4	2	0
Drug Equipment Violations	4	3	0	0
Gambling Offenses	0	0	0	0
Pornography/Obscene Material	0	0	0	0
Prostitution Offenses	0	0	0	0
Weapons Law Violations	0	0	0	0
Animal Cruelty	0	0	0	0
Total Group "A"	69	32	8	1

Population:

1,946

	Arrests		
Group "B" Arrests	Adult	Juvenile	
Bad Checks	0	0	
Curfew/Loitering/Vagrancy Violations	0	0	
Disorderly Conduct	1	0	
DUI	11	0	
Drunkenness	0	0	
Family Offenses, Nonviolent	0	0	
Liquor Law Violations	5	0	
Peeping Tom	0	0	
Trespass of Real Property	0	0	
All Other Offenses	15	1	
Total Group "B"	32	1	

Г

**BLACKFOOT Police Department** 

### **Offense Overview**

•	Offense Total	801
•	% change from 2018	<b>-19.98%</b>
•	# of cleared offenses	375
•	Percent Cleared	46.82%
•	Group "A" Crime Rate per 100,000 population	6,709.67
•	Summary based reporting crime rate per 100,000 populated is calculated for other state crime comparisons only.	2,638.63

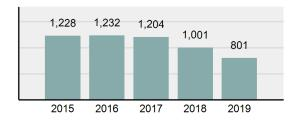
#### **Arrest Overview**

•	Arrest Total	525
•	% change from 2018	-34.21%
•	Adult Arrest total	434
•	Juvenile Arrest total	91

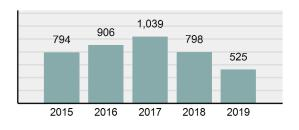
4,397.72

- Juvenile Arrest total Arrest Rate per 100,000
- population

# Total Offenses - 5 year trend



### Total Arrests - 5 year trend



	County:		Bingham	
	Offer	nses	Arrests	
Group "A" Offenses	# Reported	# Cleared	Adult	Juvenile
Murder	0	0	0	0
Negligent Manslaughter	0	0	0	0
Rape	11	6	1	0
Sodomy	0	0	0	0
Sexual Assault w/Obj	0	0	0	0
Fondling	16	10	0	2
Aggravated Assault	28	22	11	2
Simple Assault	164	111	27	9
Intimidation	2	1	0	0
Kidnapping	1	0	0	0
Incest	0	0	0	0
Statutory Rape	0	0	0	0
Human Trafficking, Commercial Sex Acts	0	0	0	0
Human Trafficking, Involuntary Servitude	0	0	0	0
Robbery	5	2	3	0
Burglary/Breaking and Entering	65	23	15	2
Larceny/Theft Offenses	190	57	19	6
Motor Vehicle Theft	14	7	5	0
Arson	2	1	1	0
Destruction Of Property	89	18	8	0
Counterfeiting/Forgery	7	3	2	0
Fraud Offenses	30	8	1	0
Embezzlement	0	0	0	0
Extortion/Blackmail	0	0	0	0
Bribery	0	0	0	0
Stolen Property Offenses	5	2	1	0
Drug/Narcotic Violations	96	56	44	9
Drug Equipment Violations	71	46	14	2
Gambling Offenses	0	0	0	0
Pornography/Obscene Material	2	0	0	0
Prostitution Offenses	0	0	0	0
Weapons Law Violations	3	2	1	0
Animal Cruelty	0	0	0	0
Total Group "A"	801	375	153	32

Population:

11,938

	Arrests		
Group "B" Arrests	Adult	Juvenile	
Bad Checks	3	0	
Curfew/Loitering/Vagrancy Violations	0	0	
Disorderly Conduct	36	18	
DUI	45	1	
Drunkenness	1	1	
Family Offenses, Nonviolent	3	0	
Liquor Law Violations	2	0	
Peeping Tom	0	0	
Trespass of Real Property	4	2	
All Other Offenses	187	37	
Total Group "B"	281	59	

Г

**SHELLEY Police Department** 

Offense	Overview

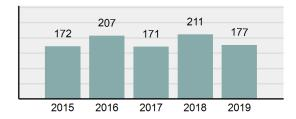
•	Offense Total	177
•	% change from 2018	<b>-16.11%</b>
•	# of cleared offenses	88
•	Percent Cleared	49.72%
•	Group "A" Crime Rate per 100,000 population	4,001.81
•	Summary based reporting crime rate per 100,000 populated is calculated for other state crime comparisons only.	1,356.55
rest	Overview	

# Arr

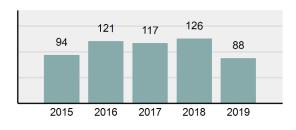
•	Arrest Total	88
•	% change from 2018	-30.16%
•	Adult Arrest total	81
•	Juvenile Arrest total	7
•	Arrest Rate per 100.000	1,989.60

Arrest Rate per 100,000 • population

# Total Offenses - 5 year trend



#### Total Arrests - 5 year trend



	County: Bingham			
	Offe	nses	Arrests	
Group "A" Offenses	# Reported	# Cleared	Adult	Juvenile
Murder	0	0	0	0
Negligent Manslaughter	0	0	0	0
Rape	1	1	0	0
Sodomy	0	0	0	0
Sexual Assault w/Obj	0	0	0	0
Fondling	5	1	0	0
Aggravated Assault	2	2	2	0
Simple Assault	26	17	5	1
Intimidation	6	5	1	0
Kidnapping	0	0	0	0
Incest	0	0	0	0
Statutory Rape	1	0	0	0
Human Trafficking, Commercial Sex Acts	0	0	0	0
Human Trafficking, Involuntary Servitude	0	0	0	0
Robbery	0	0	0	0
Burglary/Breaking and Entering	9	4	5	1
Larceny/Theft Offenses	41	16	7	0
Motor Vehicle Theft	7	0	0	0
Arson	0	0	0	0
Destruction Of Property	26	4	0	1
Counterfeiting/Forgery	3	0	0	0
Fraud Offenses	11	4	0	0
Embezzlement	0	0	0	0
Extortion/Blackmail	0	0	0	0
Bribery	0	0	0	0
Stolen Property Offenses	1	1	1	0
Drug/Narcotic Violations	17	16	13	0
Drug Equipment Violations	18	15	7	0
Gambling Offenses	0	0	0	0
Pornography/Obscene Material	1	1	0	1
Prostitution Offenses	0	0	0	0
Weapons Law Violations	1	1	1	0
Animal Cruelty	1	0	0	0
Total Group "A"	177	88	42	4
	Arrests			

Population:

4,423

	Arrests			
Group "B" Arrests	Adult	Juvenile		
Bad Checks	0	0		
Curfew/Loitering/Vagrancy Violations	0	0		
Disorderly Conduct	3	0		
DUI	10	0		
Drunkenness	0	0		
Family Offenses, Nonviolent	1	0		
Liquor Law Violations	2	1		
Peeping Tom	0	0		
Trespass of Real Property	2	0		
All Other Offenses	21	2		
Total Group "B"	39	3		

**BINGHAM County Sheriff's Office** 

### **Offense Overview**

•	Offense Total	521
•	% change from 2018	<b>-21.54%</b>
•	# of cleared offenses	279
•	Percent Cleared	53.55%
•	Group "A" Crime Rate per 100,000 population	1,847.85
•	Summary based reporting crime rate per 100,000 populated is calculated for other state crime comparisons only.	663.24

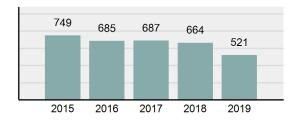
### **Arrest Overview**

•	Arrest Total	386
•	% change from 2018	-31.07%
•	Adult Arrest total	351
•	Juvenile Arrest total	35

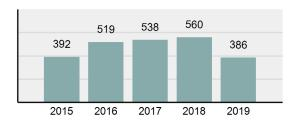
1,369.04

Arrest Rate per 100,000 • population

# Total Offenses - 5 year trend



Total Arrests - 5 year trend



	(	County:	ounty: Bingham		
	Offe	nses	Arre	ests	
Group "A" Offenses	# Reported	# Cleared	Adult	Juvenile	
Murder	1	1	0	0	
Negligent Manslaughter	0	0	0	0	
Rape	3	3	0	1	
Sodomy	1	1	0	0	
Sexual Assault w/Obj	0	0	0	0	
Fondling	11	5	1	0	
Aggravated Assault	22	20	9	3	
Simple Assault	97	68	12	2	
Intimidation	3	2	3	0	
Kidnapping	1	1	0	0	
Incest	0	0	0	0	
Statutory Rape	0	0	0	0	
Human Trafficking, Commercial Sex Acts	0	0	0	0	
Human Trafficking, Involuntary Servitude	0	0	0	0	
Robbery	1	1	1	0	
Burglary/Breaking and Entering	45	14	9	1	
Larceny/Theft Offenses	100	19	4	0	
Motor Vehicle Theft	15	5	3	2	
Arson	0	0	0	0	
Destruction Of Property	50	19	5	2	
Counterfeiting/Forgery	3	1	0	0	
Fraud Offenses	28	5	0	0	
Embezzlement	0	0	0	0	
Extortion/Blackmail	0	0	0	0	
Bribery	0	0	0	0	
Stolen Property Offenses	8	2	1	0	
Drug/Narcotic Violations	78	67	54	7	
Drug Equipment Violations	48	43	7	1	
Gambling Offenses	0	0	0	0	
Pornography/Obscene Material	1	0	0	0	
Prostitution Offenses	0	0	0	0	
Weapons Law Violations	5	2	1	0	
Animal Cruelty	0	0	0	0	
Total Group "A"	521	279	110	19	

Population:

28,195

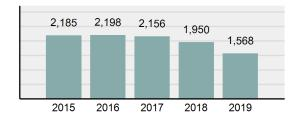
	Arrests			
Group "B" Arrests	Adult	Juvenile		
Bad Checks	1	0		
Curfew/Loitering/Vagrancy Violations	0	0		
Disorderly Conduct	12	1		
DUI	89	0		
Drunkenness	0	0		
Family Offenses, Nonviolent	1	0		
Liquor Law Violations	8	0		
Peeping Tom	0	0		
Trespass of Real Property	2	1		
All Other Offenses	128	14		
Total Group "B"	241	16		

Г

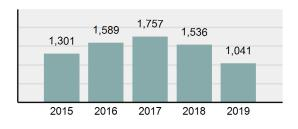
# **Bingham County Total**

Elligham county rotar			(	County:		Bingham
Offense Overview			Offe	nses	Arre	ests
Offense Total	1,568	Group "A" Offenses	# Reported	# Cleared	Adult	Juvenile
	-19.59%	Murder	1	1	0	0
% change from 2018	-19.59%	Negligent Manslaughter	0	0	0	0
# of cleared offenses	774	Rape	15	10	1	1
Percent Cleared	49.36%	Sodomy	1	1	0	0
Group "A" Crime Rate per	3,371.90	Sexual Assault w/Obj	0	0	0	0
100,000 population		Fondling	33	17	1	2
Summary based reporting	1,264.46	Aggravated Assault	56	46	24	5
crime rate per 100,000		Simple Assault	297	206	46	13
populated is calculated for other state crime		Intimidation	13	10	5	0
comparisons only.		Kidnapping	2	1	0	0
		Incest	1	1	1	0
Arrest Overview		Statutory Rape	1	0	0	0
		Human Trafficking, Commercial	0	0	0	0
Arrest Total	1,041	Sex Acts				
% change from 2018	-32.23%	Human Trafficking, Involuntary Servitude	0	0	0	0
Adult Arrest total	906	Robbery	6	3	4	0
Juvenile Arrest total	135	Burglary/Breaking and Entering	123	42	29	4
Arrest Rate per 100,000	2,238.61	Larceny/Theft Offenses	345	96	30	6
population		Motor Vehicle Theft	39	13	8	2
		Arson	3	1	1	0
		Destruction Of Property	177	42	13	3
		Counterfeiting/Forgery	13	4	2	0
		Fraud Offenses	74	18	1	0
		Embezzlement	0	0	0	0
		Extortion/Blackmail	0	0	0	0

## Total Offenses - 5 year trend



#### Total Arrests - 5 year trend



Servitude							
Robbery		6	3		4		
Burglary/Breaking and Entering	12	23	42		29		
Larceny/Theft Offenses	34	15	96		30		
Motor Vehicle Theft	3	39	13		8		
Arson		3	1		1		
Destruction Of Property	17	77	42		13		
Counterfeiting/Forgery	1	13	4		2		
Fraud Offenses	7	74	18		1		
Embezzlement		0	0		0		
Extortion/Blackmail		0	0		0		
Bribery		0 0			0		
Stolen Property Offenses	1	16	6		3		
Drug/Narcotic Violations	19	97	143		113		
Drug Equipment Violations	14		107		28		
Gambling Offenses			0		0		
Pornography/Obscene Material		4	1		0		
Prostitution Offenses		0	0		0		
Weapons Law Violations	9		5		3		
Animal Cruelty		1	0		0		
Total Group "A"	1,56	68	774		313		
	ſ			Arrest	ts		
Group "B" Arrests			Adult Juvenile				
Bad Checks			4				
Curfew/Loitering/Vagrancy Violations			0				
Disorderly Conduct			52				
DUI		155					
Drushesses							

Population:

46,502

0 

Drunkenness Family Offenses, Nonviolent Liquor Law Violations Peeping Tom Trespass of Real Property All Other Offenses Total Group "B"