### **BELLEVUE MARSHAL**

Offense Overview

Population: 2,441 County: Blaine

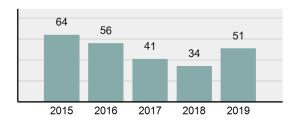
•	Offense Total	51
•	% change from 2018	50%
•	# of cleared offenses	30
•	Percent Cleared	58.82%
•	Group "A" Crime Rate per 100,000 population	2,089.31
•	Summary based reporting crime rate per 100,000 populated is calculated for other state crime comparisons only.	737.40

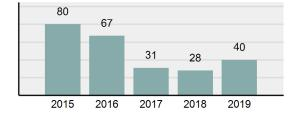
•	Offense Total	51
•	% change from 2018	50%
•	# of cleared offenses	30
•	Percent Cleared	58.82%
•	Group "A" Crime Rate per 100,000 population	2,089.31
•	Summary based reporting crime rate per 100,000 populated is calculated for other state crime comparisons only.	737.40
rest	Overview	

#### Arr

•	Arrest Total	40
•	% change from 2018	42.86%
•	Adult Arrest total	36
•	Juvenile Arrest total	4
•	Arrest Rate per 100,000 population	1,638.67

### Total Offenses - 5 year trend





	Offenses		Arrests	
Group "A" Offenses	# Reported	# Cleared	Adult	Juvenile
Murder	0	0	0	0
Negligent Manslaughter	0	0	0	0
Rape	1	0	0	0
Sodomy	0	0	0	0
Sexual Assault w/Obj	0	0	0	0
Fondling	1	1	1	0
Aggravated Assault	6	5	3	0
Simple Assault	7	6	5	0
Intimidation	1	0	0	0
Kidnapping	0	0	0	0
Incest	0	0	0	0
Statutory Rape	0	0	0	0
Human Trafficking, Commercial Sex Acts	0	0	0	0
Human Trafficking, Involuntary Servitude	0	0	0	0
Robbery	0	0	0	0
Burglary/Breaking and Entering	3	0	0	0
Larceny/Theft Offenses	8	4	4	0
Motor Vehicle Theft	0	0	0	0
Arson	0	0	0	0
Destruction Of Property	10	2	0	0
Counterfeiting/Forgery	1	0	0	0
Fraud Offenses	1	0	0	0
Embezzlement	0	0	0	0
Extortion/Blackmail	0	0	0	0
Bribery	0	0	0	0
Stolen Property Offenses	0	0	0	0
Drug/Narcotic Violations	7	7	5	3
Drug Equipment Violations	5	5	1	0
Gambling Offenses	0	0	0	0
Pornography/Obscene Material	0	0	0	0
Prostitution Offenses	0	0	0	0
Weapons Law Violations	0	0	0	0
Animal Cruelty	0	0	0	0
Total Group "A"	51	30	19	3

	Arrests	
Group "B" Arrests	Adult	Juvenile
Bad Checks	0	0
Curfew/Loitering/Vagrancy Violations	0	0
Disorderly Conduct	0	0
DUI	15	0
Drunkenness	0	0
Family Offenses, Nonviolent	0	0
Liquor Law Violations	0	0
Peeping Tom	0	0
Trespass of Real Property	0	0
All Other Offenses	2	1
Total Group "B"	17	1

## **HAILEY Police Department**

Population: 8,575 County: Blaine

Arrests

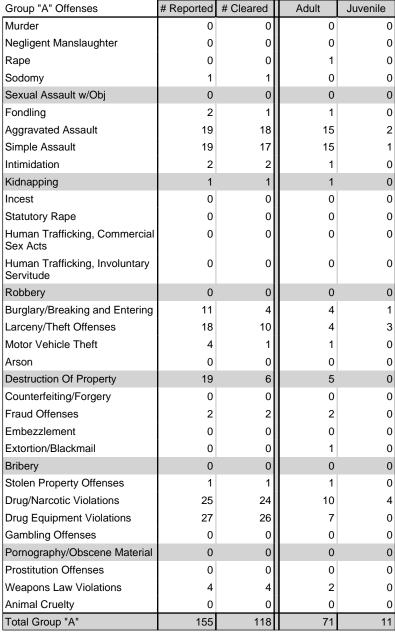
•	Offense Total	155
•	% change from 2018	12.32%
•	# of cleared offenses	118
•	Percent Cleared	76.13%
•	Group "A" Crime Rate per 100,000 population	1,807.58
•	Summary based reporting crime rate per 100,000 populated is calculated for other state crime comparisons only.	606.41

155	
.32%	
118	
.13%	
7.58	
06.41	
219	
.06%	
182	
37	

#### **Arrest Overview**

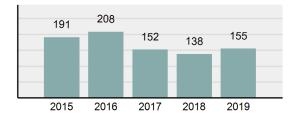
Offense Overview

•	Arrest Total	219
•	% change from 2018	14.06%
•	Adult Arrest total	182
•	Juvenile Arrest total	37
•	Arrest Rate per 100,000 population	2,553.94



Offenses

#### Total Offenses - 5 year trend



257	285				
		224	192	219	
2015	2016	2017	2018	2019	

	Arrests	
Group "B" Arrests	Adult	Juvenile
Bad Checks	1	0
Curfew/Loitering/Vagrancy Violations	0	0
Disorderly Conduct	3	0
DUI	48	1
Drunkenness	0	0
Family Offenses, Nonviolent	1	0
Liquor Law Violations	10	13
Peeping Tom	0	0
Trespass of Real Property	2	0
All Other Offenses	46	12
Total Group "B"	111	26

# **KETCHUM Police Department**

Population: 2,843 County: Blaine

•	Offense Total	64
•	% change from 2018	-25.58%
•	# of cleared offenses	37
•	Percent Cleared	57.81%
•	Group "A" Crime Rate per 100,000 population	2,251.14
•	Summary based reporting crime rate per 100,000 populated is calculated for other state crime comparisons only.	914.53

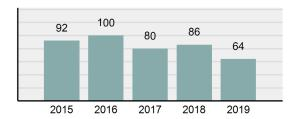
•	Percent Cleared	57.81%
•	Group "A" Crime Rate per 100,000 population	2,251.14
•	Summary based reporting crime rate per 100,000 populated is calculated for other state crime comparisons only.	914.53

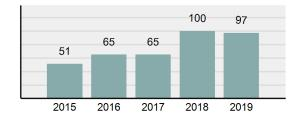
### **Arrest Overview**

Offense Overview

•	Arrest Total	97
•	% change from 2018	-3%
•	Adult Arrest total	96
•	Juvenile Arrest total	1
•	Arrest Rate per 100,000 population	3,411.89

## Total Offenses - 5 year trend





	Offenses		Arre	ests
Group "A" Offenses	# Reported	# Cleared	Adult	Juvenile
Murder	0	0	0	0
Negligent Manslaughter	0	0	0	0
Rape	1	1	0	0
Sodomy	0	0	0	0
Sexual Assault w/Obj	0	0	0	0
Fondling	0	0	0	0
Aggravated Assault	6	5	5	0
Simple Assault	16	11	3	0
Intimidation	1	1	1	0
Kidnapping	0	0	0	0
Incest	0	0	0	0
Statutory Rape	0	0	0	0
Human Trafficking, Commercial Sex Acts	0	0	0	0
Human Trafficking, Involuntary Servitude	0	0	0	0
Robbery	0	0	0	0
Burglary/Breaking and Entering	3	3	2	0
Larceny/Theft Offenses	15	4	0	0
Motor Vehicle Theft	1	0	0	0
Arson	0	0	0	0
Destruction Of Property	1	0	0	0
Counterfeiting/Forgery	0	0	0	0
Fraud Offenses	8	2	0	1
Embezzlement	0	0	0	0
Extortion/Blackmail	0	0	0	0
Bribery	0	0	0	0
Stolen Property Offenses	0	0	0	0
Drug/Narcotic Violations	7	6	5	0
Drug Equipment Violations	5	4	1	0
Gambling Offenses	0	0	0	0
Pornography/Obscene Material	0	0	0	0
Prostitution Offenses	0	0	0	0
Weapons Law Violations	0	0	0	0
Animal Cruelty	0	0	0	0
Total Group "A"	64	37	17	1

	Arrests		
Group "B" Arrests	Adult	Juvenile	
Bad Checks	0	0	
Curfew/Loitering/Vagrancy Violations	0	0	
Disorderly Conduct	2	0	
DUI	71	0	
Drunkenness	0	0	
Family Offenses, Nonviolent	0	0	
Liquor Law Violations	0	0	
Peeping Tom	0	0	
Trespass of Real Property	2	0	
All Other Offenses	4	0	
Total Group "B"	79	0	

# **SUN VALLEY Police Department**

Population: 1,482 County: Blaine

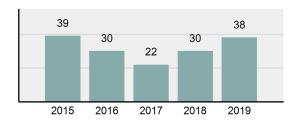
	0 0 10. 1.0	
•	Offense Total	38
•	% change from 2018	26.67%
•	# of cleared offenses	23
•	Percent Cleared	60.53%
•	Group "A" Crime Rate per 100,000 population	2,564.10
•	Summary based reporting crime rate per 100,000 populated is calculated for other state crime comparisons only.	607.29

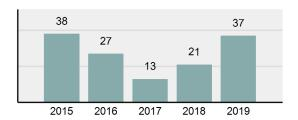
Arrest	

Offense Overview

•	Arrest Total	37
•	% change from 2018	76.19%
•	Adult Arrest total	33
•	Juvenile Arrest total	4
•	Arrest Rate per 100,000 population	2,496.63

## Total Offenses - 5 year trend





	Offenses		Arrests	
Group "A" Offenses	# Reported	# Cleared	Adult	Juvenile
Murder	0	0	0	0
Negligent Manslaughter	0	0	0	0
Rape	0	0	0	0
Sodomy	0	0	0	0
Sexual Assault w/Obj	0	0	0	0
Fondling	1	0	0	0
Aggravated Assault	1	1	2	0
Simple Assault	7	7	4	1
Intimidation	3	0	0	0
Kidnapping	0	0	0	0
Incest	0	0	0	0
Statutory Rape	0	0	0	0
Human Trafficking, Commercial Sex Acts	0	0	0	0
Human Trafficking, Involuntary Servitude	0	0	0	0
Robbery	0	0	0	0
Burglary/Breaking and Entering	0	0	0	0
Larceny/Theft Offenses	8	0	0	0
Motor Vehicle Theft	0	0	0	0
Arson	0	0	0	0
Destruction Of Property	0	0	0	0
Counterfeiting/Forgery	0	0	0	0
Fraud Offenses	4	1	0	0
Embezzlement	0	0	0	0
Extortion/Blackmail	0	0	0	0
Bribery	0	0	0	0
Stolen Property Offenses	0	0	0	0
Drug/Narcotic Violations	9	9	4	2
Drug Equipment Violations	5	5	0	1
Gambling Offenses	0	0	0	0
Pornography/Obscene Material	0	0	0	0
Prostitution Offenses	0	0	0	0
Weapons Law Violations	0	0	0	0
Animal Cruelty	0	0	0	0
Total Group "A"	38	23	10	4

	Arrests		
Group "B" Arrests	Adult	Juvenile	
Bad Checks	0	0	
Curfew/Loitering/Vagrancy Violations	0	0	
Disorderly Conduct	0	0	
DUI	20	0	
Drunkenness	0	0	
Family Offenses, Nonviolent	0	0	
Liquor Law Violations	1	0	
Peeping Tom	0	0	
Trespass of Real Property	0	0	
All Other Offenses	2	0	
Total Group "B"	23	0	

# **BLAINE County Sheriff's Office**

Population: 7,530 County: Blaine

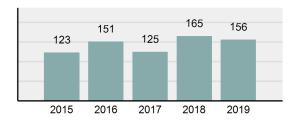
	0 0 101 11011	
•	Offense Total	156
•	% change from 2018	-5.45%
•	# of cleared offenses	113
•	Percent Cleared	72.44%
•	Group "A" Crime Rate per 100,000 population	2,071.71
•	Summary based reporting crime rate per 100,000 populated is calculated for other state crime comparisons only.	332.01

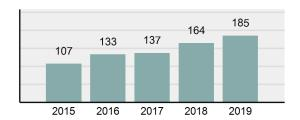
Arrest	Overview
Allest	CACIAICM

Offense Overview

•	Arrest Total	185
•	% change from 2018	12.8%
•	Adult Arrest total	181
•	Juvenile Arrest total	4
•	Arrest Rate per 100,000 population	2,456.84

## Total Offenses - 5 year trend





	Offenses		Arrests	
Group "A" Offenses	# Reported	# Cleared	Adult	Juvenile
Murder	0	0	0	0
Negligent Manslaughter	0	0	0	0
Rape	2	1	0	0
Sodomy	0	0	0	0
Sexual Assault w/Obj	0	0	0	0
Fondling	0	0	0	0
Aggravated Assault	3	3	4	0
Simple Assault	13	9	7	0
Intimidation	5	2	0	0
Kidnapping	0	0	0	0
Incest	0	0	0	0
Statutory Rape	0	0	0	0
Human Trafficking, Commercial Sex Acts	0	0	0	0
Human Trafficking, Involuntary Servitude	0	0	0	0
Robbery	0	0	0	0
Burglary/Breaking and Entering	7	2	1	0
Larceny/Theft Offenses	11	2	0	0
Motor Vehicle Theft	2	1	0	0
Arson	0	0	0	0
Destruction Of Property	11	2	1	0
Counterfeiting/Forgery	1	1	0	0
Fraud Offenses	8	0	1	0
Embezzlement	0	0	0	0
Extortion/Blackmail	0	0	0	0
Bribery	0	0	0	0
Stolen Property Offenses	1	1	1	0
Drug/Narcotic Violations	54	52	45	3
Drug Equipment Violations	38	37	8	0
Gambling Offenses	0	0	0	0
Pornography/Obscene Material	0	0	0	0
Prostitution Offenses	0	0	0	0
Weapons Law Violations	0	0	0	0
Animal Cruelty	0	0	0	0
Total Group "A"	156	113	68	3

	Arrests		
Group "B" Arrests	Adult	Juvenile	
Bad Checks	0	0	
Curfew/Loitering/Vagrancy Violations	0	0	
Disorderly Conduct	0	0	
DUI	51	1	
Drunkenness	0	0	
Family Offenses, Nonviolent	1	0	
Liquor Law Violations	2	0	
Peeping Tom	0	0	
Trespass of Real Property	0	0	
All Other Offenses	59	0	
Total Group "B"	113	1	

# **Blaine County Total**

Offense Overview

Population: 22,871 County: Blaine

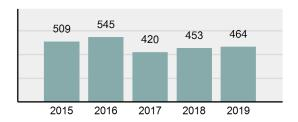
•	Offense Total	464
•	% change from 2018	2.43%
•	# of cleared offenses	321
•	Percent Cleared	69.18%
•	Group "A" Crime Rate per 100,000 population	2,028.77
•	Summary based reporting crime rate per 100,000 populated is calculated for other state crime comparisons only.	568.41

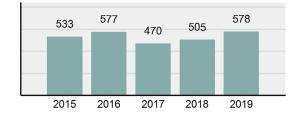
	1 Ordonic Ordanda	
•	Group "A" Crime Rate per 100,000 population	2,028.77
•	Summary based reporting crime rate per 100,000 populated is calculated for other state crime comparisons only.	568.41

#### **Arrest Overview**

•	Arrest Total	578
•	% change from 2018	14.46%
•	Adult Arrest total	528
•	Juvenile Arrest total	50
•	Arrest Rate per 100,000 population	2,527.22

## Total Offenses - 5 year trend





	Offenses		Arrests	
Group "A" Offenses	# Reported	# Cleared	Adult	Juvenile
Murder	0	0	0	0
Negligent Manslaughter	0	0	0	0
Rape	4	2	1	0
Sodomy	1	1	0	0
Sexual Assault w/Obj	0	0	0	0
Fondling	4	2	2	0
Aggravated Assault	35	32	29	2
Simple Assault	62	50	34	2
Intimidation	12	5	2	0
Kidnapping	1	1	1	0
Incest	0	0	0	0
Statutory Rape	0	0	0	0
Human Trafficking, Commercial Sex Acts	0	0	0	0
Human Trafficking, Involuntary Servitude	0	0	0	0
Robbery	0	0	0	0
Burglary/Breaking and Entering	24	9	7	1
Larceny/Theft Offenses	60	20	8	3
Motor Vehicle Theft	7	2	1	0
Arson	0	0	0	0
Destruction Of Property	41	10	6	0
Counterfeiting/Forgery	2	1	0	0
Fraud Offenses	23	5	3	1
Embezzlement	0	0	0	0
Extortion/Blackmail	0	0	1	0
Bribery	0	0	0	0
Stolen Property Offenses	2	2	2	0
Drug/Narcotic Violations	102	98	69	12
Drug Equipment Violations	80	77	17	1
Gambling Offenses	0	0	0	0
Pornography/Obscene Material	0	0	0	0
Prostitution Offenses	0	0	0	0
Weapons Law Violations	4	4	2	0
Animal Cruelty	0	0	0	0
Total Group "A"	464	321	185	22

	Arrests	
Group "B" Arrests	Adult	Juvenile
Bad Checks	1	0
Curfew/Loitering/Vagrancy Violations	0	0
Disorderly Conduct	5	0
DUI	205	2
Drunkenness	0	0
Family Offenses, Nonviolent	2	0
Liquor Law Violations	13	13
Peeping Tom	0	0
Trespass of Real Property	4	0
All Other Offenses	113	13
Total Group "B"	343	28