Agency 2020 Crime Report

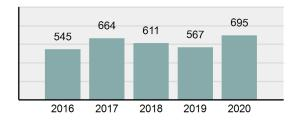
JEROME Police Department

•	Offense Total	695
•	% change from 2019	22.57%
•	# of cleared offenses	350
•	Percent Cleared	50.36%
•	Group "A" Crime Rate per 100,000 population	5,734.32
•	Summary based reporting crime rate per 100,000 populated is calculated for other state crime comparisons only.	2,054.46
Arrest	Overview	

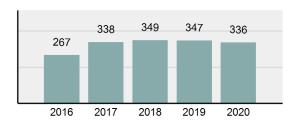
•	Arrest Total	336
•	% change from 2019	-3.17%
•	Adult Arrest total	271
•	Juvenile Arrest total	65

Arrest Rate per 100,000 2,772.28 • population

Total Offenses - 5 year trend



Total Arrests - 5 year trend



				12,120
	County:		Jerome	
	Offenses		Arre	sts
Group "A" Offenses	# Reported	# Cleared	Adult	Juvenile
Murder	0	0	0	(
Negligent Manslaughter	0	0	0	(
Rape	6	3	2	(
Sodomy	5	2	0	(
Sexual Assault w/Obj	3	2	0	(
Fondling	9	4	3	;
Aggravated Assault	48	31	21	4
Simple Assault	79	53	13	
Intimidation	15	8	1	:
Kidnapping	8	4	1	(
Incest	0	0	0	(
Statutory Rape	0	0	0	(
Human Trafficking, Commercial Sex Acts	0	0	0	(
Human Trafficking, Involuntary Servitude	0	0	0	
Robbery	2	2	0	
Burglary/Breaking and Entering	33	5	10	
Larceny/Theft Offenses	139	56	56	
Motor Vehicle Theft	20	9	1	
Arson	1	0	0	
Destruction Of Property	106	14	6	
Counterfeiting/Forgery	14	3	0	
Fraud Offenses	65	24	6	
Embezzlement	3	2	0	
Extortion/Blackmail	0	0	0	
Bribery	0	0	0	
Stolen Property Offenses	3	3	7	
Drug/Narcotic Violations	62	58	47	1
Drug Equipment Violations	66	63	28	
Gambling Offenses	0	0	0	
Pornography/Obscene Material	2	0	0	
Prostitution Offenses	0	0	0	
Weapons Law Violations	5	4	1	
Animal Cruelty	1	0	0	
Total Group "A"	695	350	203	5

Population:

12,120

	Arrests		
Group "B" Arrests	Adult	Juvenile	
Bad Checks	0	0	
Curfew/Loitering/Vagrancy Violations	0	0	
Disorderly Conduct	10	4	
DUI	35	0	
Drunkenness	1	0	
Family Offenses, Nonviolent	1	0	
Liquor Law Violations	2	1	
Peeping Tom	0	0	
Trespass of Real Property	3	1	
All Other Offenses	16	8	
Total Group "B"	68	14	

184

Agency 2020 Crime Report

JEROME County Sheriff's Office

Offense Overview

•	Offense Total	454
•	% change from 2019	12.94%
•	# of cleared offenses	265
•	Percent Cleared	58.37%
•	Group "A" Crime Rate per 100,000 population	3,573.68
•	Summary based reporting crime rate per 100,000 populated is calculated for other state crime comparisons only.	999.69

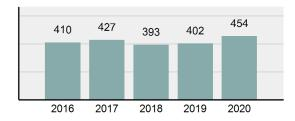
Arrest Overview

•	Arrest Total	372
•	% change from 2019	8.45%
•	Adult Arrest total	345

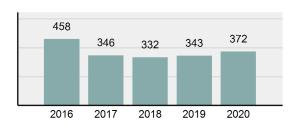
27

- Juvenile Arrest total
- Arrest Rate per 100,000 2,928.21
 population

Total Offenses - 5 year trend



Total Arrests - 5 year trend



	County:		Jerome	
	Offenses		Arrests	
Group "A" Offenses	# Reported	# Cleared	Adult	Juvenile
Murder	1	1	1	C
Negligent Manslaughter	0	0	0	C
Rape	6	4	1	C
Sodomy	0	0	0	C
Sexual Assault w/Obj	0	0	0	C
Fondling	7	7	3	(
Aggravated Assault	30	21	15	1
Simple Assault	63	31	22	1
Intimidation	2	2	1	C
Kidnapping	3	1	1	(
Incest	0	0	0	(
Statutory Rape	1	1	1	(
Human Trafficking, Commercial Sex Acts	0	0	0	(
Human Trafficking, Involuntary Servitude	0	0	0	(
Robbery	2	0	0	(
Burglary/Breaking and Entering	19	8	8	(
Larceny/Theft Offenses	51	10	3	(
Motor Vehicle Theft	16	0	0	(
Arson	2	0	0	(
Destruction Of Property	44	15	7	2
Counterfeiting/Forgery	6	2	2	(
Fraud Offenses	16	4	1	(
Embezzlement	0	0	0	(
Extortion/Blackmail	0	0	0	(
Bribery	0	0	0	(
Stolen Property Offenses	7	1	0	(
Drug/Narcotic Violations	84	74	62	6
Drug Equipment Violations	82	75	24	
Gambling Offenses	0	0	0	(
Pornography/Obscene Material	1	0	0	(
Prostitution Offenses	0	0	0	(
Weapons Law Violations	9	7	4	
Animal Cruelty	2	1	1	(
Total Group "A"	454	265	157	13

Population:

12,704

	Arrests		
Group "B" Arrests	Adult	Juvenile	
Bad Checks	0	0	
Curfew/Loitering/Vagrancy Violations	1	0	
Disorderly Conduct	5	0	
DUI	35	2	
Drunkenness	0	0	
Family Offenses, Nonviolent	0	0	
Liquor Law Violations	6	0	
Peeping Tom	0	0	
Trespass of Real Property	3	0	
All Other Offenses	138	12	
Total Group "B"	188	14	

Agency 2020 Crime Report

Je

Jero	me County Total				Population: County:		24,824 Jerome
Offens	e Overview			Offe	nses	Arre	ests
•	Offense Total	1,149	Group "A" Offenses	# Reported	# Cleared	Adult	Juvenile
		18.58%	Murder	1	1	1	0
•	% change from 2019	10.30%	Negligent Manslaughter	0	0	0	0
•	# of cleared offenses	615	Rape	12	7	3	0
•	Percent Cleared	53.52%	Sodomy	5	2	0	0
•	Group "A" Crime Rate per	4,628.59	Sexual Assault w/Obj	3	2	0	0
	100,000 population		Fondling	16	11	6	3
•	Summary based reporting	1,514.66	Aggravated Assault	78	52	36	5
	crime rate per 100,000		Simple Assault	142	84	35	8
	populated is calculated for other state crime		Intimidation	17	10	2	2
	comparisons only.		Kidnapping	11	5	2	0
			Incest	0	0	0	0
Arrest	Overview		Statutory Rape	1	1	1	0
•	Arrest Total	708	Human Trafficking, Commercial Sex Acts	0	0	0	0
•	% change from 2019	2.61%	Human Trafficking, Involuntary Servitude	0	0	0	0
•	Adult Arrest total	616	Robbery	4	2	0	0
•	Juvenile Arrest total	92	Burglary/Breaking and Entering	52	13	18	4
•	Arrest Rate per 100,000	2,852.08	Larceny/Theft Offenses	190	66	59	6
	population		Motor Vehicle Theft	36	9	1	0
			Arson	3	0	0	0
			Destruction Of Property	150	29	13	8
			Counterfeiting/Forgery	20	5	2	0
			Fraud Offenses	81	28	7	1
			Embezzlement	3	2	0	0
			Extortion/Blackmail	0	0	0	0
			Bribery	0	0	0	0
			Stolen Property Offenses	10	4	7	1
	Total Offenses - 5 ye	ar trend	Drug/Narcotic Violations	146	132	109	18
			Drug Equipment Violations	148	138	52	7
			Gambling Offenses	0	0	0	0
	955 ^{1,091} 1,004	1,149	Pornography/Obscene Material	3	0	0	0
			Prostitution Offenses	0	0	0	0
			Weapons Law Violations	14	11	5	1
			Animal Cruelty	3	1	1	0

Total Group "A"

	Arrests	
Group "B" Arrests	Adult	Juvenile
Bad Checks	0	0
Curfew/Loitering/Vagrancy Violations	1	0
Disorderly Conduct	15	4
DUI	70	2
Drunkenness	1	0
Family Offenses, Nonviolent	1	0
Liquor Law Violations	8	1
Peeping Tom	0	0
Trespass of Real Property	6	1
All Other Offenses	154	20
Total Group "B"	256	28

1,149

r

360

64

615

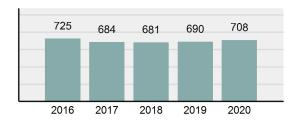
2018

2019

2020

2017

Total Arrests - 5 year trend



2016