Agency 2022 Crime Report

MOUNTAIN HOME Police Department

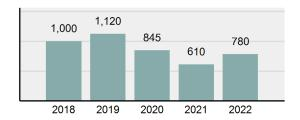
Population: 16,357 County: Elmore

Offense Overview		
•	Offense total	780
•	% change from 2021	27.87%
•	# of cleared offenses	333
•	Percent cleared	42.69%
•	Group "A" crime rate per 100,000 population	4,768.60
•	Summary-based reporting crime rate per 100,000 populated is calculated for other state crime comparisons only	1,253.29

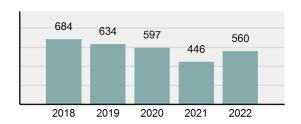
Arrest Overview

•	Arrest total	560
•	% change from 2021	25.56%
•	Adult arrest total	508
•	Juvenile arrest total	52
•	Arrest rate per 100,000 population	3,423.61

Total Offenses - 5 year trend



Total Arrests - 5 year trend



	Offenses		Arrests	
Group "A" Offenses	# Reported	# Cleared	Adult	Juvenile
Murder	0	0	0	0
Negligent Manslaughter	0	0	0	0
Rape	10	1	1	0
Sodomy	0	0	0	0
Sexual Assault w/Obj	0	0	1	0
Fondling	22	3	2	0
Aggravated Assault	33	24	22	0
Simple Assault	124	46	27	2
Intimidation	31	6	3	0
Kidnapping	1	1	0	0
Incest	0	0	0	0
Statutory Rape	0	0	0	0
Human Trafficking, Commercial Sex Acts	0	0	0	0
Human Trafficking, Involuntary Servitude	0	0	0	0
Robbery	0	0	0	0
Burglary/Breaking and Entering	21	4	4	0
Larceny/Theft Offenses	127	21	16	0
Motor Vehicle Theft	11	2	2	0
Arson	3	2	1	0
Destruction Of Property	71	5	4	0
Counterfeiting/Forgery	5	0	0	0
Fraud Offenses	48	2	0	0
Embezzlement	0	0	0	0
Extortion/Blackmail	1	0	0	0
Bribery	1	0	0	0
Stolen Property Offenses	1	1	1	0
Drug/Narcotic Violations	133	107	95	2
Drug Equipment Violations	114	98	15	1
Gambling Offenses	0	0	0	0
Pornography/Obscene Material	8	0	0	0
Prostitution Offenses	0	0	0	0
Weapons Law Violations	15	10	4	0
Animal Cruelty	0	0	0	0
Total Group "A"	780	333	198	5

	Arrests		
Group "B" Arrests	Adult	Juvenile	
Curfew/Loitering/Vagrancy Violations	0	0	
Disorderly Conduct	6	0	
DUI	70	0	
Family Offenses, Nonviolent	3	0	
Liquor Law Violations	3	1	
Trespass of Real Property	8	0	
All Other Offenses	220	46	
Total Group "B"	310	47	

Agency 2022 Crime Report

ELMORE County Sheriff's Office

Population: 12,381 County: Elmore

•	Offense total	150
•	% change from 2021	-3.23%
•	# of cleared offenses	79
•	Percent cleared	52.67%
•	Group "A" crime rate per 100,000 population	1,211.53
•	Summary-based reporting crime rate per 100,000 populated is calculated for other state crime comparisons only	436.15

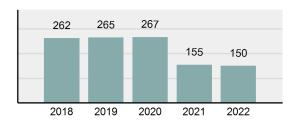
•	% change from 2021	-3.23%
•	# of cleared offenses	79
•	Percent cleared	52.67%
•	Group "A" crime rate per 100,000 population	1,211.53
•	Summary-based reporting crime rate per 100,000 populated is calculated for other state crime comparisons only	436.15

Arrest Overview

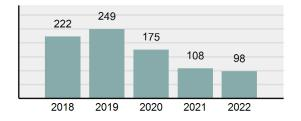
Offense Overview

•	Arrest total	98
•	% change from 2021	-9.26%
•	Adult arrest total	97
•	Juvenile arrest total	1
•	Arrest rate per 100,000 population	791.54

Total Offenses - 5 year trend



Total Arrests - 5 year trend



	Offenses		Arrests	
Group "A" Offenses	# Reported	# Cleared	Adult	Juvenile
Murder	0	0	1	0
Negligent Manslaughter	0	0	0	0
Rape	0	0	0	0
Sodomy	0	0	0	0
Sexual Assault w/Obj	0	0	0	0
Fondling	3	0	1	0
Aggravated Assault	30	20	10	0
Simple Assault	28	13	10	1
Intimidation	3	2	1	0
Kidnapping	4	2	1	0
Incest	0	0	0	0
Statutory Rape	1	0	0	0
Human Trafficking, Commercial Sex Acts	0	0	0	0
Human Trafficking, Involuntary Servitude	0	0	0	0
Robbery	0	0	0	0
Burglary/Breaking and Entering	5	0	0	0
Larceny/Theft Offenses	13	1	0	0
Motor Vehicle Theft	6	1	2	0
Arson	0	0	0	0
Destruction Of Property	2	0	0	0
Counterfeiting/Forgery	1	0	0	0
Fraud Offenses	4	0	0	0
Embezzlement	0	0	0	0
Extortion/Blackmail	0	0	0	0
Bribery	0	0	0	0
Stolen Property Offenses	1	1	1	0
Drug/Narcotic Violations	26	21	27	0
Drug Equipment Violations	19	15	1	0
Gambling Offenses	0	0	0	0
Pornography/Obscene Material	0	0	0	0
Prostitution Offenses	0	0	0	0
Weapons Law Violations	4	3	0	0
Animal Cruelty	0	0	0	0
Total Group "A"	150	79	55	1

	Arrests	
Group "B" Arrests	Adult	Juvenile
Curfew/Loitering/Vagrancy Violations	0	0
Disorderly Conduct	1	0
DUI	25	0
Family Offenses, Nonviolent	0	0
Liquor Law Violations	6	0
Trespass of Real Property	1	0
All Other Offenses	9	0
Total Group "B"	42	0

Agency 2022 Crime Report

Elmore County Total

Offense Overview

Population: 28,738 County: Elmore

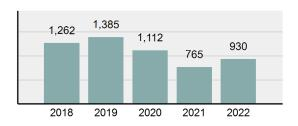
•	Offense total	930
•	% change from 2021	21.57%
•	# of cleared offenses	412
•	Percent cleared	44.3%
•	Group "A" crime rate per 100,000 population	3,236.13
•	Summary-based reporting crime rate per 100,000 populated is calculated for other state crime comparisons only	901.25

Offense total	930
% change from 2021	21.57%
# of cleared offenses	412
Percent cleared	44.3%
Group "A" crime rate per 100,000 population	3,236.13
Summary-based reporting crime rate per 100,000 populated is calculated for other state crime comparisons only	901.25
st Overview	
Arrest total	658

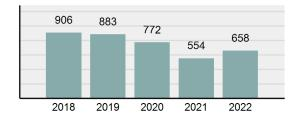
Arres

•	Arrest total	658
•	% change from 2021	18.77%
•	Adult arrest total	605
•	Juvenile arrest total	53
•	Arrest rate per 100,000 population	2,289.65

Total Offenses - 5 year trend



Total Arrests - 5 year trend



	Offenses		Arrests	
Group "A" Offenses	# Reported	# Cleared	Adult	Juvenile
Murder	0	0	1	0
Negligent Manslaughter	0	0	0	0
Rape	10	1	1	0
Sodomy	0	0	0	0
Sexual Assault w/Obj	0	0	1	0
Fondling	25	3	3	0
Aggravated Assault	63	44	32	0
Simple Assault	152	59	37	3
Intimidation	34	8	4	0
Kidnapping	5	3	1	0
Incest	0	0	0	0
Statutory Rape	1	0	0	0
Human Trafficking, Commercial Sex Acts	0	0	0	0
Human Trafficking, Involuntary Servitude	0	0	0	0
Robbery	0	0	0	0
Burglary/Breaking and Entering	26	4	4	0
Larceny/Theft Offenses	140	22	16	0
Motor Vehicle Theft	17	3	4	0
Arson	3	2	1	0
Destruction Of Property	73	5	4	0
Counterfeiting/Forgery	6	0	0	0
Fraud Offenses	52	2	0	0
Embezzlement	0	0	0	0
Extortion/Blackmail	1	0	0	0
Bribery	1	0	0	0
Stolen Property Offenses	2	2	2	0
Drug/Narcotic Violations	159	128	122	2
Drug Equipment Violations	133	113	16	1
Gambling Offenses	0	0	0	0
Pornography/Obscene Material	8	0	0	0
Prostitution Offenses	0	0	0	0
Weapons Law Violations	19	13	4	0
Animal Cruelty	0	0	0	0
Total Group "A"	930	412	253	6

	Arrests		
Group "B" Arrests	Adult	Juvenile	
Curfew/Loitering/Vagrancy Violations	0	0	
Disorderly Conduct	7	0	
DUI	95	0	
Family Offenses, Nonviolent	3	0	
Liquor Law Violations	9	1	
Trespass of Real Property	9	0	
All Other Offenses	229	46	
Total Group "B"	352	47	