COEUR D ALENE Police Department

Population: 57,061 County: Kootenai

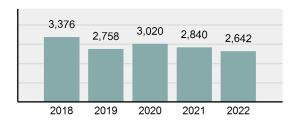
| • | Offense total | 2,642 |
|---|---|----------|
| • | % change from 2021 | -6.97% |
| • | # of cleared offenses | 1,697 |
| • | Percent cleared | 64.23% |
| • | Group "A" crime rate per 100,000 population | 4,630.13 |
| • | Summary-based reporting crime rate per 100,000 populated is calculated for other state crime comparisons only | 1,340.67 |

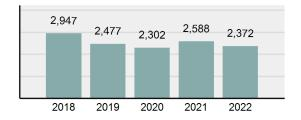
Arrest Overview

Offense Overview

| • | Arrest total | 2,372 |
|---|------------------------------------|----------|
| • | % change from 2021 | -8.35% |
| • | Adult arrest total | 2,023 |
| • | Juvenile arrest total | 349 |
| • | Arrest rate per 100,000 population | 4,156.95 |

Total Offenses - 5 year trend





| | Offenses | | Arrests | |
|--|------------|-----------|---------|----------|
| Group "A" Offenses | # Reported | # Cleared | Adult | Juvenile |
| Murder | 1 | 1 | 0 | 0 |
| Negligent Manslaughter | 0 | 0 | 0 | 0 |
| Rape | 42 | 24 | 7 | 3 |
| Sodomy | 7 | 5 | 1 | 0 |
| Sexual Assault w/Obj | 5 | 2 | 0 | 0 |
| Fondling | 26 | 12 | 4 | 3 |
| Aggravated Assault | 110 | 70 | 25 | 6 |
| Simple Assault | 578 | 457 | 202 | 53 |
| Intimidation | 62 | 37 | 14 | 2 |
| Kidnapping | 13 | 10 | 6 | 0 |
| Incest | 0 | 0 | 0 | 0 |
| Statutory Rape | 1 | 0 | 0 | 0 |
| Human Trafficking, Commercial Sex Acts | 0 | 0 | 0 | 0 |
| Human Trafficking, Involuntary Servitude | 0 | 0 | 0 | 0 |
| Robbery | 14 | 7 | 2 | 6 |
| Burglary/Breaking and Entering | 75 | 18 | 15 | 0 |
| Larceny/Theft Offenses | 478 | 161 | 104 | 22 |
| Motor Vehicle Theft | 36 | 14 | 5 | 0 |
| Arson | 9 | 3 | 1 | 3 |
| Destruction Of Property | 271 | 53 | 18 | 11 |
| Counterfeiting/Forgery | 24 | 11 | 4 | 0 |
| Fraud Offenses | 55 | 22 | 7 | 0 |
| Embezzlement | 11 | 5 | 2 | 1 |
| Extortion/Blackmail | 3 | 0 | 0 | 0 |
| Bribery | 0 | 0 | 0 | 0 |
| Stolen Property Offenses | 11 | 11 | 6 | 0 |
| Drug/Narcotic Violations | 396 | 384 | 315 | 33 |
| Drug Equipment Violations | 355 | 350 | 129 | 10 |
| Gambling Offenses | 0 | 0 | 0 | 0 |
| Pornography/Obscene Material | 8 | 2 | 0 | 0 |
| Prostitution Offenses | 1 | 1 | 0 | 0 |
| Weapons Law Violations | 42 | 33 | 12 | 13 |
| Animal Cruelty | 8 | 4 | 3 | 1 |
| Total Group "A" | 2,642 | 1,697 | 882 | 167 |

| | Arrests | | |
|--------------------------------------|---------|----------|--|
| Group "B" Arrests | Adult | Juvenile | |
| Curfew/Loitering/Vagrancy Violations | 0 | 0 | |
| Disorderly Conduct | 100 | 9 | |
| DUI | 357 | 3 | |
| Family Offenses, Nonviolent | 65 | 1 | |
| Liquor Law Violations | 67 | 16 | |
| Trespass of Real Property | 30 | 0 | |
| All Other Offenses | 522 | 153 | |
| Total Group "B" | 1,141 | 182 | |

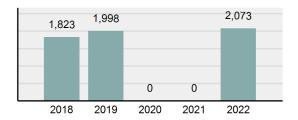
POST FALLS Police Department

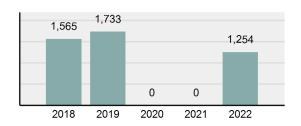
Population: 46,306 County: Kootenai

| Offense Overview | | | | |
|------------------|---|----------|--|--|
| • | Offense total | 2,073 | | |
| • | % change from 2021 | - | | |
| • | # of cleared offenses | 1,278 | | |
| • | Percent cleared | 61.65% | | |
| • | Group "A" crime rate per 100,000 population | 4,476.74 | | |
| • | Summary-based reporting crime rate per 100,000 populated is calculated for other state crime comparisons only | 1,252.54 | | |

| • | Arrest total | 1,254 |
|---|------------------------------------|----------|
| • | % change from 2021 | - |
| • | Adult arrest total | 1,058 |
| • | Juvenile arrest total | 196 |
| • | Arrest rate per 100,000 population | 2,708.07 |

Total Offenses - 5 year trend





| | Offenses | | Arrests | |
|---|------------|-----------|---------|----------|
| Group "A" Offenses | # Reported | # Cleared | Adult | Juvenile |
| Murder | 1 | 1 | 1 | 0 |
| Negligent Manslaughter | 0 | 0 | 0 | 0 |
| Rape | 5 | 3 | 0 | 0 |
| Sodomy | 1 | 1 | 1 | 0 |
| Sexual Assault w/Obj | 3 | 2 | 0 | 0 |
| Fondling | 19 | 14 | 7 | 3 |
| Aggravated Assault | 76 | 66 | 42 | 5 |
| Simple Assault | 295 | 242 | 68 | 33 |
| Intimidation | 20 | 10 | 7 | 0 |
| Kidnapping | 2 | 1 | 1 | 0 |
| Incest | 0 | 0 | 0 | 0 |
| Statutory Rape | 0 | 0 | 0 | 0 |
| Human Trafficking, Commercial Sex Acts | 0 | 0 | 0 | 0 |
| Human Trafficking, Involuntary Servitude | 0 | 0 | 0 | 0 |
| Robbery | 5 | 5 | 2 | 0 |
| Burglary/Breaking and Entering | 87 | 24 | 15 | 13 |
| Larceny/Theft Offenses | 368 | 126 | 94 | 15 |
| Motor Vehicle Theft | 38 | 10 | 4 | 0 |
| Arson | 0 | 0 | 0 | 0 |
| Destruction Of Property | 233 | 57 | 8 | 10 |
| Counterfeiting/Forgery | 7 | 4 | 2 | 0 |
| Fraud Offenses | 81 | 14 | 9 | 1 |
| Embezzlement | 1 | 1 | 0 | 0 |
| Extortion/Blackmail | 8 | 0 | 0 | 0 |
| Bribery | 0 | 0 | 0 | 0 |
| Stolen Property Offenses | 25 | 15 | 13 | 0 |
| Drug/Narcotic Violations | 359 | 314 | 290 | 34 |
| Drug Equipment Violations | 399 | 340 | 109 | 13 |
| Gambling Offenses | 0 | 0 | 0 | 0 |
| Pornography/Obscene Material | 7 | 2 | 2 | 0 |
| Prostitution Offenses | 0 | 0 | 0 | 0 |
| Weapons Law Violations | 22 | 19 | 5 | 3 |
| Animal Cruelty | 11 | 7 | 6 | 0 |
| Total Group "A" | 2,073 | 1,278 | 686 | 130 |

| | Arrests | | |
|--------------------------------------|---------|----------|--|
| Group "B" Arrests | Adult | Juvenile | |
| Curfew/Loitering/Vagrancy Violations | 0 | 12 | |
| Disorderly Conduct | 29 | 3 | |
| DUI | 115 | 0 | |
| Family Offenses, Nonviolent | 12 | 0 | |
| Liquor Law Violations | 7 | 5 | |
| Trespass of Real Property | 8 | 2 | |
| All Other Offenses | 201 | 44 | |
| Total Group "B" | 372 | 66 | |

RATHDRUM Police Department

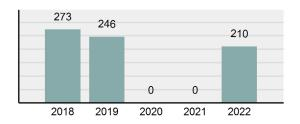
Population: 11,250 County: Kootenai

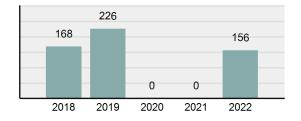
| Offense total | 210 |
|---|---|
| % change from 2021 | - |
| # of cleared offenses | 146 |
| Percent cleared | 69.52% |
| Group "A" crime rate per 100,000 population | 1,866.67 |
| Summary-based reporting crime rate per 100,000 populated is calculated for other state crime comparisons only | 622.22 |
| | % change from 2021 # of cleared offenses Percent cleared Group "A" crime rate per 100,000 population Summary-based reporting crime rate per 100,000 populated is calculated for other state crime |

Offense Overview

| • | Arrest total | 156 |
|---|------------------------------------|----------|
| • | % change from 2021 | - |
| • | Adult arrest total | 117 |
| • | Juvenile arrest total | 39 |
| • | Arrest rate per 100,000 population | 1,386.67 |

Total Offenses - 5 year trend





| | Offer | nses | Arre | ests |
|---|------------|-----------|-------|----------|
| Group "A" Offenses | # Reported | # Cleared | Adult | Juvenile |
| Murder | 0 | 0 | 0 | 0 |
| Negligent Manslaughter | 1 | 1 | 0 | 0 |
| Rape | 0 | 0 | 0 | 0 |
| Sodomy | 0 | 0 | 0 | 0 |
| Sexual Assault w/Obj | 0 | 0 | 0 | 0 |
| Fondling | 6 | 6 | 0 | 2 |
| Aggravated Assault | 11 | 11 | 4 | 1 |
| Simple Assault | 33 | 27 | 12 | 6 |
| Intimidation | 12 | 12 | 2 | 3 |
| Kidnapping | 0 | 0 | 0 | 0 |
| Incest | 0 | 0 | 0 | 0 |
| Statutory Rape | 0 | 0 | 0 | 0 |
| Human Trafficking, Commercial Sex Acts | 0 | 0 | 0 | 0 |
| Human Trafficking, Involuntary Servitude | 0 | 0 | 0 | 0 |
| Robbery | 0 | 0 | 0 | 0 |
| Burglary/Breaking and Entering | 11 | 3 | 0 | 4 |
| Larceny/Theft Offenses | 39 | 19 | 13 | 4 |
| Motor Vehicle Theft | 6 | 2 | 0 | 0 |
| Arson | 3 | 1 | 0 | 1 |
| Destruction Of Property | 20 | 9 | 2 | 4 |
| Counterfeiting/Forgery | 0 | 0 | 0 | 0 |
| Fraud Offenses | 7 | 2 | 2 | 0 |
| Embezzlement | 0 | 0 | 0 | 0 |
| Extortion/Blackmail | 0 | 0 | 0 | 0 |
| Bribery | 0 | 0 | 0 | 0 |
| Stolen Property Offenses | 0 | 0 | 0 | 0 |
| Drug/Narcotic Violations | 24 | 23 | 20 | 5 |
| Drug Equipment Violations | 26 | 21 | 5 | 1 |
| Gambling Offenses | 0 | 0 | 0 | 0 |
| Pornography/Obscene Material | 0 | 0 | 0 | 0 |
| Prostitution Offenses | 0 | 0 | 0 | 0 |
| Weapons Law Violations | 11 | 9 | 4 | 4 |
| Animal Cruelty | 0 | 0 | 0 | 0 |
| Total Group "A" | 210 | 146 | 64 | 35 |

| | Arrests | | |
|--------------------------------------|---------|----------|--|
| Group "B" Arrests | Adult | Juvenile | |
| Curfew/Loitering/Vagrancy Violations | 0 | 0 | |
| Disorderly Conduct | 1 | 1 | |
| DUI | 29 | 0 | |
| Family Offenses, Nonviolent | 1 | 0 | |
| Liquor Law Violations | 2 | 2 | |
| Trespass of Real Property | 0 | 0 | |
| All Other Offenses | 20 | 1 | |
| Total Group "B" | 53 | 4 | |

SPIRIT LAKE Police Department

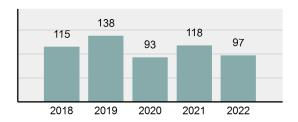
Population: 2,578 County: Kootenai

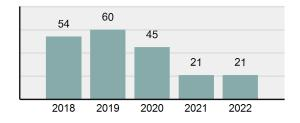
| Offense Overview | | | |
|------------------|---|----------|--|
| • | Offense total | 97 | |
| • | % change from 2021 | -17.8% | |
| • | # of cleared offenses | 12 | |
| • | Percent cleared | 12.37% | |
| • | Group "A" crime rate per 100,000 population | 3,762.61 | |
| • | Summary-based reporting crime rate per 100,000 populated is calculated for other state crime comparisons only | 1,008.53 | |

| Arrest | Overview |
|--------|----------|
| Allest | CACIAICM |

| • | Arrest total | 21 |
|---|------------------------------------|--------|
| • | % change from 2021 | 0% |
| • | Adult arrest total | 20 |
| • | Juvenile arrest total | 1 |
| • | Arrest rate per 100,000 population | 814.58 |

Total Offenses - 5 year trend





| | Offer | nses | Arre | ests |
|---|------------|-----------|-------|----------|
| Group "A" Offenses | # Reported | # Cleared | Adult | Juvenile |
| Murder | 0 | 0 | 0 | 0 |
| Negligent Manslaughter | 0 | 0 | 0 | 0 |
| Rape | 1 | 0 | 0 | 0 |
| Sodomy | 0 | 0 | 0 | 0 |
| Sexual Assault w/Obj | 0 | 0 | 0 | 0 |
| Fondling | 1 | 0 | 0 | 0 |
| Aggravated Assault | 2 | 1 | 2 | 0 |
| Simple Assault | 29 | 8 | 0 | 0 |
| Intimidation | 7 | 0 | 0 | 0 |
| Kidnapping | 0 | 0 | 0 | 0 |
| Incest | 0 | 0 | 0 | 0 |
| Statutory Rape | 0 | 0 | 0 | 0 |
| Human Trafficking, Commercial Sex Acts | 0 | 0 | 0 | 0 |
| Human Trafficking, Involuntary Servitude | 0 | 0 | 0 | 0 |
| Robbery | 0 | 0 | 0 | 0 |
| Burglary/Breaking and Entering | 6 | 0 | 0 | 0 |
| Larceny/Theft Offenses | 15 | 0 | 0 | 0 |
| Motor Vehicle Theft | 1 | 0 | 0 | 0 |
| Arson | 1 | 0 | 0 | 0 |
| Destruction Of Property | 16 | 1 | 1 | 0 |
| Counterfeiting/Forgery | 0 | 0 | 0 | 0 |
| Fraud Offenses | 0 | 0 | 0 | 0 |
| Embezzlement | 0 | 0 | 0 | 0 |
| Extortion/Blackmail | 0 | 0 | 0 | 0 |
| Bribery | 0 | 0 | 0 | 0 |
| Stolen Property Offenses | 0 | 0 | 0 | 0 |
| Drug/Narcotic Violations | 7 | 0 | 0 | 0 |
| Drug Equipment Violations | 7 | 0 | 0 | 0 |
| Gambling Offenses | 0 | 0 | 0 | 0 |
| Pornography/Obscene Material | 0 | 0 | 0 | 0 |
| Prostitution Offenses | 0 | 0 | 0 | 0 |
| Weapons Law Violations | 4 | 2 | 2 | 0 |
| Animal Cruelty | 0 | 0 | 0 | 0 |
| Total Group "A" | 97 | 12 | 5 | 0 |

| | Arrests | | |
|--------------------------------------|---------|----------|--|
| Group "B" Arrests | Adult | Juvenile | |
| Curfew/Loitering/Vagrancy Violations | 0 | 0 | |
| Disorderly Conduct | 2 | 0 | |
| DUI | 5 | 0 | |
| Family Offenses, Nonviolent | 1 | 0 | |
| Liquor Law Violations | 0 | 1 | |
| Trespass of Real Property | 0 | 0 | |
| All Other Offenses | 7 | 0 | |
| Total Group "B" | 15 | 1 | |

KOOTENAI County Sheriff's Office

Population: 68,425 County: Kootenai

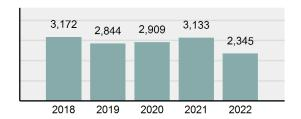
| • | Offense total | 2,345 |
|---|---|----------|
| • | % change from 2021 | -25.15% |
| • | # of cleared offenses | 1,384 |
| • | Percent cleared | 59.02% |
| • | Group "A" crime rate per 100,000 population | 3,427.11 |
| • | Summary-based reporting crime rate per 100,000 populated is calculated for other state crime comparisons only | 989.40 |

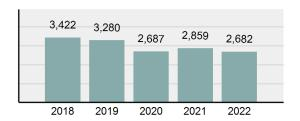
| Arrest | Overview |
|--------|----------|

Offense Overview

| • | Arrest total | 2,682 |
|---|------------------------------------|----------|
| • | % change from 2021 | -6.19% |
| • | Adult arrest total | 2,578 |
| • | Juvenile arrest total | 104 |
| • | Arrest rate per 100,000 population | 3,919.62 |

Total Offenses - 5 year trend





| | Offenses | | Arrests | |
|--|------------|-----------|---------|----------|
| Group "A" Offenses | # Reported | # Cleared | Adult | Juvenile |
| Murder | 3 | 1 | 0 | 0 |
| Negligent Manslaughter | 1 | 0 | 0 | 0 |
| Rape | 15 | 9 | 2 | 0 |
| Sodomy | 1 | 0 | 0 | 0 |
| Sexual Assault w/Obj | 0 | 0 | 0 | 0 |
| Fondling | 44 | 23 | 5 | 1 |
| Aggravated Assault | 120 | 95 | 32 | 0 |
| Simple Assault | 344 | 268 | 103 | 11 |
| Intimidation | 20 | 17 | 9 | 0 |
| Kidnapping | 11 | 8 | 1 | 0 |
| Incest | 2 | 0 | 0 | 0 |
| Statutory Rape | 4 | 1 | 1 | 0 |
| Human Trafficking, Commercial Sex Acts | 1 | 1 | 0 | 0 |
| Human Trafficking, Involuntary Servitude | 0 | 0 | 0 | 0 |
| Robbery | 3 | 1 | 0 | 0 |
| Burglary/Breaking and Entering | 94 | 24 | 13 | 5 |
| Larceny/Theft Offenses | 385 | 116 | 78 | 10 |
| Motor Vehicle Theft | 49 | 8 | 0 | 0 |
| Arson | 8 | 3 | 1 | 0 |
| Destruction Of Property | 199 | 68 | 13 | 9 |
| Counterfeiting/Forgery | 15 | 6 | 1 | 0 |
| Fraud Offenses | 37 | 5 | 1 | 0 |
| Embezzlement | 1 | 0 | 0 | 0 |
| Extortion/Blackmail | 4 | 2 | 0 | 0 |
| Bribery | 1 | 1 | 0 | 0 |
| Stolen Property Offenses | 7 | 5 | 5 | 0 |
| Drug/Narcotic Violations | 445 | 337 | 318 | 6 |
| Drug Equipment Violations | 475 | 354 | 101 | 6 |
| Gambling Offenses | 0 | 0 | 0 | 0 |
| Pornography/Obscene Material | 9 | 3 | 1 | 1 |
| Prostitution Offenses | 1 | 1 | 2 | 0 |
| Weapons Law Violations | 38 | 23 | 12 | 1 |
| Animal Cruelty | 8 | 4 | 0 | 0 |
| Total Group "A" | 2,345 | 1,384 | 699 | 50 |

| | Arrests | | |
|--------------------------------------|---------|----------|--|
| Group "B" Arrests | Adult | Juvenile | |
| Curfew/Loitering/Vagrancy Violations | 0 | 1 | |
| Disorderly Conduct | 48 | 7 | |
| DUI | 269 | 3 | |
| Family Offenses, Nonviolent | 31 | 0 | |
| Liquor Law Violations | 23 | 3 | |
| Trespass of Real Property | 8 | 0 | |
| All Other Offenses | 1,500 | 40 | |
| Total Group "B" | 1,879 | 54 | |

Kootenai County Total

Offense Overview

Population: 185,620 County: Kootenai

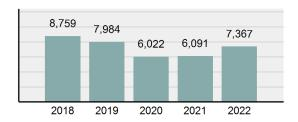
| | 0 0 10 110 11 | |
|---|---|----------|
| • | Offense total | 7,367 |
| • | % change from 2021 | 20.95% |
| • | # of cleared offenses | 4,517 |
| • | Percent cleared | 61.31% |
| • | Group "A" crime rate per 100,000 population | 3,968.86 |
| • | Summary-based reporting crime rate per 100,000 populated is calculated for other state crime comparisons only | 1,141.04 |

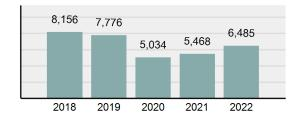
| I | 7,367 |
|--|----------|
| om 2021 | 20.95% |
| offenses | 4,517 |
| red | 61.31% |
| ime rate per ulation | 3,968.86 |
| ased reporting er 100,000 calculated for rime s only | 1,141.04 |

Arrest Overview

| • | Arrest total | 6,485 |
|---|------------------------------------|----------|
| • | % change from 2021 | 18.6% |
| • | Adult arrest total | 5,796 |
| • | Juvenile arrest total | 689 |
| • | Arrest rate per 100,000 population | 3,493.70 |

Total Offenses - 5 year trend





| | Offenses | | Arrests | |
|--|------------|-----------|---------|----------|
| Group "A" Offenses | # Reported | # Cleared | Adult | Juvenile |
| Murder | 5 | 3 | 1 | 0 |
| Negligent Manslaughter | 2 | 1 | 0 | 0 |
| Rape | 63 | 36 | 9 | 3 |
| Sodomy | 9 | 6 | 2 | 0 |
| Sexual Assault w/Obj | 8 | 4 | 0 | 0 |
| Fondling | 96 | 55 | 16 | 9 |
| Aggravated Assault | 319 | 243 | 105 | 12 |
| Simple Assault | 1,279 | 1,002 | 385 | 103 |
| Intimidation | 121 | 76 | 32 | 5 |
| Kidnapping | 26 | 19 | 8 | 0 |
| Incest | 2 | 0 | 0 | 0 |
| Statutory Rape | 5 | 1 | 1 | 0 |
| Human Trafficking, Commercial Sex Acts | 1 | 1 | 0 | 0 |
| Human Trafficking, Involuntary Servitude | 0 | 0 | 0 | 0 |
| Robbery | 22 | 13 | 4 | 6 |
| Burglary/Breaking and Entering | 273 | 69 | 43 | 22 |
| Larceny/Theft Offenses | 1,285 | 422 | 289 | 51 |
| Motor Vehicle Theft | 130 | 34 | 9 | 0 |
| Arson | 21 | 7 | 2 | 4 |
| Destruction Of Property | 739 | 188 | 42 | 34 |
| Counterfeiting/Forgery | 46 | 21 | 7 | 0 |
| Fraud Offenses | 180 | 43 | 19 | 1 |
| Embezzlement | 13 | 6 | 2 | 1 |
| Extortion/Blackmail | 15 | 2 | 0 | 0 |
| Bribery | 1 | 1 | 0 | 0 |
| Stolen Property Offenses | 43 | 31 | 24 | 0 |
| Drug/Narcotic Violations | 1,231 | 1,058 | 943 | 78 |
| Drug Equipment Violations | 1,262 | 1,065 | 344 | 30 |
| Gambling Offenses | 0 | 0 | 0 | 0 |
| Pornography/Obscene Material | 24 | 7 | 3 | 1 |
| Prostitution Offenses | 2 | 2 | 2 | 0 |
| Weapons Law Violations | 117 | 86 | 35 | 21 |
| Animal Cruelty | 27 | 15 | 9 | 1 |
| Total Group "A" | 7,367 | 4,517 | 2,336 | 382 |

| | Arrests | | |
|--------------------------------------|---------|----------|--|
| Group "B" Arrests | Adult | Juvenile | |
| Curfew/Loitering/Vagrancy Violations | 0 | 13 | |
| Disorderly Conduct | 180 | 20 | |
| DUI | 775 | 6 | |
| Family Offenses, Nonviolent | 110 | 1 | |
| Liquor Law Violations | 99 | 27 | |
| Trespass of Real Property | 46 | 2 | |
| All Other Offenses | 2,250 | 238 | |
| Total Group "B" | 3,460 | 307 | |