Agency 2022 Crime Report

MOSCOW Police Department

Population: 26,240 County: Latah

| Offense total | 758 |
|---|---|
| % change from 2021 | -20.63% |
| # of cleared offenses | 265 |
| Percent cleared | 34.96% |
| Group "A" crime rate per 100,000 population | 2,888.72 |
| Summary-based reporting crime rate per 100,000 populated is calculated for other state crime comparisons only | 1,398.63 |
| | % change from 2021 # of cleared offenses Percent cleared Group "A" crime rate per 100,000 population Summary-based reporting crime rate per 100,000 populated is calculated for other state crime |

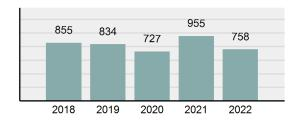
| Arrest | Overview | |
|--------|----------|--|

population

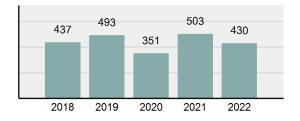
Offense Overview

| • | Arrest total | 430 |
|---|-------------------------|----------|
| • | % change from 2021 | -14.51% |
| • | Adult arrest total | 428 |
| • | Juvenile arrest total | 2 |
| • | Arrest rate per 100,000 | 1,638.72 |

Total Offenses - 5 year trend



Total Arrests - 5 year trend



| | Offenses | | Arrests | |
|---|------------|-----------|---------|----------|
| Group "A" Offenses | # Reported | # Cleared | Adult | Juvenile |
| Murder | 4 | 4 | 1 | 0 |
| Negligent Manslaughter | 0 | 0 | 0 | 0 |
| Rape | 2 | 0 | 0 | 0 |
| Sodomy | 0 | 0 | 0 | 0 |
| Sexual Assault w/Obj | 2 | 0 | 0 | 0 |
| Fondling | 0 | 0 | 0 | 0 |
| Aggravated Assault | 16 | 5 | 3 | 0 |
| Simple Assault | 66 | 33 | 29 | 0 |
| Intimidation | 0 | 0 | 0 | 0 |
| Kidnapping | 0 | 0 | 0 | 0 |
| Incest | 0 | 0 | 0 | 0 |
| Statutory Rape | 1 | 0 | 0 | 0 |
| Human Trafficking, Commercial Sex Acts | 0 | 0 | 0 | 0 |
| Human Trafficking, Involuntary Servitude | 0 | 0 | 0 | 0 |
| Robbery | 0 | 0 | 0 | 0 |
| Burglary/Breaking and Entering | 60 | 25 | 32 | 0 |
| Larceny/Theft Offenses | 272 | 61 | 63 | 0 |
| Motor Vehicle Theft | 10 | 0 | 0 | 0 |
| Arson | 3 | 0 | 0 | 0 |
| Destruction Of Property | 118 | 13 | 11 | 0 |
| Counterfeiting/Forgery | 9 | 0 | 0 | 0 |
| Fraud Offenses | 46 | 1 | 0 | 0 |
| Embezzlement | 0 | 0 | 0 | 0 |
| Extortion/Blackmail | 3 | 0 | 0 | 0 |
| Bribery | 0 | 0 | 0 | 0 |
| Stolen Property Offenses | 0 | 0 | 0 | 0 |
| Drug/Narcotic Violations | 77 | 66 | 72 | 0 |
| Drug Equipment Violations | 62 | 54 | 16 | 0 |
| Gambling Offenses | 0 | 0 | 0 | 0 |
| Pornography/Obscene Material | 1 | 0 | 0 | 0 |
| Prostitution Offenses | 0 | 0 | 0 | 0 |
| Weapons Law Violations | 5 | 2 | 2 | 0 |
| Animal Cruelty | 1 | 1 | 1 | 0 |
| Total Group "A" | 758 | 265 | 230 | 0 |

| | Arrests | | |
|--------------------------------------|---------|----------|--|
| Group "B" Arrests | Adult | Juvenile | |
| Curfew/Loitering/Vagrancy Violations | 2 | 0 | |
| Disorderly Conduct | 10 | 0 | |
| DUI | 65 | 0 | |
| Family Offenses, Nonviolent | 4 | 0 | |
| Liquor Law Violations | 69 | 2 | |
| Trespass of Real Property | 1 | 0 | |
| All Other Offenses | 47 | 0 | |
| Total Group "B" | 198 | 2 | |

Agency 2022 Crime Report

LATAH County Sheriff's Office

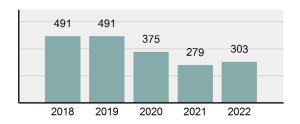
Population: 14,435 County: Latah

| Offense Overview | | | |
|------------------|---|----------|--|
| • | Offense total | 303 | |
| • | % change from 2021 | 8.6% | |
| • | # of cleared offenses | 126 | |
| • | Percent cleared | 41.58% | |
| • | Group "A" crime rate per 100,000 population | 2,099.06 | |
| • | Summary-based reporting crime rate per 100,000 populated is calculated for other state crime comparisons only | 741.25 | |

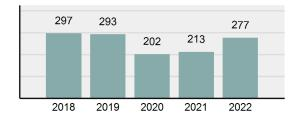
Arrest Overview

| • | Arrest total | 277 |
|---|------------------------------------|----------|
| • | % change from 2021 | 30.05% |
| • | Adult arrest total | 269 |
| • | Juvenile arrest total | 8 |
| • | Arrest rate per 100,000 population | 1,918.95 |

Total Offenses - 5 year trend



Total Arrests - 5 year trend



| | Offenses | | Arrests | |
|--|------------|-----------|---------|----------|
| Group "A" Offenses | # Reported | # Cleared | Adult | Juvenile |
| Murder | 0 | 0 | 0 | 0 |
| Negligent Manslaughter | 0 | 0 | 0 | 0 |
| Rape | 9 | 3 | 2 | 0 |
| Sodomy | 1 | 0 | 0 | 0 |
| Sexual Assault w/Obj | 1 | 0 | 0 | 0 |
| Fondling | 11 | 4 | 0 | 0 |
| Aggravated Assault | 17 | 13 | 9 | 0 |
| Simple Assault | 60 | 40 | 17 | 1 |
| Intimidation | 3 | 2 | 1 | 0 |
| Kidnapping | 0 | 0 | 0 | 0 |
| Incest | 0 | 0 | 0 | 0 |
| Statutory Rape | o | 0 | 0 | 0 |
| Human Trafficking, Commercial Sex Acts | 0 | 0 | 0 | 0 |
| Human Trafficking, Involuntary Servitude | 0 | 0 | 0 | 0 |
| Robbery | 0 | 0 | 0 | 0 |
| Burglary/Breaking and Entering | 25 | 4 | 3 | 1 |
| Larceny/Theft Offenses | 52 | 5 | 4 | 0 |
| Motor Vehicle Theft | 4 | 0 | 0 | 0 |
| Arson | 0 | 0 | 0 | 0 |
| Destruction Of Property | 31 | 12 | 4 | 3 |
| Counterfeiting/Forgery | 2 | 1 | 0 | 0 |
| Fraud Offenses | 22 | 0 | 0 | 0 |
| Embezzlement | 3 | 1 | 0 | 0 |
| Extortion/Blackmail | 1 | 0 | 0 | 0 |
| Bribery | 0 | 0 | 0 | 0 |
| Stolen Property Offenses | 6 | 1 | 0 | 0 |
| Drug/Narcotic Violations | 24 | 18 | 17 | 0 |
| Drug Equipment Violations | 25 | 20 | 4 | 1 |
| Gambling Offenses | 0 | 0 | 0 | 0 |
| Pornography/Obscene Material | 4 | 2 | 1 | 0 |
| Prostitution Offenses | 0 | 0 | 0 | 0 |
| Weapons Law Violations | 2 | 0 | 0 | 0 |
| Animal Cruelty | 0 | 0 | 0 | 0 |
| Total Group "A" | 303 | 126 | 62 | 6 |

| | Arrests | | |
|--------------------------------------|---------|----------|--|
| Group "B" Arrests | Adult | Juvenile | |
| Curfew/Loitering/Vagrancy Violations | 0 | 0 | |
| Disorderly Conduct | 8 | 0 | |
| DUI | 40 | 0 | |
| Family Offenses, Nonviolent | 2 | 0 | |
| Liquor Law Violations | 2 | 0 | |
| Trespass of Real Property | 0 | 0 | |
| All Other Offenses | 155 | 2 | |
| Total Group "B" | 207 | 2 | |

Agency 2022 Crime Report

Latah County Total

Offense Overview

Population: 40,675 County: Latah

Arrests

Offenses

| • | Offense total | 1,061 |
|---|---|----------|
| • | % change from 2021 | -14.02% |
| • | # of cleared offenses | 391 |
| • | Percent cleared | 36.85% |
| • | Group "A" crime rate per 100,000 population | 2,608.48 |
| • | Summary-based reporting crime rate per 100,000 populated is calculated for other state crime comparisons only | 1,165.33 |

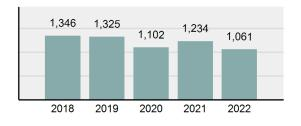
| 1 | G |
|----------|----------|
| | M |
| % | Ne |
| 1 | Ra |
| % | Sc |
| 8 | Se |
| | Fo |
| 3 | Αç |
| | Si |
| | In |
| | Ki |
| | In |
| | St |
| 7 | Hi Se |
| % | Hi Se |
| 7 | R |
| 0 | Ві |
| - | ء ا |

| Group "A" Offenses | # Reported | # Cleared | Adult | Juvenile |
|--|------------|-----------|-------|----------|
| Murder | 4 | 4 | 1 | 0 |
| Negligent Manslaughter | 0 | 0 | 0 | 0 |
| Rape | 11 | 3 | 2 | 0 |
| Sodomy | 1 | 0 | 0 | 0 |
| Sexual Assault w/Obj | 3 | 0 | 0 | 0 |
| Fondling | 11 | 4 | 0 | 0 |
| Aggravated Assault | 33 | 18 | 12 | 0 |
| Simple Assault | 126 | 73 | 46 | 1 |
| Intimidation | 3 | 2 | 1 | 0 |
| Kidnapping | 0 | 0 | 0 | 0 |
| Incest | 0 | 0 | 0 | 0 |
| Statutory Rape | 1 | 0 | 0 | 0 |
| Human Trafficking, Commercial Sex Acts | 0 | 0 | 0 | 0 |
| Human Trafficking, Involuntary Servitude | 0 | 0 | 0 | 0 |
| Robbery | 0 | 0 | 0 | 0 |
| Burglary/Breaking and Entering | 85 | 29 | 35 | 1 |
| Larceny/Theft Offenses | 324 | 66 | 67 | 0 |
| Motor Vehicle Theft | 14 | 0 | 0 | 0 |
| Arson | 3 | 0 | 0 | 0 |
| Destruction Of Property | 149 | 25 | 15 | 3 |
| Counterfeiting/Forgery | 11 | 1 | 0 | 0 |
| Fraud Offenses | 68 | 1 | 0 | 0 |
| Embezzlement | 3 | 1 | 0 | 0 |
| Extortion/Blackmail | 4 | 0 | 0 | 0 |
| Bribery | 0 | 0 | 0 | 0 |
| Stolen Property Offenses | 6 | 1 | 0 | 0 |
| Drug/Narcotic Violations | 101 | 84 | 89 | 0 |
| Drug Equipment Violations | 87 | 74 | 20 | 1 |
| Gambling Offenses | 0 | 0 | 0 | 0 |
| Pornography/Obscene Material | 5 | 2 | 1 | 0 |
| Prostitution Offenses | 0 | 0 | 0 | 0 |
| Weapons Law Violations | 7 | 2 | 2 | 0 |
| Animal Cruelty | 1 | 1 | 1 | 0 |
| Total Group "A" | 1,061 | 391 | 292 | 6 |

Arrest Overview

| • | Arrest total | 707 |
|---|------------------------------------|----------|
| • | % change from 2021 | -1.26% |
| • | Adult arrest total | 697 |
| • | Juvenile arrest total | 10 |
| • | Arrest rate per 100,000 population | 1,738.17 |

Total Offenses - 5 year trend



Total Arrests - 5 year trend

| 734 | 786 | | 716 | 707 | |
|------|------|------|------|------|--|
| | | 553 | | | |
| | | | | | |
| | | | | | |
| 2018 | 2019 | 2020 | 2021 | 2022 | |

| | Arrests | | |
|--------------------------------------|---------|----------|--|
| Group "B" Arrests | Adult | Juvenile | |
| Curfew/Loitering/Vagrancy Violations | 2 | 0 | |
| Disorderly Conduct | 18 | 0 | |
| DUI | 105 | 0 | |
| Family Offenses, Nonviolent | 6 | 0 | |
| Liquor Law Violations | 71 | 2 | |
| Trespass of Real Property | 1 | 0 | |
| All Other Offenses | 202 | 2 | |
| Total Group "B" | 405 | 4 | |