Agency 2022 Crime Report

MCCALL Police Department

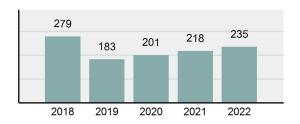
Population: 4,007 County: Valley

Offense Overview		
•	Offense total	235
•	% change from 2021	7.8%
•	# of cleared offenses	92
•	Percent cleared	39.15%
•	Group "A" crime rate per 100,000 population	5,864.74
•	Summary-based reporting crime rate per 100,000 populated is calculated for other state crime comparisons only	1,622.16

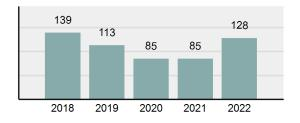
Arrest	Overview

•	Arrest total	128
•	% change from 2021	50.59%
•	Adult arrest total	114
•	Juvenile arrest total	14
•	Arrest rate per 100,000 population	3,194.41

Total Offenses - 5 year trend



Total Arrests - 5 year trend



	Offenses		Arrests	
Group "A" Offenses	# Reported	# Cleared	Adult	Juvenile
Murder	0	0	0	0
Negligent Manslaughter	0	0	0	0
Rape	2	2	2	0
Sodomy	0	0	0	0
Sexual Assault w/Obj	0	0	0	0
Fondling	8	3	1	0
Aggravated Assault	9	3	0	1
Simple Assault	33	14	11	1
Intimidation	9	0	0	0
Kidnapping	4	2	0	0
Incest	0	0	0	0
Statutory Rape	0	0	0	0
Human Trafficking, Commercial Sex Acts	0	0	0	0
Human Trafficking, Involuntary Servitude	0	0	0	0
Robbery	0	0	0	0
Burglary/Breaking and Entering	8	3	1	3
Larceny/Theft Offenses	39	10	3	1
Motor Vehicle Theft	7	1	0	0
Arson	0	0	0	0
Destruction Of Property	22	5	2	0
Counterfeiting/Forgery	1	0	0	0
Fraud Offenses	25	1	0	1
Embezzlement	0	0	0	0
Extortion/Blackmail	2	0	0	0
Bribery	0	0	0	0
Stolen Property Offenses	3	0	0	0
Drug/Narcotic Violations	28	21	19	1
Drug Equipment Violations	24	17	2	1
Gambling Offenses	0	0	0	0
Pornography/Obscene Material	1	1	0	0
Prostitution Offenses	0	0	0	0
Weapons Law Violations	9	8	2	2
Animal Cruelty	1	1	1	0
Total Group "A"	235	92	44	11

	Arrests	
Group "B" Arrests	Adult	Juvenile
Curfew/Loitering/Vagrancy Violations	0	0
Disorderly Conduct	1	0
DUI	59	1
Family Offenses, Nonviolent	1	0
Liquor Law Violations	3	0
Trespass of Real Property	4	0
All Other Offenses	2	2
Total Group "B"	70	3

Agency 2022 Crime Report

VALLEY County Sheriff's Office

Population: 8,542 County: Valley

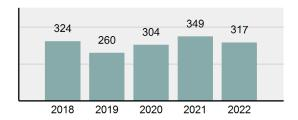
•	Offense total	317
•	% change from 2021	-9.17%
•	# of cleared offenses	68
•	Percent cleared	21.45%
•	Group "A" crime rate per 100,000 population	3,711.07
•	Summary-based reporting crime rate per 100,000 populated is calculated for other state crime comparisons only	1,041.91

Arrest	Overview
Allest	CACIAICM

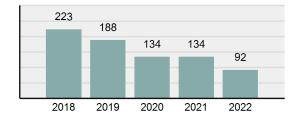
Offense Overview

•	Arrest total	92
•	% change from 2021	-31.34%
•	Adult arrest total	92
•	Juvenile arrest total	0
•	Arrest rate per 100,000 population	1,077.03

Total Offenses - 5 year trend



Total Arrests - 5 year trend



	Offenses		Arrests	
Group "A" Offenses	# Reported	# Cleared	Adult	Juvenile
Murder	0	0	0	0
Negligent Manslaughter	0	0	0	0
Rape	3	0	0	0
Sodomy	0	0	0	0
Sexual Assault w/Obj	2	0	0	0
Fondling	10	3	1	0
Aggravated Assault	22	4	5	0
Simple Assault	84	21	11	0
Intimidation	21	7	1	0
Kidnapping	1	0	0	0
Incest	0	0	0	0
Statutory Rape	0	0	0	0
Human Trafficking, Commercial Sex Acts	0	0	0	0
Human Trafficking, Involuntary Servitude	0	0	0	0
Robbery	0	0	0	0
Burglary/Breaking and Entering	13	0	1	0
Larceny/Theft Offenses	44	3	1	0
Motor Vehicle Theft	6	0	0	0
Arson	1	0	0	0
Destruction Of Property	34	3	1	0
Counterfeiting/Forgery	1	1	0	0
Fraud Offenses	35	1	2	0
Embezzlement	0	0	0	0
Extortion/Blackmail	1	0	0	0
Bribery	0	0	0	0
Stolen Property Offenses	1	0	0	0
Drug/Narcotic Violations	14	11	9	0
Drug Equipment Violations	13	10	2	0
Gambling Offenses	0	0	0	0
Pornography/Obscene Material	2	0	0	0
Prostitution Offenses	0	0	0	0
Weapons Law Violations	7	4	3	0
Animal Cruelty	2	0	0	0
Total Group "A"	317	68	37	0

	Arrests	
Group "B" Arrests	Adult	Juvenile
Curfew/Loitering/Vagrancy Violations	0	0
Disorderly Conduct	2	0
DUI	46	0
Family Offenses, Nonviolent	0	0
Liquor Law Violations	5	0
Trespass of Real Property	1	0
All Other Offenses	1	0
Total Group "B"	55	0

Agency 2022 Crime Report

Valley County Total

Offense Overview

Population: 12,549 County: Valley

Offense total	552
% change from 2021	-2.65%
# of cleared offenses	160
Percent cleared	28.99%
Group "A" crime rate per 100,000 population	4,398.76
Summary-based reporting crime rate per 100,000 populated is calculated for other state crime comparisons only	1,227.19
	% change from 2021 # of cleared offenses Percent cleared Group "A" crime rate per 100,000 population Summary-based reporting crime rate per 100,000 populated is calculated for other state crime

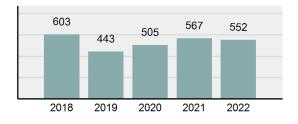
552	
65%	
160	
99%	
8.76	
7.19	
220	

Arrest Overview

•	Arrest total	220
•	% change from 2021	0.46%
•	Adult arrest total	206
•	Juvenile arrest total	14
•	Arrest rate per 100,000 population	1,753.13

Offenses Arrests # Reported # Cleared Group "A" Offenses Adult Juvenile Murder Negligent Manslaughter Rape Sodomy Sexual Assault w/Obj Fondling Aggravated Assault Simple Assault Intimidation Kidnapping Incest Statutory Rape Human Trafficking, Commercial Sex Acts Human Trafficking, Involuntary Servitude Robbery Burglary/Breaking and Entering Larceny/Theft Offenses Motor Vehicle Theft Arson **Destruction Of Property** Counterfeiting/Forgery Fraud Offenses Embezzlement Extortion/Blackmail Bribery Stolen Property Offenses Drug/Narcotic Violations Drug Equipment Violations Gambling Offenses Pornography/Obscene Material **Prostitution Offenses** Weapons Law Violations **Animal Cruelty** Total Group "A"

Total Offenses - 5 year trend



	7 111 0010		
Group "B" Arrests	Adult	Juvenile	
Curfew/Loitering/Vagrancy Violations	0	0	
Disorderly Conduct	3	0	
DUI	105	1	
Family Offenses, Nonviolent	1	0	
Liquor Law Violations	8	0	
Trespass of Real Property	5	0	
All Other Offenses	3	2	

Arrests

Total Arrests - 5 year trend

362					
	301	219	219	220	
		219	219	220	
2018	2019	2020	2021	2022	

Total Group "B"