BLACKFOOT Police Department

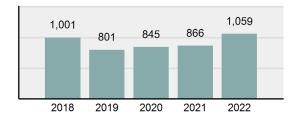
Offense Overview

| • | Offense total | 1,059 |
|--------|---|----------|
| • | % change from 2021 | 22.29% |
| • | # of cleared offenses | 544 |
| • | Percent cleared | 51.37% |
| • | Group "A" crime rate per 100,000 population | 8,514.92 |
| • | Summary-based reporting crime rate per 100,000 populated is calculated for other state crime comparisons only | 2,637.29 |
| Arrest | Overview | |

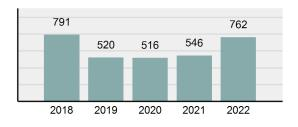
| • | Arrest total | 762 |
|---|-------------------------|----------|
| • | % change from 2021 | 39.56% |
| • | Adult arrest total | 600 |
| • | Juvenile arrest total | 162 |
| • | Arrest rate per 100.000 | 6,126.88 |

Arrest rate per 100,000
population

Total Offenses - 5 year trend



Total Arrests - 5 year trend



| | (| County: | Bingham | |
|---|------------|-----------|---------|----------|
| | Offenses | | Arrests | |
| Group "A" Offenses | # Reported | # Cleared | Adult | Juvenile |
| Murder | 1 | 1 | 1 | 0 |
| Negligent Manslaughter | 0 | 0 | 0 | 0 |
| Rape | 5 | 2 | 1 | 0 |
| Sodomy | 0 | 0 | 0 | 0 |
| Sexual Assault w/Obj | 0 | 0 | 0 | 0 |
| Fondling | 14 | 1 | 1 | 0 |
| Aggravated Assault | 36 | 34 | 20 | 2 |
| Simple Assault | 161 | 94 | 41 | 13 |
| Intimidation | 16 | 8 | 1 | 6 |
| Kidnapping | 1 | 1 | 1 | 0 |
| Incest | 0 | 0 | 0 | 0 |
| Statutory Rape | 1 | 0 | 0 | 0 |
| Human Trafficking, Commercial Sex Acts | 0 | 0 | 0 | C |
| Human Trafficking, Involuntary Servitude | 0 | 0 | 0 | C |
| Robbery | 1 | 0 | 0 | C |
| Burglary/Breaking and Entering | 96 | 32 | 23 | 19 |
| Larceny/Theft Offenses | 163 | 46 | 17 | 25 |
| Motor Vehicle Theft | 22 | 8 | 2 | C |
| Arson | 4 | 2 | 2 | C |
| Destruction Of Property | 172 | 38 | 13 | 18 |
| Counterfeiting/Forgery | 7 | 1 | 1 | C |
| Fraud Offenses | 22 | 3 | 0 | C |
| Embezzlement | 0 | 0 | 0 | C |
| Extortion/Blackmail | 1 | 0 | 0 | C |
| Bribery | 0 | 0 | 0 | C |
| Stolen Property Offenses | 4 | 3 | 1 | C |
| Drug/Narcotic Violations | 166 | 136 | 116 | 13 |
| Drug Equipment Violations | 152 | 127 | 33 | 6 |
| Gambling Offenses | 0 | 0 | 0 | C |
| Pornography/Obscene Material | 1 | 0 | 0 | C |
| Prostitution Offenses | 0 | 0 | 0 | C |
| Weapons Law Violations | 13 | 7 | 3 | C |
| Animal Cruelty | 0 | 0 | 0 | 0 |
| Total Group "A" | 1,059 | 544 | 277 | 102 |

Population:

12,437

| | Arrests | |
|--------------------------------------|---------|----------|
| Group "B" Arrests | Adult | Juvenile |
| Curfew/Loitering/Vagrancy Violations | 0 | 0 |
| Disorderly Conduct | 25 | 12 |
| DUI | 85 | 1 |
| Family Offenses, Nonviolent | 3 | 0 |
| Liquor Law Violations | 10 | 0 |
| Trespass of Real Property | 4 | 0 |
| All Other Offenses | 196 | 47 |
| Total Group "B" | 323 | 60 |

•

SHELLEY Police Department

| Offens | se Overview | |
|--------|---------------|--|
| • | Offense total | |

| • | Offense total | 139 |
|---|---|---------------|
| • | % change from 2021 | -2.11% |
| • | # of cleared offenses | 52 |
| • | Percent cleared | 37.41% |
| • | Group "A" crime rate per 100,000 population | 2,656.73 |
| • | Summary-based reporting | 917.43 |

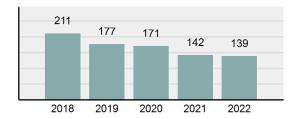
crime rate per 100,000 populated is calculated for other state crime comparisons only

Arrest Overview

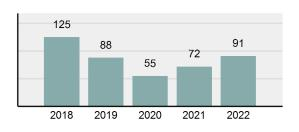
| • | Arrest total | 91 |
|---|-------------------------|----------|
| • | % change from 2021 | 26.39% |
| • | Adult arrest total | 77 |
| • | Juvenile arrest total | 14 |
| • | Arrest rate per 100.000 | 1,739.30 |

Arrest rate per 100,000
population

Total Offenses - 5 year trend



Total Arrests - 5 year trend



| | | County: | | Bingham |
|---|---------------------|-----------|-------|----------|
| ſ | | - | A | • |
| | Offer # Demented | | Arre | |
| Group "A" Offenses Murder | # Reported | # Cleared | Adult | Juvenile |
| | 0 | 0 | 0 | C |
| Negligent Manslaughter | 0 | 0 | 0 | C |
| Rape | 1 | 0 | 0 | C |
| Sodomy | 0 | 0 | 0 | C |
| Sexual Assault w/Obj | 0 | 0 | 0 | (|
| Fondling | 3 | 0 | 0 | (|
| Aggravated Assault | 3 | 1 | 1 | (|
| Simple Assault | 18 | 5 | 1 | (|
| ntimidation | 1 | 0 | 0 | (|
| Kidnapping | 0 | 0 | 0 | (|
| ncest | 0 | 0 | 0 | (|
| Statutory Rape | 0 | 0 | 0 | (|
| Human Trafficking, Commercial Sex Acts | 0 | 0 | 0 | (|
| Human Trafficking, Involuntary Servitude | 0 | 0 | 0 | (|
| Robbery | 0 | 0 | 0 | (|
| Burglary/Breaking and Entering | 11 | 3 | 2 | 3 |
| _arceny/Theft Offenses | 29 | 8 | 3 | 1 |
| Notor Vehicle Theft | 4 | 0 | 0 | (|
| Arson | 0 | 0 | 0 | (|
| Destruction Of Property | 20 | 2 | 2 | (|
| Counterfeiting/Forgery | 2 | 0 | 0 | (|
| Fraud Offenses | 9 | 0 | 0 | (|
| Embezzlement | 0 | 0 | 0 | (|
| Extortion/Blackmail | 0 | 0 | 0 | (|
| Bribery | 0 | 0 | 0 | (|
| Stolen Property Offenses | 1 | 0 | 0 | (|
| Drug/Narcotic Violations | 20 | 18 | 16 | 2 |
| Drug Equipment Violations | 17 | 15 | 2 | (|
| Gambling Offenses | 0 | 0 | 0 | (|
| Pornography/Obscene Material | 0 | 0 | 0 | (|
| Prostitution Offenses | 0 | 0 | 0 | (|
| Weapons Law Violations | 0 | 0 | 0 | (|
| Animal Cruelty | 0 | 0 | 0 | (|
| | 139 | 52 | | 6 |

Population:

5,232

| | Arrests | | |
|--------------------------------------|---------|----------|--|
| Group "B" Arrests | Adult | Juvenile | |
| Curfew/Loitering/Vagrancy Violations | 0 | 0 | |
| Disorderly Conduct | 0 | 4 | |
| DUI | 27 | 0 | |
| Family Offenses, Nonviolent | 0 | 0 | |
| Liquor Law Violations | 2 | 0 | |
| Trespass of Real Property | 1 | 0 | |
| All Other Offenses | 20 | 4 | |
| Total Group "B" | 50 | 8 | |

BINGHAM County Sheriff's Office

Offense Overview

| Offens | se Overview | |
|--------|---|----------|
| • | Offense total | 502 |
| • | % change from 2021 | -31.89% |
| • | # of cleared offenses | 279 |
| • | Percent cleared | 55.58% |
| • | Group "A" crime rate per 100,000 population | 1,588.51 |
| • | Summary-based reporting crime rate per 100,000 populated is calculated for other state crime comparisons only | 522.12 |
| Arrest | Overview | |

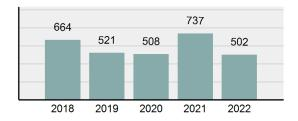
| • | Arrest total | 562 |
|---|--------------------|-------|
| • | % change from 2021 | 2.18% |
| • | Adult arrest total | 500 |

62

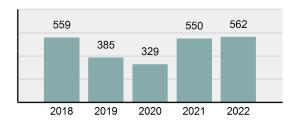
1,778.37

- Juvenile arrest total •
- Arrest rate per 100,000 population

Total Offenses - 5 year trend



Total Arrests - 5 year trend



| | | County: | | Bingham |
|--|------------|-----------|---------|----------|
| | | - | A | - |
| Crown #A# Offensee | Offenses | | Arre | Juvenile |
| Group "A" Offenses | # Reported | # Cleared | Adult | |
| Murder | 0 | 0 | 0 | 0 |
| Negligent Manslaughter | 0 | 0 | 0 | 0 |
| Rape | 4 | 2 | 1 | 0 |
| Sodomy Sexual Assault w/Obj | 0 | 0 | 0 | 0 |
| • | 22 | 9 | 3 | 0 |
| Fondling | 17 | 9 13 | 10 | 0 |
| Aggravated Assault | 70 | 46 | | 6 |
| Simple Assault Intimidation | 70 | 40 | 15 3 | 1 |
| | | | | 0 |
| Kidnapping Incest | 2 | 2 0 | 2 | 0 |
| | 0 | | 0 | - |
| Statutory Rape | | 0 | | 0 |
| Human Trafficking, Commercial Sex Acts | 0 | 0 | 0 | 0 |
| Human Trafficking, Involuntary Servitude | 0 | 0 | 0 | C |
| Robbery | 0 | 0 | 0 | 0 |
| Burglary/Breaking and Entering | 38 | 10 | 5 | 10 |
| Larceny/Theft Offenses | 82 | 17 | 9 | 12 |
| Motor Vehicle Theft | 23 | 12 | 2 | 4 |
| Arson | 1 | 1 | 0 | C |
| Destruction Of Property | 55 | 20 | 11 | 3 |
| Counterfeiting/Forgery | 2 | 1 | 0 | C |
| Fraud Offenses | 13 | 0 | 0 | C |
| Embezzlement | 0 | 0 | 0 | C |
| Extortion/Blackmail | 0 | 0 | 0 | 0 |
| Bribery | 0 | 0 | 0 | 0 |
| Stolen Property Offenses | 4 | 3 | 2 | 1 |
| Drug/Narcotic Violations | 87 | 78 | 81 | 2 |
| Drug Equipment Violations | 67 | 58 | 6 | 0 |
| Gambling Offenses | 0 | 0 | 0 | 0 |
| Pornography/Obscene Material | 2 | 0 | 0 | 0 |
| Prostitution Offenses | 0 | 0 | 0 | 0 |
| Weapons Law Violations | 6 | 2 | 2 | 0 |
| Animal Cruelty | 0 | 0 | 0 | 0 |
| Total Group "A" | 502 | 279 | 152 | 39 |

Population:

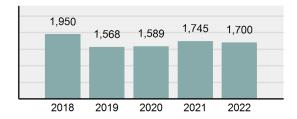
31,602

| | Arrests | | |
|--------------------------------------|---------|----------|--|
| Group "B" Arrests | Adult | Juvenile | |
| Curfew/Loitering/Vagrancy Violations | 0 | 0 | |
| Disorderly Conduct | 13 | 7 | |
| DUI | 115 | 1 | |
| Family Offenses, Nonviolent | 1 | 0 | |
| Liquor Law Violations | 8 | 1 | |
| Trespass of Real Property | 7 | 3 | |
| All Other Offenses | 204 | 11 | |
| Total Group "B" | 348 | 23 | |

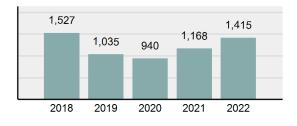
Bingham County Total

| Bingham County Total | | | (| County: | | Bing |
|--|----------|--|------------|-----------|-------|------|
| Offense Overview | | | Offe | nses | Arre | ests |
| Offense total | 1,700 | Group "A" Offenses | # Reported | # Cleared | Adult | Juv |
| | | Murder | 1 | 1 | 1 | |
| % change from 2021 | -2.58% | Negligent Manslaughter | 0 | 0 | 0 | |
| # of cleared offenses | 875 | Rape | 10 | 4 | 2 | |
| Percent cleared | 51.47% | Sodomy | 0 | 0 | 0 | |
| Group "A" crime rate per | 3,450.31 | Sexual Assault w/Obj | 0 | 0 | 0 | |
| 100,000 population | | Fondling | 39 | 10 | 4 | |
| Summary-based reporting | 1,098.01 | Aggravated Assault | 56 | 48 | 31 | |
| crime rate per 100,000 | | Simple Assault | 249 | 145 | 57 | |
| populated is calculated for other state crime | | Intimidation | 24 | 13 | 4 | |
| comparisons only | | Kidnapping | 3 | 3 | 3 | |
| | | Incest | 0 | 0 | 0 | |
| Arrest Overview | | Statutory Rape | 1 | 0 | 0 | |
| Arrest total | 1,415 | Human Trafficking, Commercial Sex Acts | 0 | 0 | 0 | |
| % change from 2021 | 21.15% | Human Trafficking, Involuntary Servitude | 0 | 0 | 0 | |
| Adult arrest total | 1,177 | Robbery | 1 | 0 | 0 | |
| Juvenile arrest total | 238 | Burglary/Breaking and Entering | 145 | 45 | 30 | |
| Arrest rate per 100,000 | 2,871.87 | Larceny/Theft Offenses | 274 | 71 | 29 | |
| population | | Motor Vehicle Theft | 49 | 20 | 4 | |
| | | Arson | 5 | 3 | 2 | |
| | | Destruction Of Property | 247 | 60 | 26 | |

Total Offenses - 5 year trend



Total Arrests - 5 year trend



| ronunng | 55 | 10 | - T | U |
|---|---------|-----|-----|-----|
| Aggravated Assault | 56 | 48 | 31 | 2 |
| Simple Assault | 249 | 145 | 57 | 19 |
| Intimidation | 24 | 13 | 4 | 7 |
| Kidnapping | 3 | 3 | 3 | 0 |
| Incest | 0 | 0 | 0 | 0 |
| Statutory Rape | 1 | 0 | 0 | 0 |
| Human Trafficking, Commercial Sex Acts | 0 | 0 | 0 | 0 |
| Human Trafficking, Involuntary Servitude | 0 | 0 | 0 | 0 |
| Robbery | 1 | 0 | 0 | 0 |
| Burglary/Breaking and Entering | 145 | 45 | 30 | 32 |
| Larceny/Theft Offenses | 274 | 71 | 29 | 38 |
| Motor Vehicle Theft | 49 | 20 | 4 | 4 |
| Arson | 5 | 3 | 2 | 0 |
| Destruction Of Property | 247 | 60 | 26 | 21 |
| Counterfeiting/Forgery | 11 | 2 | 1 | 0 |
| Fraud Offenses | 44 | 3 | 0 | 0 |
| Embezzlement | 0 | 0 | 0 | 0 |
| Extortion/Blackmail | 1 | 0 | 0 | 0 |
| Bribery | 0 | 0 | 0 | 0 |
| Stolen Property Offenses | 9 | 6 | 3 | 1 |
| Drug/Narcotic Violations | 273 | 232 | 213 | 17 |
| Drug Equipment Violations | 236 | 200 | 41 | 6 |
| Gambling Offenses | 0 | 0 | 0 | 0 |
| Pornography/Obscene Material | 3 | 0 | 0 | 0 |
| Prostitution Offenses | 0 | 0 | 0 | 0 |
| Weapons Law Violations | 19 | 9 | 5 | 0 |
| Animal Cruelty | 0 | 0 | 0 | 0 |
| Total Group "A" | 1,700 | 875 | 456 | 147 |
| | Arrests | | | |

Population:

| Allesis | | |
|---------|---|--|
| Adult | Juvenile | |
| 0 | 0 | |
| 38 | 23 | |
| 227 | 2 | |
| 4 | 0 | |
| 20 | 1 | |
| 12 | 3 | |
| 420 | 62 | |
| 721 | 91 | |
| | Adult 0 38 227 4 20 12 420 | |

49,271

Bingham

Juvenile

0

0

0

0 0

0