# Agency 2020 Crime Report

**IDAHO FALLS Police Department** 

#### **Offense Overview**

onena		
•	Offense Total	3,466
•	% change from 2019	12.86%
•	# of cleared offenses	1,343
•	Percent Cleared	38.75%
•	Group "A" Crime Rate per 100,000 population	5,461.97
•	Summary based reporting crime rate per 100,000 populated is calculated for other state crime comparisons only.	2,344.89
Arrest	Overview	

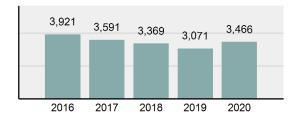
•	Arrest Total	1,668
•	% change from 2019	-17.87%
•	Adult Arrest total	1,473
•	Juvenile Arrest total	195

2,628.55

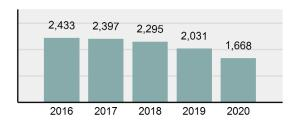
Arrest Rate per 100,000

population

### Total Offenses - 5 year trend



Total Arrests - 5 year trend



Offee orted 2 1 31 2 3 3 7 1 2 3 6 8 4 3 3 5 6 8 4 3 3 0 2 0 0 0 18 3 30 7 39 126		Arree Adult 1 1 1 1 0 0 0 1 1 96 93 17 11 0 0 0 0 0 0 0 0 0 0 0 0 0 0 0 0 0	3onneville ests Juvenile 0 0 0 0 0 0 0 4 23 5 0 0 0 0 0 0 0 0 0 0 0 0 0
orted 2 1 31 2 3 7 1 2 3 6 8 4 3 3 0 2 0 0 0 1 8 3 30 7 39	# Cleared 2 1 6 0 1 1 52 181 34 24 0 0 0 0 0 0 0 0 8 59	Adult 1 1 1 1 0 0 0 1 96 93 17 11 0 0 0 0 0 0 0 0 0 0 0 0 0 0 0 0 0	Juvenile 0 0 0 0 0 0 4 23 5 0 0 0 0 0 0 0 0 0 0 0 0 0 0 0 0 0 0
2 1 31 2 3 3 5 6 8 4 3 3 5 6 8 4 3 3 0 2 0 0 0 0 18 3 30 7 39	2 1 6 0 152 181 34 24 0 0 0 0 0 0 8 59	1 1 1 0 0 0 1 96 93 17 11 0 0 0 0 0 0 0 4	
1 31 2 3 3 71 236 356 84 335 0 2 0 0 0 0 18 330 739	1 6 0 152 181 34 24 0 0 0 0 0 0 8 8 59	1 1 0 0 1 96 93 17 11 0 0 0 0 0 0	
31 2 3 71 236 356 84 333 0 2 0 0 0 18 3300 739	6 0 1 1 52 181 34 24 0 0 0 0 0 0 8 8 59	1 0 1 96 93 17 11 0 0 0 0 0 0	
2 3 71 236 84 333 0 2 0 0 0 18 330 739	0 1 152 181 34 24 0 0 0 0 0 8 8 59	0 0 1 96 93 17 11 0 0 0 0 0	
3 71 236 356 84 333 0 2 0 0 0 0 18 330 739	1 6 152 181 34 24 0 0 0 0 0 8 59	0 1 96 93 17 11 0 0 0 0 0	
71 236 356 84 33 0 2 0 0 0 18 330 739	6 152 181 34 24 0 0 0 0 0 8 8 59	1 96 93 17 11 0 0 0 0 0	
236 356 84 33 0 2 0 0 0 18 330 739	152 181 34 24 0 0 0 0 0 8 8 59	96 93 17 11 0 0 0 0 0	
356 84 33 0 2 0 0 0 18 330 739	181 34 24 0 0 0 0 8 59	93 17 11 0 0 0 0 0	
84 33 0 2 0 0 18 330 739	34 24 0 0 0 0 8 59	17 11 0 0 0 0 0	
33 0 2 0 0 18 330 739	24 0 0 0 0 8 59	11 0 0 0 0 4	
0 2 0 18 330 739	0 0 0 8 59	0 0 0 0 4	((
2 0 18 330 739	0 0 8 59	0 0 0 4	(
0 0 18 330 739	0 0 8 59	0 0 4	(
0 18 330 739	0 8 59	0	(
18 330 739	8 59	4	(
330 739	59		
739		34	:
	166		
126	100	128	18
	16	7	:
6	2	2	4
503	81	32	1;
33	7	6	
176	24	9	;
3	0	0	(
1	0	0	(
0	0	0	(
17	8	6	(
311	255	192	3
313		89	-
17		0	;
0	0	0	(
52	37	17	:
0	0	0	
		747	12:
	1 0 17 311 313 0 17 0 52 0	1         0           0         0           17         8           311         255           313         266           0         0           17         7           0         0           52         37	1         0         0           0         0         0         0           17         8         6         192           311         255         192         192           313         266         89         0           0         0         0         0           17         7         0         0           17         7         0         0           52         37         17           0         0         0         0

Population:

63,457

	Arrests		
Group "B" Arrests	Adult	Juvenile	
Bad Checks	2	0	
Curfew/Loitering/Vagrancy Violations	0	0	
Disorderly Conduct	35	19	
DUI	157	1	
Drunkenness	11	0	
Family Offenses, Nonviolent	3	0	
Liquor Law Violations	7	0	
Peeping Tom	0	0	
Trespass of Real Property	37	2	
All Other Offenses	474	50	
Total Group "B"	726	72	

# Agency 2020 Crime Report

## **BONNEVILLE County Sheriff's Office**

#### **Offense Overview**

onena		
•	Offense Total	2,334
•	% change from 2019	11.41%
•	# of cleared offenses	860
•	Percent Cleared	36.85%
•	Group "A" Crime Rate per 100,000 population	4,009.14
•	Summary based reporting crime rate per 100,000 populated is calculated for other state crime comparisons only.	1,439.44
Arrest	Overview	
•	Arrest Total	1,196

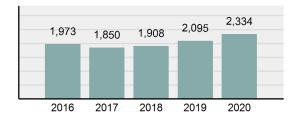
- -23.04% % change from 2019 •
- 1,067 Adult Arrest total •

129

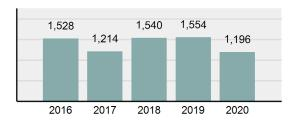
2,054.38

- Juvenile Arrest total
- Arrest Rate per 100,000 population

### Total Offenses - 5 year trend



#### Total Arrests - 5 year trend



		County:	Bonneville			
			Arrests			
One	Offer # Demented					
Group "A" Offenses	# Reported	# Cleared	Adult	Juvenile		
Murder	1	1	1	1		
Negligent Manslaughter	0	0	0	0		
Rape	18	7	1	0		
Sodomy	1	0	0	0		
Sexual Assault w/Obj	0	0	0	0		
Fondling	66	20	0	4		
Aggravated Assault	106	67	26	1		
Simple Assault	421	184	55	11		
Intimidation	99	26	5	1		
Kidnapping	18	7	0	0		
Incest	0	0	0	0		
Statutory Rape	0	0	0	0		
Human Trafficking, Commercial Sex Acts	0	0	0	0		
Human Trafficking, Involuntary Servitude	0	0	0	0		
Robbery	6	3	2	0		
Burglary/Breaking and Entering	185	35	23	0		
Larceny/Theft Offenses	448	128	92	23		
Motor Vehicle Theft	70	9	2	0		
Arson	4	1	1	0		
Destruction Of Property	283	53	15	5		
Counterfeiting/Forgery	42	7	2	0		
Fraud Offenses	149	8	2	0		
Embezzlement	3	1	0	0		
Extortion/Blackmail	5	0	0	0		
Bribery	0	0	0	0		
Stolen Property Offenses	4	2	4	0		
Drug/Narcotic Violations	171	137	99	24		
Drug Equipment Violations	178	145	40	15		
Gambling Offenses	0	0	0	0		
Pornography/Obscene Material	33	7	1	3		
Prostitution Offenses	1	. 0	0	0		
Weapons Law Violations	22	12	2	4		
Animal Cruelty	0	0	0	0		
Total Group "A"	2,334	860	373	92		
	2,004	000	515	54		

Population:

58,217

	Arrests		
Group "B" Arrests	Adult	Juvenile	
Bad Checks	0	0	
Curfew/Loitering/Vagrancy Violations	0	0	
Disorderly Conduct	15	10	
DUI	150	1	
Drunkenness	0	0	
Family Offenses, Nonviolent	1	0	
Liquor Law Violations	9	0	
Peeping Tom	0	0	
Trespass of Real Property	9	1	
All Other Offenses	510	25	
Total Group "B"	694	37	

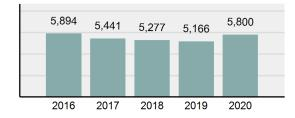
Г

# Agency 2020 Crime Report

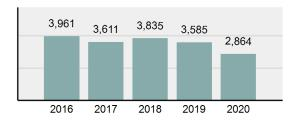
## **Bonneville County Total**

Bonneville County Total				County:	E	Bonneville	
Offense Overview				nses	Arrests		
		Group "A" Offenses	# Reported	# Cleared	Adult	Juvenile	
Offense Total	5,800	Murder	3	3	2	1	
% change from 2019	12.27%	Negligent Manslaughter	1	1	1	0	
# of cleared offenses	2,203	Rape	49	13	2	0	
Percent Cleared	37.98%	Sodomy	3	0	0	0	
Group "A" Crime Rate per	4,766.84	Sexual Assault w/Obj	3	1	0	0	
100,000 population	·	Fondling	137	26	1	4	
Summary based reporting	1,911.67	Aggravated Assault	342	219	122	5	
crime rate per 100,000		Simple Assault	777	365	148	34	
populated is calculated for other state crime		Intimidation	183	60	22	6	
comparisons only.		Kidnapping	51	31	11	0	
		Incest	0	0	0	0	
Arrest Overview		Statutory Rape	2	0	0	0	
Arrest Total	2,864	Human Trafficking, Commercial Sex Acts	0	0	0	0	
% change from 2019	<b>-20.11%</b>	Human Trafficking, Involuntary Servitude	0	0	0	0	
Adult Arrest total	2,540	Robbery	24	11	6	0	
Juvenile Arrest total	324	Burglary/Breaking and Entering	515	94	57	5	
Arrest Rate per 100,000	2,353.83	Larceny/Theft Offenses	1,187	294	220	41	
population		Motor Vehicle Theft	196	25	9	2	
		Arson	10	3	3	5	
		Destruction Of Property	786	134	47	18	
		Counterfeiting/Forgery	75	14	8	0	
		Fraud Offenses	325	32	11	3	
		Embezzlement	6	1	0	0	
		Extortion/Blackmail	6	0	0	0	
		Bribery	0	0	0	0	
		Stolen Property Offenses	21	10	10	0	

### Total Offenses - 5 year trend



#### Total Arrests - 5 year trend



	· · ·							
Motor Vehicle Theft	19	96	25		9		2	
Arson		10	3		3		5	
Destruction Of Property	78	86	134		47		18	
Counterfeiting/Forgery	-	75	14		8		0	
Fraud Offenses	33	25	32		11		3	
Embezzlement		6	1		0		0	
Extortion/Blackmail		6	0		0		0	
Bribery		0	0		0		0	
Stolen Property Offenses	:	21	10		10		0	
Drug/Narcotic Violations	48	82	392		291		57	
Drug Equipment Violations	49	91	411		129		22	
Gambling Offenses		0	0		0		0	
Pornography/Obscene Material		50	14		1		6	
Prostitution Offenses		1	0		0		0	
Weapons Law Violations	-	74	49		19		6	
Animal Cruelty		0	0		0		0	
Total Group "A"	5,80	00	2,203		1,120		215	
			Arrests					
Group "B" Arrests		Adult			Ju	venile		
Bad Checks		2			0			
Curfew/Loitering/Vagrancy Viola	tions	0				0		
Disorderly Conduct			50			29		
DUI		307					2	
Drunkenness				11			0	
Family Offenses, Nonviolent				4			0	
Liquor Law Violations				16			0	
Peeping Tom				0			0	
Trespass of Real Property	Trespass of Real Property			46			3	
All Other Offenses				984			75	

Population:

121,674

1,420

Total Group "B"