CALDWELL Police Department

Population: 59,987 County: Canyon

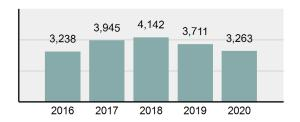
•	Offense Total	3,263
•	% change from 2019	-12.07%
•	# of cleared offenses	1,678
•	Percent Cleared	51.43%
•	Group "A" Crime Rate per 100,000 population	5,439.51
•	Summary based reporting crime rate per 100,000 populated is calculated for other state crime comparisons only.	1,830.40

Arrest Overview

Offense Overview

•	Arrest Total	1,621
•	% change from 2019	-10.04%
•	Adult Arrest total	1,525
•	Juvenile Arrest total	96
•	Arrest Rate per 100,000 population	2,702.25

Total Offenses - 5 year trend



1,723	2,045	2,015	1,802	1,621	
2010	2017	2242	0040	2000	
2016	2017	2018	2019	2020	_

	Offenses		Arre	ests
Group "A" Offenses	# Reported	# Cleared	Adult	Juvenile
Murder	2	2	0	0
Negligent Manslaughter	0	0	0	0
Rape	5	2	3	0
Sodomy	1	0	0	0
Sexual Assault w/Obj	13	6	3	0
Fondling	28	10	6	0
Aggravated Assault	177	142	68	7
Simple Assault	391	311	107	19
Intimidation	20	10	8	0
Kidnapping	5	3	4	0
Incest	0	0	0	0
Statutory Rape	0	0	1	0
Human Trafficking, Commercial Sex Acts	0	0	0	0
Human Trafficking, Involuntary Servitude	0	0	0	0
Robbery	5	4	3	1
Burglary/Breaking and Entering	138	28	24	10
Larceny/Theft Offenses	649	123	94	6
Motor Vehicle Theft	119	7	1	0
Arson	3	3	2	0
Destruction Of Property	412	90	14	2
Counterfeiting/Forgery	43	5	1	0
Fraud Offenses	150	11	2	1
Embezzlement	4	0	0	0
Extortion/Blackmail	2	0	0	0
Bribery	0	0	0	0
Stolen Property Offenses	23	10	1	0
Drug/Narcotic Violations	477	405	325	16
Drug Equipment Violations	540	464	174	12
Gambling Offenses	0	0	0	0
Pornography/Obscene Material	8	4	0	0
Prostitution Offenses	0	0	0	0
Weapons Law Violations	48	38	16	1
Animal Cruelty	0	0	0	0
Total Group "A"	3,263	1,678	857	75

	Arrests	
Group "B" Arrests	Adult	Juvenile
Bad Checks	0	0
Curfew/Loitering/Vagrancy Violations	0	0
Disorderly Conduct	152	9
DUI	141	0
Drunkenness	10	0
Family Offenses, Nonviolent	59	0
Liquor Law Violations	2	0
Peeping Tom	0	0
Trespass of Real Property	16	0
All Other Offenses	288	12
Total Group "B"	668	21

MIDDLETON Police Department

Population: 8,877 County: Canyon

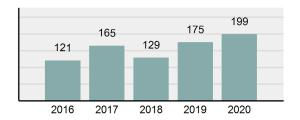
•	Offense Total	199
•	% change from 2019	13.71%
•	# of cleared offenses	37
•	Percent Cleared	18.59%
•	Group "A" Crime Rate per 100,000 population	2,241.75
•	Summary based reporting crime rate per 100,000 populated is calculated for other state crime comparisons only.	833.61

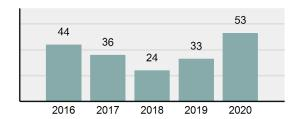
Arrest Overview

Offense Overview

•	Arrest Total	53
•	% change from 2019	60.61%
•	Adult Arrest total	53
•	Juvenile Arrest total	0
•	Arrest Rate per 100,000 population	597.05

Total Offenses - 5 year trend





	Offenses		Arrests	
Group "A" Offenses	# Reported	# Cleared	Adult	Juvenile
Murder	0	0	0	0
Negligent Manslaughter	0	0	0	0
Rape	1	0	0	0
Sodomy	0	0	0	0
Sexual Assault w/Obj	2	0	0	0
Fondling	3	0	0	0
Aggravated Assault	12	9	8	0
Simple Assault	34	11	8	0
Intimidation	0	0	0	0
Kidnapping	0	0	0	0
Incest	0	0	0	0
Statutory Rape	0	0	0	0
Human Trafficking, Commercial Sex Acts	0	0	0	0
Human Trafficking, Involuntary Servitude	0	0	0	0
Robbery	0	0	0	0
Burglary/Breaking and Entering	19	0	0	0
Larceny/Theft Offenses	42	1	0	0
Motor Vehicle Theft	0	0	0	0
Arson	0	0	0	0
Destruction Of Property	24	0	0	0
Counterfeiting/Forgery	1	0	0	0
Fraud Offenses	15	0	0	0
Embezzlement	0	0	0	0
Extortion/Blackmail	0	0	0	0
Bribery	0	0	0	0
Stolen Property Offenses	3	2	2	0
Drug/Narcotic Violations	23	8	8	0
Drug Equipment Violations	19	5	0	0
Gambling Offenses	0	0	0	0
Pornography/Obscene Material	0	0	0	0
Prostitution Offenses	0	0	0	0
Weapons Law Violations	1	1	0	0
Animal Cruelty	0	0	0	0
Total Group "A"	199	37	26	0

	Arrests	
Group "B" Arrests	Adult	Juvenile
Bad Checks	0	0
Curfew/Loitering/Vagrancy Violations	0	0
Disorderly Conduct	4	0
DUI	21	0
Drunkenness	0	0
Family Offenses, Nonviolent	2	0
Liquor Law Violations	0	0
Peeping Tom	0	0
Trespass of Real Property	0	0
All Other Offenses	0	0
Total Group "B"	27	0

NAMPA Police Department

Population: 101,411 County: Canyon

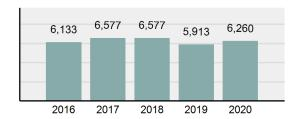
•	Offense Total	6,260
•	% change from 2019	5.87%
•	# of cleared offenses	2,959
•	Percent Cleared	47.27%
•	Group "A" Crime Rate per 100,000 population	6,172.90
•	Summary based reporting crime rate per 100,000 populated is calculated for other state crime comparisons only.	1,986.96

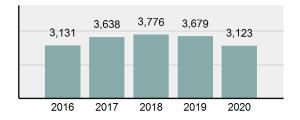
Arrest Overview

Offense Overview

•	Arrest Total	3,123
•	% change from 2019	-15.11%
•	Adult Arrest total	2,946
•	Juvenile Arrest total	177
•	Arrest Rate per 100,000 population	3,079.55

Total Offenses - 5 year trend





	Offenses		Arre	ests
Group "A" Offenses	# Reported	# Cleared	Adult	Juvenile
Murder	2	2	1	0
Negligent Manslaughter	1	1	1	0
Rape	64	12	0	0
Sodomy	22	1	0	0
Sexual Assault w/Obj	19	5	0	0
Fondling	107	15	6	0
Aggravated Assault	214	136	130	7
Simple Assault	739	517	112	21
Intimidation	99	27	5	0
Kidnapping	28	23	14	1
Incest	0	0	0	0
Statutory Rape	0	0	0	0
Human Trafficking, Commercial Sex Acts	0	0	0	0
Human Trafficking, Involuntary Servitude	0	0	0	0
Robbery	7	2	2	0
Burglary/Breaking and Entering	242	30	35	16
Larceny/Theft Offenses	1,270	251	196	16
Motor Vehicle Theft	200	18	3	7
Arson	16	3	2	0
Destruction Of Property	299	72	30	7
Counterfeiting/Forgery	100	14	5	0
Fraud Offenses	677	46	4	0
Embezzlement	9	2	0	0
Extortion/Blackmail	2	1	0	0
Bribery	0	0	0	0
Stolen Property Offenses	23	19	5	2
Drug/Narcotic Violations	898	768	624	44
Drug Equipment Violations	1,065	920	339	8
Gambling Offenses	0	0	0	0
Pornography/Obscene Material	32	4	0	0
Prostitution Offenses	0	0	0	0
Weapons Law Violations	109	62	26	1
Animal Cruelty	16	8	1	0
Total Group "A"	6,260	2,959	1,541	130

	Arrests	
Group "B" Arrests	Adult	Juvenile
Bad Checks	0	0
Curfew/Loitering/Vagrancy Violations	0	1
Disorderly Conduct	156	14
DUI	447	3
Drunkenness	0	0
Family Offenses, Nonviolent	83	2
Liquor Law Violations	37	2
Peeping Tom	0	0
Trespass of Real Property	23	1
All Other Offenses	659	24
Total Group "B"	1,405	47

PARMA Police Department

Population: 2,167 County: Canyon

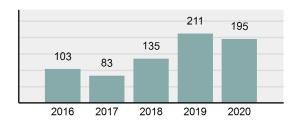
•	Offense Total	195
•	% change from 2019	-7.58%
•	# of cleared offenses	131
•	Percent Cleared	67.18%
•	Group "A" Crime Rate per 100,000 population	8,998.62
•	Summary based reporting crime rate per 100,000 populated is calculated for other state crime comparisons only.	1,338.26

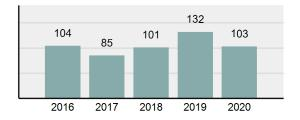
Arrest Overview

Offense Overview

•	Arrest Total	103
•	% change from 2019	-21.97%
•	Adult Arrest total	98
•	Juvenile Arrest total	5
•	Arrest Rate per 100,000 population	4,753.11

Total Offenses - 5 year trend





	Offenses		Arrests	
Group "A" Offenses	# Reported	# Cleared	Adult	Juvenile
Murder	0	0	0	0
Negligent Manslaughter	0	0	0	0
Rape	1	0	0	0
Sodomy	0	0	0	0
Sexual Assault w/Obj	2	0	0	0
Fondling	1	0	0	0
Aggravated Assault	5	2	1	1
Simple Assault	12	1	0	0
Intimidation	5	0	0	0
Kidnapping	0	0	0	0
Incest	0	0	0	0
Statutory Rape	0	0	0	0
Human Trafficking, Commercial Sex Acts	0	0	0	0
Human Trafficking, Involuntary Servitude	0	0	0	0
Robbery	0	0	0	0
Burglary/Breaking and Entering	8	0	0	0
Larceny/Theft Offenses	14	0	0	0
Motor Vehicle Theft	1	0	0	0
Arson	0	0	0	0
Destruction Of Property	11	1	0	0
Counterfeiting/Forgery	0	0	0	0
Fraud Offenses	4	0	0	0
Embezzlement	0	0	0	0
Extortion/Blackmail	0	0	0	0
Bribery	0	0	0	0
Stolen Property Offenses	0	0	0	0
Drug/Narcotic Violations	67	64	71	0
Drug Equipment Violations	64	63	8	1
Gambling Offenses	0	0	0	0
Pornography/Obscene Material	0	0	0	0
Prostitution Offenses	0	0	0	0
Weapons Law Violations	0	0	0	0
Animal Cruelty	0	0	0	0
Total Group "A"	195	131	80	2

	Arrests	
Group "B" Arrests	Adult	Juvenile
Bad Checks	0	0
Curfew/Loitering/Vagrancy Violations	0	0
Disorderly Conduct	1	0
DUI	16	0
Drunkenness	1	0
Family Offenses, Nonviolent	0	0
Liquor Law Violations	0	0
Peeping Tom	0	0
Trespass of Real Property	0	0
All Other Offenses	0	3
Total Group "B"	18	3

WILDER Police Department

Population: 1,858 County: Canyon

Arrests

•	Offense Total	50
•	% change from 2019	11.11%
•	# of cleared offenses	6
•	Percent Cleared	12%
•	Group "A" Crime Rate per 100,000 population	2,691.07
•	Summary based reporting crime rate per 100,000 populated is calculated for other state crime comparisons only.	861.14

	011011000		7 1110010	
Group "A" Offenses	# Reported	# Cleared	Adult	Juvenile
Murder	0	0	0	0
Negligent Manslaughter	0	0	0	0
Rape	0	0	0	0
Sodomy	0	0	0	0
Sexual Assault w/Obj	1	0	0	0
Fondling	1	0	0	0
Aggravated Assault	0	0	0	0
Simple Assault	4	0	0	0
Intimidation	0	0	0	0
Kidnapping	0	0	0	0
Incest	0	0	0	0
Statutory Rape	0	0	0	0
Human Trafficking, Commercial Sex Acts	0	0	0	0
Human Trafficking, Involuntary Servitude	0	0	0	0
Robbery	0	0	0	0
Burglary/Breaking and Entering	5	0	0	0
Larceny/Theft Offenses	11	0	0	0
Motor Vehicle Theft	0	0	0	0
Arson	0	0	0	0
Destruction Of Property	4	0	0	0
Counterfeiting/Forgery	0	0	0	0
Fraud Offenses	0	0	0	0
Embezzlement	0	0	0	0
Extortion/Blackmail	0	0	0	0
Bribery	0	0	0	0
Stolen Property Offenses	1	0	0	0
Drug/Narcotic Violations	10	1	7	0
Drug Equipment Violations	13	5	0	0
Gambling Offenses	0	0	0	0
Pornography/Obscene Material	0	0	0	0
Prostitution Offenses	0	0	0	0
Weapons Law Violations	0	0	0	0
Animal Cruelty	0	0	0	0

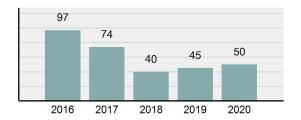
Offenses

Arrest Overview

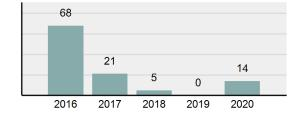
Offense Overview

•	Arrest Total	14
•	% change from 2019	0
•	Adult Arrest total	14
•	Juvenile Arrest total	0
•	Arrest Rate per 100,000 population	753.50

Total Offenses - 5 year trend



Total Arrests - 5 year trend



	Arrests	
Group "B" Arrests	Adult	Juvenile
Bad Checks	0	0
Curfew/Loitering/Vagrancy Violations	0	0
Disorderly Conduct	0	0
DUI	1	0
Drunkenness	0	0
Family Offenses, Nonviolent	0	0
Liquor Law Violations	0	0
Peeping Tom	0	0
Trespass of Real Property	0	0
All Other Offenses	6	0
Total Group "B"	7	0

50

6

0

Total Group "A"

CANYON County Sheriff's Office

Population: 62,295 County: Canyon

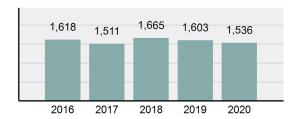
Offense Total	1,536
% change from 2019	-4.18%
# of cleared offenses	836
Percent Cleared	54.43%
Group "A" Crime Rate per 100,000 population	2,465.69
Summary based reporting crime rate per 100,000 populated is calculated for other state crime comparisons only.	876.47
	% change from 2019 # of cleared offenses Percent Cleared Group "A" Crime Rate per 100,000 population Summary based reporting crime rate per 100,000 populated is calculated for other state crime

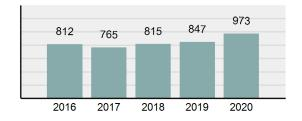
Arrest Overview

Offense Overview

•	Arrest Total	973
•	% change from 2019	14.88%
•	Adult Arrest total	922
•	Juvenile Arrest total	51
•	Arrest Rate per 100,000 population	1,561.92

Total Offenses - 5 year trend





	Offenses		Arrests	
Group "A" Offenses	# Reported	# Cleared	Adult	Juvenile
Murder	0	0	0	0
Negligent Manslaughter	0	0	0	0
Rape	14	4	1	0
Sodomy	0	0	0	0
Sexual Assault w/Obj	19	9	2	0
Fondling	33	16	6	1
Aggravated Assault	117	104	41	1
Simple Assault	226	181	80	9
Intimidation	26	14	6	0
Kidnapping	4	4	3	0
Incest	0	0	0	0
Statutory Rape	0	0	0	0
Human Trafficking, Commercial Sex Acts	0	0	0	0
Human Trafficking, Involuntary Servitude	0	0	0	0
Robbery	2	1	1	0
Burglary/Breaking and Entering	146	25	17	1
Larceny/Theft Offenses	180	30	14	5
Motor Vehicle Theft	81	17	2	1
Arson	6	2	0	0
Destruction Of Property	156	62	20	4
Counterfeiting/Forgery	16	5	3	0
Fraud Offenses	121	12	0	0
Embezzlement	1	0	0	0
Extortion/Blackmail	2	1	0	0
Bribery	0	0	0	0
Stolen Property Offenses	16	15	9	0
Drug/Narcotic Violations	191	173	150	10
Drug Equipment Violations	146	138	26	2
Gambling Offenses	0	0	0	0
Pornography/Obscene Material	11	4	1	0
Prostitution Offenses	0	0	0	0
Weapons Law Violations	22	19	7	1
Animal Cruelty	0	0	0	0
Total Group "A"	1,536	836	389	35

	Arrests		
Group "B" Arrests	Adult	Juvenile	
Bad Checks	0	0	
Curfew/Loitering/Vagrancy Violations	0	1	
Disorderly Conduct	39	2	
DUI	238	3	
Drunkenness	2	0	
Family Offenses, Nonviolent	34	0	
Liquor Law Violations	1	0	
Peeping Tom	0	0	
Trespass of Real Property	7	0	
All Other Offenses	212	10	
Total Group "B"	533	16	

Canyon County Total

Offense Overview

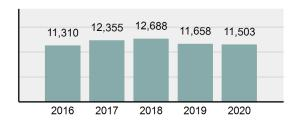
Population: 236,595 County: Canyon

•	Offense Total	11,503
•	% change from 2019	-1.33%
•	# of cleared offenses	5,647
•	Percent Cleared	49.09%
•	Group "A" Crime Rate per 100,000 population	4,861.89
•	Summary based reporting crime rate per 100,000 populated is calculated for other state crime comparisons only.	1,596.82

Arrest	Overview
Allest	CACIAICM

•	Arrest Total	5,887
•	% change from 2019	-9.33%
•	Adult Arrest total	5,558
•	Juvenile Arrest total	329
•	Arrest Rate per 100,000 population	2,488.22

Total Offenses - 5 year trend



5,882	6,590	6,736	6,493	5,887	
2016	2017	2018	2019	2020	

	Offenses		Arrests	
Group "A" Offenses	# Reported	# Cleared	Adult	Juvenile
Murder	4	4	1	0
Negligent Manslaughter	1	1	1	0
Rape	85	18	4	0
Sodomy	23	1	0	0
Sexual Assault w/Obj	56	20	5	0
Fondling	173	41	18	1
Aggravated Assault	525	393	248	16
Simple Assault	1,406	1,021	307	49
Intimidation	150	51	19	0
Kidnapping	37	30	21	1
Incest	0	0	0	0
Statutory Rape	0	0	1	0
Human Trafficking, Commercial Sex Acts	0	0	0	0
Human Trafficking, Involuntary Servitude	0	0	0	0
Robbery	14	7	6	1
Burglary/Breaking and Entering	558	83	76	27
Larceny/Theft Offenses	2,166	405	304	27
Motor Vehicle Theft	401	42	6	8
Arson	25	8	4	0
Destruction Of Property	906	225	64	13
Counterfeiting/Forgery	160	24	9	0
Fraud Offenses	967	69	6	1
Embezzlement	14	2	0	0
Extortion/Blackmail	6	2	0	0
Bribery	0	0	0	0
Stolen Property Offenses	66	46	17	2
Drug/Narcotic Violations	1,666	1,419	1185	70
Drug Equipment Violations	1,847	1,595	547	23
Gambling Offenses	0	0	0	0
Pornography/Obscene Material	51	12	1	0
Prostitution Offenses	0	0	0	0
Weapons Law Violations	180	120	49	3
Animal Cruelty	16	8	1	0
Total Group "A"	11,503	5,647	2,900	242

	Arrests		
Group "B" Arrests	Adult	Juvenile	
Bad Checks	0	0	
Curfew/Loitering/Vagrancy Violations	0	2	
Disorderly Conduct	352	25	
DUI	864	6	
Drunkenness	13	0	
Family Offenses, Nonviolent	178	2	
Liquor Law Violations	40	2	
Peeping Tom	0	0	
Trespass of Real Property	46	1	
All Other Offenses	1,165	49	
Total Group "B"	2,658	87	