## **COEUR D ALENE Police Department**

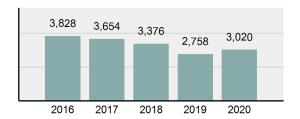
Population: 53,405 County: Kootenai

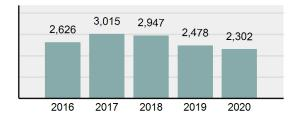
Offense Overview			
•	Offense Total	3,020	
•	% change from 2019	9.5%	
•	# of cleared offenses	1,739	
•	Percent Cleared	57.58%	
•	Group "A" Crime Rate per 100,000 population	5,654.90	
•	Summary based reporting crime rate per 100,000 populated is calculated for other state crime comparisons only.	1,947.38	

#### **Arrest Overview**

•	Arrest Total	2,302
•	% change from 2019	-7.1%
•	Adult Arrest total	1,992
•	Juvenile Arrest total	310
•	Arrest Rate per 100,000	4,310.46

## Total Offenses - 5 year trend





	Offenses		Arrests	
Group "A" Offenses	# Reported	# Cleared	Adult	Juvenile
Murder	1	0	0	0
Negligent Manslaughter	0	0	0	0
Rape	41	21	2	4
Sodomy	18	13	0	5
Sexual Assault w/Obj	9	4	0	0
Fondling	41	24	5	4
Aggravated Assault	135	115	54	10
Simple Assault	525	407	184	23
Intimidation	88	63	25	2
Kidnapping	14	13	7	0
Incest	0	0	0	0
Statutory Rape	6	5	2	0
Human Trafficking, Commercial Sex Acts	0	0	0	0
Human Trafficking, Involuntary Servitude	0	0	0	0
Robbery	8	5	3	1
Burglary/Breaking and Entering	92	17	9	2
Larceny/Theft Offenses	716	158	82	51
Motor Vehicle Theft	42	11	2	1
Arson	5	2	1	0
Destruction Of Property	268	58	20	11
Counterfeiting/Forgery	27	14	5	0
Fraud Offenses	107	22	3	1
Embezzlement	21	11	3	0
Extortion/Blackmail	4	1	0	0
Bribery	0	0	0	0
Stolen Property Offenses	9	8	7	0
Drug/Narcotic Violations	409	380	340	25
Drug Equipment Violations	372	347	110	6
Gambling Offenses	0	0	0	0
Pornography/Obscene Material	18	6	0	7
Prostitution Offenses	3	0	0	0
Weapons Law Violations	38	31	15	4
Animal Cruelty	3	3	0	2
Total Group "A"	3,020	1,739	879	159

	Arrests		
Group "B" Arrests	Adult	Juvenile	
Bad Checks	0	0	
Curfew/Loitering/Vagrancy Violations	3	9	
Disorderly Conduct	65	11	
DUI	388	5	
Drunkenness	0	0	
Family Offenses, Nonviolent	92	0	
Liquor Law Violations	70	17	
Peeping Tom	0	0	
Trespass of Real Property	67	2	
All Other Offenses	428	107	
Total Group "B"	1,113	151	

## SPIRIT LAKE Police Department

Population: 2,610 County: Kootenai

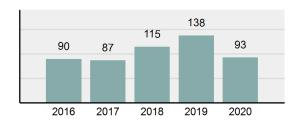
Offense Total	93
% change from 2019	-32.61%
# of cleared offenses	29
Percent Cleared	31.18%
Group "A" Crime Rate per 100,000 population	3,563.22
Summary based reporting crime rate per 100,000 populated is calculated for other state crime comparisons only.	1,379.31
	% change from 2019 # of cleared offenses Percent Cleared Group "A" Crime Rate per 100,000 population Summary based reporting crime rate per 100,000 populated is calculated for other state crime

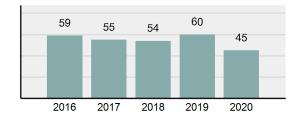
Arroct	Overview
Arrest	Overview

Offense Overview

•	Arrest Total	45
•	% change from 2019	-25%
•	Adult Arrest total	31
•	Juvenile Arrest total	14
•	Arrest Rate per 100,000	1,724.14

## Total Offenses - 5 year trend





	Offenses		Arrests	
Group "A" Offenses	# Reported	# Cleared	Adult	Juvenile
Murder	0	0	0	0
Negligent Manslaughter	0	0	0	0
Rape	1	0	0	0
Sodomy	0	0	0	0
Sexual Assault w/Obj	0	0	0	0
Fondling	1	0	0	1
Aggravated Assault	1	1	1	0
Simple Assault	21	11	5	0
Intimidation	2	1	1	0
Kidnapping	0	0	0	0
Incest	0	0	0	0
Statutory Rape	1	0	0	0
Human Trafficking, Commercial Sex Acts	0	0	0	0
Human Trafficking, Involuntary Servitude	0	0	0	0
Robbery	0	0	0	0
Burglary/Breaking and Entering	5	1	0	1
Larceny/Theft Offenses	27	4	0	3
Motor Vehicle Theft	1	0	0	0
Arson	1	0	0	0
Destruction Of Property	11	2	0	0
Counterfeiting/Forgery	0	0	0	0
Fraud Offenses	1	0	0	0
Embezzlement	0	0	0	0
Extortion/Blackmail	0	0	0	0
Bribery	0	0	0	0
Stolen Property Offenses	0	0	0	0
Drug/Narcotic Violations	7	3	2	0
Drug Equipment Violations	8	4	0	1
Gambling Offenses	0	0	0	0
Pornography/Obscene Material	2	1	0	0
Prostitution Offenses	0	0	0	0
Weapons Law Violations	3	1	0	1
Animal Cruelty	0	0	0	0
Total Group "A"	93	29	9	7

	Arrests		
Group "B" Arrests	Adult	Juvenile	
Bad Checks	0	0	
Curfew/Loitering/Vagrancy Violations	0	0	
Disorderly Conduct	1	2	
DUI	11	0	
Drunkenness	0	0	
Family Offenses, Nonviolent	1	0	
Liquor Law Violations	0	0	
Peeping Tom	0	0	
Trespass of Real Property	0	0	
All Other Offenses	9	5	
Total Group "B"	22	7	

## **KOOTENAI County Sheriff's Office**

Population: 67,456 County: Kootenai

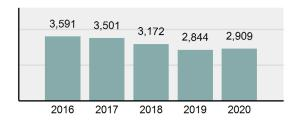
•	Offense Total	2,909
•	% change from 2019	2.29%
•	# of cleared offenses	1,883
•	Percent Cleared	64.73%
•	Group "A" Crime Rate per 100,000 population	4,312.44
•	Summary based reporting crime rate per 100,000 populated is calculated for other state crime comparisons only.	1,389.05

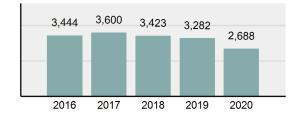
#### **Arrest Overview**

Offense Overview

•	Arrest Total	2,688
•	% change from 2019	-18.1%
•	Adult Arrest total	2,540
•	Juvenile Arrest total	148
•	Arrest Rate per 100,000	3,984.82

## Total Offenses - 5 year trend





	Offenses		Arrests	
Group "A" Offenses	# Reported	# Cleared	Adult	Juvenile
Murder	2	2	2	0
Negligent Manslaughter	0	0	0	0
Rape	15	11	0	2
Sodomy	1	1	0	0
Sexual Assault w/Obj	1	1	0	0
Fondling	54	35	8	5
Aggravated Assault	87	70	32	2
Simple Assault	473	408	119	15
Intimidation	49	39	10	0
Kidnapping	8	4	1	0
Incest	0	0	0	0
Statutory Rape	0	0	0	0
Human Trafficking, Commercial Sex Acts	0	0	0	0
Human Trafficking, Involuntary Servitude	0	0	0	0
Robbery	4	4	3	0
Burglary/Breaking and Entering	162	46	14	2
Larceny/Theft Offenses	610	233	141	10
Motor Vehicle Theft	45	19	3	0
Arson	12	3	2	0
Destruction Of Property	319	134	25	8
Counterfeiting/Forgery	9	1	0	0
Fraud Offenses	59	15	4	0
Embezzlement	0	0	0	0
Extortion/Blackmail	9	5	1	0
Bribery	0	0	0	0
Stolen Property Offenses	23	19	14	0
Drug/Narcotic Violations	431	378	332	12
Drug Equipment Violations	501	432	117	3
Gambling Offenses	0	0	0	0
Pornography/Obscene Material	6	2	1	0
Prostitution Offenses	2	1	0	0
Weapons Law Violations	25	20	5	0
Animal Cruelty	2	0	0	0
Total Group "A"	2,909	1,883	834	59

	Arrests		
Group "B" Arrests	Adult	Juvenile	
Bad Checks	0	0	
Curfew/Loitering/Vagrancy Violations	0	0	
Disorderly Conduct	59	4	
DUI	220	3	
Drunkenness	1	0	
Family Offenses, Nonviolent	47	0	
Liquor Law Violations	19	2	
Peeping Tom	0	0	
Trespass of Real Property	19	1	
All Other Offenses	1,341	79	
Total Group "B"	1,706	89	

## Kootenai County Total

Offense Overview

Population: 123,471 County: Kootenai

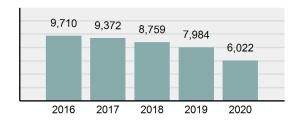
•	Offense Total	6,022*
•	% change from 2019	-24.57%
•	# of cleared offenses	3,651
•	Percent Cleared	60.63%
•	Group "A" Crime Rate per 100,000 population	4,877.26
•	Summary based reporting crime rate per 100,000 populated is calculated for other state crime comparisons only.	1,630.34

#### **Arrest Overview**

•	Arrest Total	5,035*
•	% change from 2019	-35.28%
•	Adult Arrest total	4,563
•	Juvenile Arrest total	472
•	Arrest Rate per 100,000 population	4,077.88

<sup>\*</sup>Missing Post Falls PD and Rathdrum PD

## Total Offenses - 5 year trend



7,522	8,350	8,157	7,780		
				5,035	
2016	2017	2018	2019	2020	

	Offenses		Arrests	
Group "A" Offenses	# Reported	# Cleared	Adult	Juvenile
Murder	3	2	2	0
Negligent Manslaughter	0	0	0	0
Rape	57	32	2	6
Sodomy	19	14	0	5
Sexual Assault w/Obj	10	5	0	0
Fondling	96	59	13	10
Aggravated Assault	223	186	87	12
Simple Assault	1,019	826	308	38
Intimidation	139	103	36	2
Kidnapping	22	17	8	0
Incest	0	0	0	0
Statutory Rape	7	5	2	0
Human Trafficking, Commercial Sex Acts	0	0	0	0
Human Trafficking, Involuntary Servitude	0	0	0	0
Robbery	12	9	6	1
Burglary/Breaking and Entering	259	64	23	5
Larceny/Theft Offenses	1,353	395	223	64
Motor Vehicle Theft	88	30	5	1
Arson	18	5	3	0
Destruction Of Property	598	194	45	19
Counterfeiting/Forgery	36	15	5	0
Fraud Offenses	167	37	7	1
Embezzlement	21	11	3	0
Extortion/Blackmail	13	6	1	0
Bribery	0	0	0	0
Stolen Property Offenses	32	27	21	0
Drug/Narcotic Violations	847	761	674	37
Drug Equipment Violations	881	783	227	10
Gambling Offenses	0	0	0	0
Pornography/Obscene Material	26	9	1	7
Prostitution Offenses	5	1	0	0
Weapons Law Violations	66	52	20	5
Animal Cruelty	5	3	0	2
Total Group "A"	6,022	3,651	1,722	225

	Arrests		
Group "B" Arrests	Adult	Juvenile	
Bad Checks	0	0	
Curfew/Loitering/Vagrancy Violations	3	9	
Disorderly Conduct	125	17	
DUI	619	8	
Drunkenness	1	0	
Family Offenses, Nonviolent	140	0	
Liquor Law Violations	89	19	
Peeping Tom	0	0	
Trespass of Real Property	86	3	
All Other Offenses	1,778	191	
Total Group "B"	2,841	247	