# **CHUBBUCK Police Department**

Population: 15,773
County: Bannock

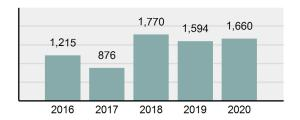
•	Offense Total	1,660
•	% change from 2019	4.14%
•	# of cleared offenses	605
•	Percent Cleared	36.45%
•	Group "A" Crime Rate per 100,000 population	10,524.31
•	Summary based reporting crime rate per 100,000 populated is calculated for other state crime comparisons only.	3,296.77

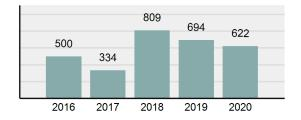
### **Arrest Overview**

Offense Overview

•	Arrest Total	622
•	% change from 2019	-10.37%
•	Adult Arrest total	582
•	Juvenile Arrest total	40
•	Arrest Rate per 100,000 population	3,943.45

### Total Offenses - 5 year trend





	Offenses		Arrests	
Group "A" Offenses	# Reported	# Cleared	Adult	Juvenile
Murder	0	0	0	0
Negligent Manslaughter	0	0	0	0
Rape	2	1	0	0
Sodomy	1	0	0	0
Sexual Assault w/Obj	1	0	0	0
Fondling	13	8	0	1
Aggravated Assault	41	27	14	3
Simple Assault	226	93	19	4
Intimidation	75	13	4	0
Kidnapping	2	1	1	0
Incest	0	0	0	0
Statutory Rape	1	1	1	0
Human Trafficking, Commercial Sex Acts	0	0	0	0
Human Trafficking, Involuntary Servitude	0	0	0	0
Robbery	1	1	1	0
Burglary/Breaking and Entering	54	8	7	0
Larceny/Theft Offenses	397	130	134	11
Motor Vehicle Theft	25	7	3	1
Arson	0	0	0	0
Destruction Of Property	65	21	12	2
Counterfeiting/Forgery	32	4	0	0
Fraud Offenses	246	43	6	0
Embezzlement	23	1	0	0
Extortion/Blackmail	6	0	0	0
Bribery	0	0	0	0
Stolen Property Offenses	5	3	3	0
Drug/Narcotic Violations	195	122	82	4
Drug Equipment Violations	177	110	22	2
Gambling Offenses	0	0	0	0
Pornography/Obscene Material	8	3	2	0
Prostitution Offenses	0	0	0	0
Weapons Law Violations	60	6	0	1
Animal Cruelty	4	2	2	0
Total Group "A"	1,660	605	313	29

	Arrests	
Group "B" Arrests	Adult	Juvenile
Bad Checks	0	0
Curfew/Loitering/Vagrancy Violations	0	0
Disorderly Conduct	7	1
DUI	40	1
Drunkenness	14	0
Family Offenses, Nonviolent	1	0
Liquor Law Violations	0	0
Peeping Tom	0	0
Trespass of Real Property	2	2
All Other Offenses	205	7
Total Group "B"	269	11

# **POCATELLO Police Department**

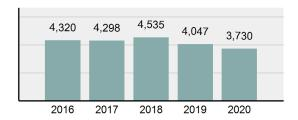
Population: 56,900 County: Bannock

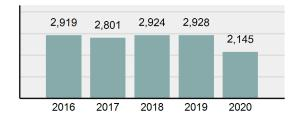
•	Offense Total	3,730
•	% change from 2019	-7.83%
•	# of cleared offenses	1,519
•	Percent Cleared	40.72%
•	Group "A" Crime Rate per 100,000 population	6,555.36
•	Summary based reporting crime rate per 100,000 populated is calculated for other state crime comparisons only.	2,616.87

Offense Overview

•	Arrest Total	2,145
•	% change from 2019	-26.74%
•	Adult Arrest total	1,780
•	Juvenile Arrest total	365
•	Arrest Rate per 100,000 population	3,769.77

## Total Offenses - 5 year trend





	Offenses		Arrests	
Group "A" Offenses	# Reported	# Cleared	Adult	Juvenile
Murder	0	0	0	0
Negligent Manslaughter	0	0	0	0
Rape	7	1	0	1
Sodomy	3	1	0	0
Sexual Assault w/Obj	2	0	0	0
Fondling	30	10	1	2
Aggravated Assault	188	130	72	6
Simple Assault	669	405	234	35
Intimidation	33	21	14	1
Kidnapping	3	2	1	0
Incest	0	0	0	0
Statutory Rape	5	2	1	0
Human Trafficking, Commercial Sex Acts	0	0	0	0
Human Trafficking, Involuntary Servitude	0	0	0	0
Robbery	11	5	4	0
Burglary/Breaking and Entering	297	39	29	2
Larceny/Theft Offenses	865	145	93	34
Motor Vehicle Theft	115	18	6	1
Arson	6	3	1	3
Destruction Of Property	316	94	58	16
Counterfeiting/Forgery	44	4	3	0
Fraud Offenses	228	26	11	3
Embezzlement	5	1	1	0
Extortion/Blackmail	1	0	0	0
Bribery	0	0	0	0
Stolen Property Offenses	2	1	3	2
Drug/Narcotic Violations	458	318	227	22
Drug Equipment Violations	382	264	52	16
Gambling Offenses	0	0	0	0
Pornography/Obscene Material	6	3	1	1
Prostitution Offenses	1	0	0	0
Weapons Law Violations	53	26	15	4
Animal Cruelty	0	0	0	0
Total Group "A"	3,730	1,519	827	149

	Arrests	
Group "B" Arrests	Adult	Juvenile
Bad Checks	4	0
Curfew/Loitering/Vagrancy Violations	0	17
Disorderly Conduct	81	34
DUI	169	4
Drunkenness	61	0
Family Offenses, Nonviolent	35	0
Liquor Law Violations	18	11
Peeping Tom	0	0
Trespass of Real Property	52	2
All Other Offenses	533	148
Total Group "B"	953	216

# **BANNOCK County Sheriff's Office**

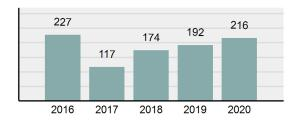
Population: 16,354 County: Bannock

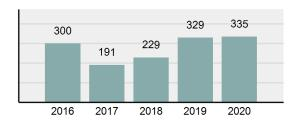
Offense Overview			
•	Offense Total	216	
•	% change from 2019	12.5%	
•	# of cleared offenses	126	
•	Percent Cleared	58.33%	
•	Group "A" Crime Rate per 100,000 population	1,320.78	
•	Summary based reporting crime rate per 100,000 populated is calculated for other state crime comparisons only.	348.54	

Arrest	

•	Arrest Total	335
•	% change from 2019	1.82%
•	Adult Arrest total	321
•	Juvenile Arrest total	14
•	Arrest Rate per 100,000 population	2,048.43

### Total Offenses - 5 year trend





	Offer	nses	Arre	sts
Group "A" Offenses	# Reported	# Cleared	Adult	Juvenile
Murder	0	0	0	0
Negligent Manslaughter	1	1	1	0
Rape	0	0	0	0
Sodomy	0	0	0	0
Sexual Assault w/Obj	0	0	0	0
Fondling	0	0	0	0
Aggravated Assault	7	6	5	0
Simple Assault	38	31	14	1
Intimidation	5	5	4	0
Kidnapping	0	0	0	0
Incest	0	0	0	0
Statutory Rape	0	0	0	0
Human Trafficking, Commercial Sex Acts	0	0	0	0
Human Trafficking, Involuntary Servitude	0	0	0	0
Robbery	0	0	0	0
Burglary/Breaking and Entering	8	0	0	0
Larceny/Theft Offenses	33	6	3	3
Motor Vehicle Theft	9	1	1	0
Arson	0	0	0	0
Destruction Of Property	31	6	4	0
Counterfeiting/Forgery	0	0	0	0
Fraud Offenses	0	0	0	0
Embezzlement	1	0	0	0
Extortion/Blackmail	0	0	0	0
Bribery	0	0	0	0
Stolen Property Offenses	0	0	0	0
Drug/Narcotic Violations	46	39	34	1
Drug Equipment Violations	35	29	1	0
Gambling Offenses	0	0	0	0
Pornography/Obscene Material	0	0	0	0
Prostitution Offenses	0	0	0	0
Weapons Law Violations	2	2	2	0
Animal Cruelty	0	0	0	0
Total Group "A"	216	126	69	5

	Arrests		
Group "B" Arrests	Adult	Juvenile	
Bad Checks	0	0	
Curfew/Loitering/Vagrancy Violations	0	0	
Disorderly Conduct	6	0	
DUI	47	0	
Drunkenness	9	0	
Family Offenses, Nonviolent	0	0	
Liquor Law Violations	5	0	
Peeping Tom	0	0	
Trespass of Real Property	4	0	
All Other Offenses	181	9	
Total Group "B"	252	9	

# **Bannock County Total**

Offense Overview

Population: 89,027 County: Bannock

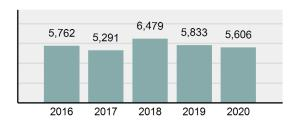
•	Offense Total	5,606
•	% change from 2019	-3.89%
•	# of cleared offenses	2,250
•	Percent Cleared	40.14%
•	Group "A" Crime Rate per 100,000 population	6,296.97
•	Summary based reporting crime rate per 100,000 populated is calculated for other state crime comparisons only.	2,320.64

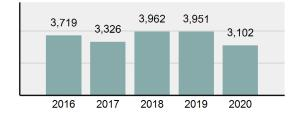
•	% change from 2019	-3.89%
•	# of cleared offenses	2,250
•	Percent Cleared	40.14%
•	Group "A" Crime Rate per 100,000 population	6,296.97
•	Summary based reporting crime rate per 100,000 populated is calculated for other state crime comparisons only.	2,320.64

#### **Arrest Overview**

•	Arrest Total	3,102
•	% change from 2019	-21.49%
•	Adult Arrest total	2,683
•	Juvenile Arrest total	419
•	Arrest Rate per 100,000 population	3,484.34

## Total Offenses - 5 year trend





	Offenses		Arrests	
Group "A" Offenses	# Reported	# Cleared	Adult	Juvenile
Murder	0	0	0	0
Negligent Manslaughter	1	1	1	0
Rape	9	2	0	1
Sodomy	4	1	0	0
Sexual Assault w/Obj	3	0	0	0
Fondling	43	18	1	3
Aggravated Assault	236	163	91	9
Simple Assault	933	529	267	40
Intimidation	113	39	22	1
Kidnapping	5	3	2	0
Incest	0	0	0	0
Statutory Rape	6	3	2	0
Human Trafficking, Commercial Sex Acts	0	0	0	0
Human Trafficking, Involuntary Servitude	0	0	0	0
Robbery	12	6	5	0
Burglary/Breaking and Entering	359	47	36	2
Larceny/Theft Offenses	1,295	281	230	48
Motor Vehicle Theft	149	26	10	2
Arson	6	3	1	3
Destruction Of Property	412	121	74	18
Counterfeiting/Forgery	76	8	3	0
Fraud Offenses	474	69	17	3
Embezzlement	29	2	1	0
Extortion/Blackmail	7	0	0	0
Bribery	0	0	0	0
Stolen Property Offenses	7	4	6	2
Drug/Narcotic Violations	699	479	343	27
Drug Equipment Violations	594	403	75	18
Gambling Offenses	0	0	0	0
Pornography/Obscene Material	14	6	3	1
Prostitution Offenses	1	0	0	0
Weapons Law Violations	115	34	17	5
Animal Cruelty	4	2	2	0
Total Group "A"	5,606	2,250	1,209	183

	Arrests		
Group "B" Arrests	Adult	Juvenile	
Bad Checks	4	0	
Curfew/Loitering/Vagrancy Violations	0	17	
Disorderly Conduct	94	35	
DUI	256	5	
Drunkenness	84	0	
Family Offenses, Nonviolent	36	0	
Liquor Law Violations	23	11	
Peeping Tom	0	0	
Trespass of Real Property	58	4	
All Other Offenses	919	164	
Total Group "B"	1,474	236	