Agency 2020 Crime Report

SALMON Police Department

Offense Overview

•	Offense Total	80
•	% change from 2019	6.67%
•	# of cleared offenses	32
•	Percent Cleared	40%
•	Group "A" Crime Rate per 100,000 population	2,522.86
•	Summary based reporting crime rate per 100,000 populated is calculated for other state crime comparisons only.	1,103.75
rest	Overview	
		47

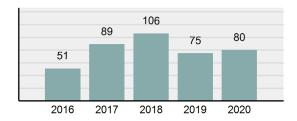
Ar

•	Arrest Total	47
•	% change from 2019	0%
•	Adult Arrest total	45
•	Juvenile Arrest total	2

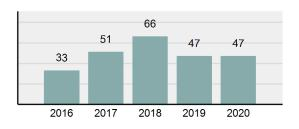
1,482.18

- Arrest Rate per 100,000
- population

Total Offenses - 5 year trend



Total Arrests - 5 year trend



	(County:		Lemhi	
	Offer	nses	Arrests		
Group "A" Offenses	# Reported	# Cleared	Adult	Juvenile	
Murder	0	0	1	C	
Negligent Manslaughter	0	0	0	C	
Rape	0	0	0	C	
Sodomy	0	0	0	C	
Sexual Assault w/Obj	0	0	0	(
Fondling	1	0	0	0	
Aggravated Assault	12	7	8	C	
Simple Assault	4	1	0	C	
Intimidation	8	2	1	(
Kidnapping	0	0	0	(
Incest	0	0	0	(
Statutory Rape	0	0	0	(
Human Trafficking, Commercial Sex Acts	0	0	0	(
Human Trafficking, Involuntary Servitude	0	0	0	(
Robbery	0	0	0	(
Burglary/Breaking and Entering	8	0	0	(
Larceny/Theft Offenses	15	3	3	(
Motor Vehicle Theft	0	0	0	(
Arson	0	0	0	(
Destruction Of Property	10	3	3	(
Counterfeiting/Forgery	1	0	0	(
Fraud Offenses	2	0	0	(
Embezzlement	0	0	0	(
Extortion/Blackmail	0	0	0	(
Bribery	0	0	0	(
Stolen Property Offenses	2	1	2	(
Drug/Narcotic Violations	12	11	13	(
Drug Equipment Violations	4	4	3	(
Gambling Offenses	0	0	0	(
Pornography/Obscene Material	1	0	0	(
Prostitution Offenses	0	0	0	(
Weapons Law Violations	0	0	0	(
Animal Cruelty	0	0	0	(
Total Group "A"	80	32	34	(

Population:

3,171

	Arre	ests
Group "B" Arrests	Adult	Juvenile
Bad Checks	0	0
Curfew/Loitering/Vagrancy Violations	0	0
Disorderly Conduct	1	0
DUI	6	0
Drunkenness	0	0
Family Offenses, Nonviolent	0	0
Liquor Law Violations	1	1
Peeping Tom	0	0
Trespass of Real Property	0	0
All Other Offenses	3	1
Total Group "B"	11	2

Г

2020 Crime In Idaho

Agency 2020 Crime Report

36

1

751.42

LEMHI County Sheriff's Office

Offense Overview

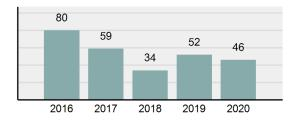
•	Offense Total	46
•	% change from 2019	-11.54%
•	# of cleared offenses	33
•	Percent Cleared	71.74%
•	Group "A" Crime Rate per 100,000 population	934.20
•	Summary based reporting crime rate per 100,000 populated is calculated for other state crime comparisons only.	264.01

Arrest Overview

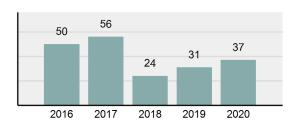
•	Arrest Total	37
•	% change from 2019	19.35%

- Adult Arrest total ٠
- Juvenile Arrest total •
- Arrest Rate per 100,000 ٠ population

Total Offenses - 5 year trend



Total Arrests - 5 year trend



		County:		Lemhi
				-
Oneuro #4# Offensee	Offe		Arrests	
Group "A" Offenses	# Reported	# Cleared	Adult	Juvenile
Murder	0	0	0	C
Negligent Manslaughter	0	0	0	C
Rape	0	0	0	C
Sodomy	0	0	0	(
Sexual Assault w/Obj	0	0	0	(
Fondling	0	0	0	(
Aggravated Assault	7	7	5	1
Simple Assault	1	1	0	(
	2	2	1	(
Kidnapping	0	0	0	(
Incest	0	0	0	(
Statutory Rape	0	0	0	(
Human Trafficking, Commercial Sex Acts	0	0	0	(
Human Trafficking, Involuntary Servitude	0	0	0	(
Robbery	0	0	0	(
Burglary/Breaking and Entering	3	1	1	(
Larceny/Theft Offenses	3	0	0	(
Motor Vehicle Theft	0	0	0	(
Arson	0	0	0	(
Destruction Of Property	0	0	0	(
Counterfeiting/Forgery	0	0	0	(
Fraud Offenses	2	0	0	(
Embezzlement	0	0	0	(
Extortion/Blackmail	0	0	0	(
Bribery	0	0	0	(
Stolen Property Offenses	0	0	0	(
Drug/Narcotic Violations	15	12	11	(
Drug Equipment Violations	13	10	2	(
Gambling Offenses	0	0	0	(
Pornography/Obscene Material	0	0	0	(
Prostitution Offenses	0	0	0	(
Weapons Law Violations	0	0	0	(
Animal Cruelty	0	0	0	(
Total Group "A"	46	33	20	1

Population:

4,924

	Arre	ests
Group "B" Arrests	Adult	Juvenile
Bad Checks	0	0
Curfew/Loitering/Vagrancy Violations	0	0
Disorderly Conduct	0	0
DUI	14	0
Drunkenness	0	0
Family Offenses, Nonviolent	0	0
Liquor Law Violations	1	0
Peeping Tom	0	0
Trespass of Real Property	0	0
All Other Offenses	1	0
Total Group "B"	16	0

Agency 2020 Crime Report

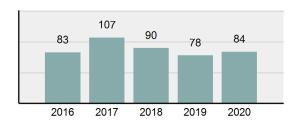
L

Lemhi County Total						Population: County:		8,095 Lemhi			
Offense Overview						nses	Arre				
onen						126	Group "A" Offenses	# Reported	# Cleared	Adult	Juvenile
•	Offense					-	Murder	0	0	1	0
•	% chan	ge from 2	019		-0.7	9%	Negligent Manslaughter	0	0	0	0
•	# of clea	ared offer	ises			65	Rape	0	0	0	0
•	Percent	Cleared			51.5	9%	Sodomy	0	0	0	0
•	Group "	A" Crime	Rate per		1,556	5.52	Sexual Assault w/Obj	0	0	0	0
) populatio					Fondling	1	0	0	0
•	Summa	ry based	reporting		592	.96	Aggravated Assault	19	14	13	1
	crime ra	ate per 10	0,000				Simple Assault	5	2	0	0
		ed is calc ate crime	ulated for				Intimidation	10	4	2	0
		isons only					Kidnapping	0	0	0	0
		-					Incest	0	0	0	0
Arrest	Overviev	N					Statutory Rape	0	0	0	0
•	Arrest T					84	Human Trafficking, Commercial Sex Acts	0	0	0	0
•	% chan	ge from 2	019		7.6	9%	Human Trafficking, Involuntary Servitude	0	0	0	0
•	Adult Ar	rrest total				81	Robbery	0	0	0	0
•	Juvenile	e Arrest to	otal			3	Burglary/Breaking and Entering	11	1	1	0
•	Arrest F	Rate per 1	00.000		1,037	.68	Larceny/Theft Offenses	18	3	3	0
	populati	ion					Motor Vehicle Theft	0	0	0	o
							Arson	0	0	0	0
							Destruction Of Property	10	3	3	0
							Counterfeiting/Forgery	1	0	0	o
							Fraud Offenses	4	0	0	0
							Embezzlement	0	0	0	0
							Extortion/Blackmail	0	0	0	0
							Bribery	0	0	0	0
							Stolen Property Offenses	2	1	2	0
	т	otal Offe	nses - 5 y	ear trend			Drug/Narcotic Violations	27	23	24	0
	_						Drug Equipment Violations	17	14	5	0
							Gambling Offenses	0	0	0	0
	131	148	140	127	126		Pornography/Obscene Material	1	0	0	0
					120		Prostitution Offenses	0	0	0	0
							Weapons Law Violations	0	0	0	0

Animal Cruelty

Total Group "A"

Total Arrests - 5 year trend



	Arrests			
Group "B" Arrests	Adult	Juvenile		
Bad Checks	0	0		
Curfew/Loitering/Vagrancy Violations	0	0		
Disorderly Conduct	1	0		
DUI	20	0		
Drunkenness	0	0		
Family Offenses, Nonviolent	0	0		
Liquor Law Violations	2	1		
Peeping Tom	0	0		
Trespass of Real Property	0	0		
All Other Offenses	4	1		
Total Group "B"	27	2		