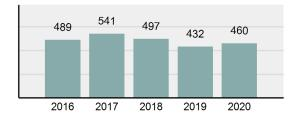
Agency 2020 Crime Report

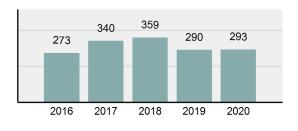
REXBURG Police Department

County:							Madison	
Offense Overview				Offe	nses	Arre	ests	
Offense Total		460	Group "A" Offenses	# Reported	# Cleared	Adult	Juvenile	
	2040	6.48%	Murder	0	0	0	0	
% change from	2019	0.40%	Negligent Manslaughter	0	0	0	0	
# of cleared offer	enses	304	Rape	1	0	0	0	
Percent Cleare	d	66.09%	Sodomy	0	0	0	0	
Group "A" Crim	e Rate per	1,540.26	Sexual Assault w/Obj	0	0	0	0	
100,000 popula			Fondling	1	1	0	0	
Summary base	d reporting	431.94	Aggravated Assault	8	8	9	1	
crime rate per 1			Simple Assault	30	27	11	5	
populated is cal other state crim			Intimidation	4	0	0	0	
comparisons or			Kidnapping	0	0	0	0	
			Incest	0	0	0	0	
Arrest Overview			Statutory Rape	1	1	0	0	
Arrest Total		293	Human Trafficking, Commercial Sex Acts	0	0	0	0	
% change from	2019	1.03%	Human Trafficking, Involuntary Servitude	0	0	0	0	
Adult Arrest tota	al	269	Robbery	0	0	0	0	
Juvenile Arrest	total	24	Burglary/Breaking and Entering	18	12	17	0	
Arrest Rate per	100,000	981.08	Larceny/Theft Offenses	95	45	33	4	
population	·		Motor Vehicle Theft	7	3	0	1	
			Arson	0	0	0	0	
			Destruction Of Property	65	21	15	3	
			Counterfeiting/Forgery	3	1	1	0	
			Fraud Offenses	37	2	1	0	

Total Offenses - 5 year trend



Total Arrests - 5 year trend



Simple Assault	3	30	27		11		5
Intimidation		4	0		0		0
Kidnapping		0	0		0		0
Incest		0	0		0		0
Statutory Rape		1	1		0		0
Human Trafficking, Commercial Sex Acts		0	0		0		0
Human Trafficking, Involuntary Servitude		0	0		0		0
Robbery		0	0		0		0
Burglary/Breaking and Entering	1	8	12		17		0
Larceny/Theft Offenses	g	95	45		33		4
Motor Vehicle Theft		7	3		0		1
Arson		0	0		0		0
Destruction Of Property	6	65	21		15		3
Counterfeiting/Forgery		3	1		1		0
Fraud Offenses	3	37	2		1		0
Embezzlement		1	1		1		0
Extortion/Blackmail		0	0		0		0
Bribery		0	0		0		0
Stolen Property Offenses		1	1		0		0
Drug/Narcotic Violations	g	94	89		98		3
Drug Equipment Violations	g	91	90		20		2
Gambling Offenses		0	0		0		0
Pornography/Obscene Material		0	0		0		0
Prostitution Offenses		0	0		0		0
Weapons Law Violations		2	1		1		0
Animal Cruelty		1	1		0		0
Total Group "A"	46	60	304		207		19
	٦			Arrests			
Group "B" Arrests			Adult		Ju	ivenile	
Bad Checks				0			0
Curfew/Loitering/Vagrancy Violations				0			0
Disorderly Conduct				4			1

Population:

29,865

DUI

Drunkenness

Peeping Tom

Family Offenses, Nonviolent

Trespass of Real Property

Liquor Law Violations

All Other Offenses

Total Group "B"

0

0

0

1

0

0

3

5

15

0

2

7

0

3

31

62

Agency 2020 Crime Report

MADISON County Sheriff's Office

Offense Overview

•	Offense Total	208
•	% change from 2019	-13.69%
•	# of cleared offenses	83
•	Percent Cleared	39.9%
•	Group "A" Crime Rate per 100,000 population	1,960.97
•	Summary based reporting crime rate per 100,000 populated is calculated for other state crime comparisons only.	405.39

Arrest Overview

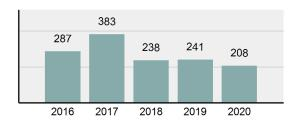
•	Arrest Total	102
•	% change from 2019	-17.07%
•	Adult Arrest total	99

3

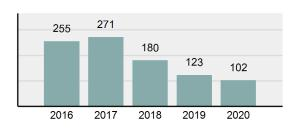
961.63

- Juvenile Arrest total •
- Arrest Rate per 100,000 population

Total Offenses - 5 year trend



Total Arrests - 5 year trend



		County:	Madison		
	Offenses		Arrests		
Group "A" Offenses	# Reported # Cleared		Adult	Juvenile	
Murder	# Reported	# Cleared	Addit 0	0	
Negligent Manslaughter	0	0	0	0	
Rape	2	2	0	0	
Sodomy	0	0	0	0	
Sexual Assault w/Obj	0	0	0	0	
Fondling	9	2	0	0	
Aggravated Assault	10	9	5	0	
Simple Assault	18	5	4	0	
Intimidation	9	2	0	0	
Kidnapping	1	0	0	0	
Incest	0	0	0	0	
Statutory Rape	1	1	1	0	
Human Trafficking, Commercial Sex Acts	0	0	0	0	
Human Trafficking, Involuntary Servitude	0	0	0	0	
Robbery	0	0	0	0	
Burglary/Breaking and Entering	8	0	0	0	
Larceny/Theft Offenses	20	4	0	0	
Motor Vehicle Theft	3	1	0	0	
Arson	0	0	0	0	
Destruction Of Property	37	5	2	0	
Counterfeiting/Forgery	0	0	0	0	
Fraud Offenses	16	1	0	0	
Embezzlement	0	0	0	0	
Extortion/Blackmail	2	0	0	0	
Bribery	0	0	0	0	
Stolen Property Offenses	0	0	0	0	
Drug/Narcotic Violations	37	25	21	1	
Drug Equipment Violations	32	25	4	0	
Gambling Offenses	0	0	0	0	
Pornography/Obscene Material	0	0	0	0	
Prostitution Offenses	0	0	0	0	
Weapons Law Violations	3	1	1	0	
Animal Cruelty	0	0	0	0	
Total Group "A"	208	83	38	1	

Population:

10,607

	Arrests		
Group "B" Arrests	Adult	Juvenile	
Bad Checks	0	0	
Curfew/Loitering/Vagrancy Violations	0	0	
Disorderly Conduct	0	0	
DUI	17	0	
Drunkenness	0	0	
Family Offenses, Nonviolent	3	0	
Liquor Law Violations	13	1	
Peeping Tom	0	0	
Trespass of Real Property	0	0	
All Other Offenses	28	1	
Total Group "B"	61	2	

Agency 2020 Crime Report

Madison County Total

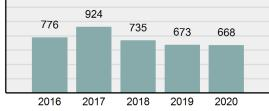
Madison County Total			Population: County:		40,472 Madison		
Offens	se Overview			Offer	-	Arre	ests
		668	Group "A" Offenses	# Reported	# Cleared	Adult	Juvenile
•	Offense Total		Murder	0	0	0	0
•	% change from 2019	-0.74%	Negligent Manslaughter	0	0	0	0
•	# of cleared offenses	387	Rape	3	2	0	0
•	Percent Cleared	57.93%	Sodomy	0	0	0	0
•	Group "A" Crime Rate per	1,650.52	Sexual Assault w/Obj	0	0	0	0
	100,000 population		Fondling	10	3	0	0
•	Summary based reporting	424.99	Aggravated Assault	18	17	14	1
	crime rate per 100,000		Simple Assault	48	32	15	5
	populated is calculated for other state crime		Intimidation	13	2	0	0
	comparisons only.		Kidnapping	1	0	0	0
			Incest	0	0	0	0
Arrest	Overview		Statutory Rape	2	2	1	0
•	Arrest Total	395	Human Trafficking, Commercial Sex Acts	0	0	0	0
•	% change from 2019	-4.36%	Human Trafficking, Involuntary Servitude	0	0	0	0
•	Adult Arrest total	368	Robbery	0	0	0	0
•	Juvenile Arrest total	27	Burglary/Breaking and Entering	26	12	17	0
•	Arrest Rate per 100,000	975.98	Larceny/Theft Offenses	115	49	33	4
	population		Motor Vehicle Theft	10	4	0	1
			Arson	0	0	0	0
			Destruction Of Property	102	26	17	3
			Counterfeiting/Forgery	3	1	1	0
			Fraud Offenses	53	3	1	0
			Embezzlement	1	1	1	0
			Extortion/Blackmail	2	0	0	0
			Bribery	0	0	0	0
			Stolen Property Offenses	1	1	0	0
	Total Offenses - 5 year	trend	Drug/Narcotic Violations	131	114	119	4
			Drug Equipment Violations	123	115	24	2
			Gambling Offenses	0	0	0	0
	924		Pornography/Obscene Material	0	0	0	0

Prostitution Offenses

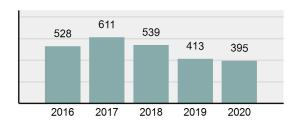
Animal Cruelty

Total Group "A"

Weapons Law Violations



Total Arrests - 5 year trend



	Arrests		
Group "B" Arrests	Adult	Juvenile	
Bad Checks	0	0	
Curfew/Loitering/Vagrancy Violations	0	0	
Disorderly Conduct	4	1	
DUI	32	0	
Drunkenness	0	0	
Family Offenses, Nonviolent	5	0	
Liquor Law Violations	20	2	
Peeping Tom	0	0	
Trespass of Real Property	3	0	
All Other Offenses	59	4	
Total Group "B"	123	7	