Agency 2020 Crime Report

LEWISTON Police Department

Population: 32,886 County: Nez Perce

Offense Total	1,807
% change from 2019	-10.59%
# of cleared offenses	749
Percent Cleared	41.45%
Group "A" Crime Rate per 100,000 population	5,494.74
Summary based reporting crime rate per 100,000 populated is calculated for other state crime comparisons only.	2,545.16
	% change from 2019 # of cleared offenses Percent Cleared Group "A" Crime Rate per 100,000 population Summary based reporting crime rate per 100,000 populated is calculated for other state crime

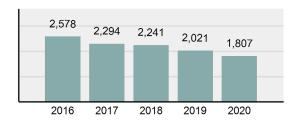
•	% change from 2019	-10.59%
•	# of cleared offenses	749
•	Percent Cleared	41.45%
•	Group "A" Crime Rate per 100,000 population	5,494.74
•	Summary based reporting crime rate per 100,000 populated is calculated for other state crime comparisons only.	2,545.16

Arrest Overview

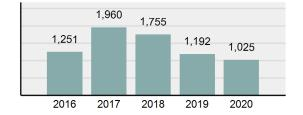
Offense Overview

•	Arrest Total	1,025
•	% change from 2019	-14.01%
•	Adult Arrest total	908
•	Juvenile Arrest total	117
•	Arrest Rate per 100,000	3,116.83

Total Offenses - 5 year trend



Total Arrests - 5 year trend



	Offer	nses	Arre	ests
Group "A" Offenses	# Reported	# Cleared	Adult	Juvenile
Murder	1	1	1	0
Negligent Manslaughter	0	0	0	0
Rape	13	7	3	1
Sodomy	1	0	0	0
Sexual Assault w/Obj	1	1	0	0
Fondling	11	2	2	0
Aggravated Assault	41	34	29	5
Simple Assault	266	214	146	48
Intimidation	16	15	10	0
Kidnapping	1	1	1	0
Incest	2	2	1	0
Statutory Rape	3	1	0	0
Human Trafficking, Commercial Sex Acts	0	0	0	0
Human Trafficking, Involuntary Servitude	0	0	0	0
Robbery	4	4	3	0
Burglary/Breaking and Entering	134	30	39	5
Larceny/Theft Offenses	588	97	79	15
Motor Vehicle Theft	53	6	1	1
Arson	3	2	2	0
Destruction Of Property	271	59	36	7
Counterfeiting/Forgery	35	2	1	0
Fraud Offenses	70	2	0	0
Embezzlement	1	0	0	0
Extortion/Blackmail	0	0	0	0
Bribery	0	0	0	0
Stolen Property Offenses	15	10	4	1
Drug/Narcotic Violations	142	133	104	14
Drug Equipment Violations	124	118	42	5
Gambling Offenses	0	0	0	0
Pornography/Obscene Material	0	0	0	0
Prostitution Offenses	0	0	0	0
Weapons Law Violations	11	8	6	3
Animal Cruelty	0	0	0	0
Total Group "A"	1,807	749	510	105

	Arre	ests
Group "B" Arrests	Adult	Juvenile
Bad Checks	0	0
Curfew/Loitering/Vagrancy Violations	0	0
Disorderly Conduct	51	5
DUI	119	2
Drunkenness	0	0
Family Offenses, Nonviolent	16	1
Liquor Law Violations	12	1
Peeping Tom	0	0
Trespass of Real Property	23	0
All Other Offenses	177	3
Total Group "B"	398	12

Agency 2020 Crime Report

NEZ PERCE County Sheriff's Office

Population: 7,945 County: Nez Perce

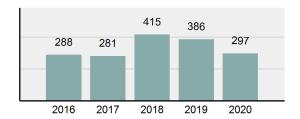
•	Offense Total	297
•	% change from 2019	-23.06%
•	# of cleared offenses	224
•	Percent Cleared	75.42%
•	Group "A" Crime Rate per 100,000 population	3,738.20
•	Summary based reporting crime rate per 100,000 populated is calculated for other state crime comparisons only.	780.37

Arrest Overview

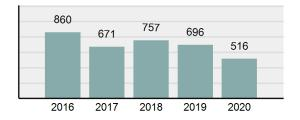
Offense Overview

•	Arrest Total	516
•	% change from 2019	-25.86%
•	Adult Arrest total	502
•	Juvenile Arrest total	14
•	Arrest Rate per 100,000 population	6,494.65

Total Offenses - 5 year trend



Total Arrests - 5 year trend



	Offer	nses	Arre	ests
Group "A" Offenses	# Reported	# Cleared	Adult	Juvenile
Murder	2	2	1	0
Negligent Manslaughter	0	0	1	0
Rape	2	1	0	1
Sodomy	0	0	0	0
Sexual Assault w/Obj	0	0	0	0
Fondling	1	1	1	0
Aggravated Assault	8	7	9	0
Simple Assault	31	30	22	2
Intimidation	0	0	0	0
Kidnapping	0	0	0	0
Incest	0	0	0	0
Statutory Rape	0	0	0	0
Human Trafficking, Commercial Sex Acts	0	0	0	0
Human Trafficking, Involuntary Servitude	0	0	0	0
Robbery	0	0	0	0
Burglary/Breaking and Entering	11	2	2	0
Larceny/Theft Offenses	33	7	4	1
Motor Vehicle Theft	6	2	1	0
Arson	0	0	0	0
Destruction Of Property	15	3	1	0
Counterfeiting/Forgery	1	1	1	0
Fraud Offenses	1	1	1	0
Embezzlement	0	0	0	0
Extortion/Blackmail	0	0	0	0
Bribery	0	0	0	0
Stolen Property Offenses	2	2	6	0
Drug/Narcotic Violations	90	79	76	8
Drug Equipment Violations	91	83	27	1
Gambling Offenses	0	0	0	0
Pornography/Obscene Material	0	0	0	0
Prostitution Offenses	0	0	0	0
Weapons Law Violations	3	3	0	0
Animal Cruelty	0	0	0	0
Total Group "A"	297	224	153	13

	Arre	ests
Group "B" Arrests	Adult	Juvenile
Bad Checks	1	0
Curfew/Loitering/Vagrancy Violations	0	0
Disorderly Conduct	9	0
DUI	65	0
Drunkenness	0	0
Family Offenses, Nonviolent	0	0
Liquor Law Violations	4	1
Peeping Tom	0	0
Trespass of Real Property	5	0
All Other Offenses	265	0
Total Group "B"	349	1

Agency 2020 Crime Report

Nez Perce County Total

Offense Overview

Arrest Overview

Arrest Total

population

% change from 2019

Juvenile Arrest total

Arrest Rate per 100,000

Adult Arrest total

Population: 40.831 County: Nez Perce

Adult

Arrests

Juvenile

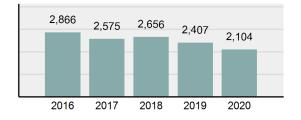
•	Offense Total	2,104
•	% change from 2019	-12.59%
•	# of cleared offenses	973
•	Percent Cleared	46.25%
•	Group "A" Crime Rate per 100,000 population	5,152.95
•	Summary based reporting crime rate per 100,000 populated is calculated for other state crime comparisons only.	2,201.76

2,104	(
•	N
-12.59%	N
973	F
46.25%	S
5,152.95	S
,	F
2,201.76	Δ
,	s
	lı
	K
	lı
	s
1,541	F
-18.38%	F
1,410	F
131	Е
3,774.09	L
	1.

Reported # Cleared Group "A" Offenses **Nurder** Negligent Manslaughter Rape Sodomy Sexual Assault w/Obj ondling Aggravated Assault Simple Assault ntimidation Kidnapping ncest Statutory Rape Human Trafficking, Commercial Sex Acts Human Trafficking, Involuntary Servitude Robbery Burglary/Breaking and Entering arceny/Theft Offenses Motor Vehicle Theft Arson **Destruction Of Property** Counterfeiting/Forgery Fraud Offenses Embezzlement Extortion/Blackmail Bribery Stolen Property Offenses Drug/Narcotic Violations **Drug Equipment Violations** Gambling Offenses Pornography/Obscene Material **Prostitution Offenses** Weapons Law Violations **Animal Cruelty** Total Group "A" 2,104

Offenses

Total Offenses - 5 year trend



|--|

2 111	2,631	2,512			
2,111			1,888	1,541	
2016	2017	2018	2019	2020	

	Arrests	
Group "B" Arrests	Adult	Juvenile
Bad Checks	1	0
Curfew/Loitering/Vagrancy Violations	0	0
Disorderly Conduct	60	5
DUI	184	2
Drunkenness	0	0
Family Offenses, Nonviolent	16	1
Liquor Law Violations	16	2
Peeping Tom	0	0
Trespass of Real Property	28	0
All Other Offenses	442	3
Total Group "B"	747	13