# **Agency 2020 Crime Report**

## **AMERICAN FALLS Police Department**

Population: 4,298 County: Power

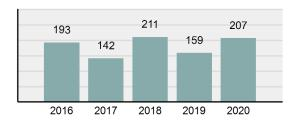
	0 0 10. 1.0	
•	Offense Total	207
•	% change from 2019	30.19%
•	# of cleared offenses	104
•	Percent Cleared	50.24%
•	Group "A" Crime Rate per 100,000 population	4,816.19
•	Summary based reporting crime rate per 100,000 populated is calculated for other state crime comparisons only.	1,791.53

#### **Arrest Overview**

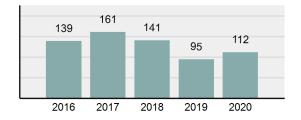
Offense Overview

•	Arrest Total	112
•	% change from 2019	17.89%
•	Adult Arrest total	98
•	Juvenile Arrest total	14
•	Arrest Rate per 100,000 population	2,605.86

### Total Offenses - 5 year trend



#### Total Arrests - 5 year trend



	Offer	nses	Arre	ests
Group "A" Offenses	# Reported	# Cleared	Adult	Juvenile
Murder	0	0	0	0
Negligent Manslaughter	0	0	0	0
Rape	0	0	0	0
Sodomy	0	0	0	0
Sexual Assault w/Obj	0	0	0	0
Fondling	4	1	0	0
Aggravated Assault	8	6	5	0
Simple Assault	40	35	15	3
Intimidation	0	0	0	0
Kidnapping	0	0	0	0
Incest	0	0	0	0
Statutory Rape	0	0	0	0
Human Trafficking, Commercial Sex Acts	0	0	0	0
Human Trafficking, Involuntary Servitude	0	0	0	0
Robbery	0	0	0	0
Burglary/Breaking and Entering	17	1	0	0
Larceny/Theft Offenses	40	21	5	0
Motor Vehicle Theft	11	1	0	0
Arson	1	1	1	0
Destruction Of Property	36	7	3	0
Counterfeiting/Forgery	2	1	1	0
Fraud Offenses	2	0	0	0
Embezzlement	0	0	0	0
Extortion/Blackmail	0	0	0	0
Bribery	0	0	0	0
Stolen Property Offenses	3	1	0	0
Drug/Narcotic Violations	18	12	13	1
Drug Equipment Violations	24	16	5	2
Gambling Offenses	0	0	0	0
Pornography/Obscene Material	0	0	0	0
Prostitution Offenses	0	0	0	0
Weapons Law Violations	1	1	1	0
Animal Cruelty	0	0	0	0
Total Group "A"	207	104	49	6

	Arrests		
Group "B" Arrests	Adult	Juvenile	
Bad Checks	0	0	
Curfew/Loitering/Vagrancy Violations	0	1	
Disorderly Conduct	0	0	
DUI	17	0	
Drunkenness	0	0	
Family Offenses, Nonviolent	0	0	
Liquor Law Violations	1	1	
Peeping Tom	0	0	
Trespass of Real Property	2	0	
All Other Offenses	29	6	
Total Group "B"	49	8	

# **Agency 2020 Crime Report**

## **POWER County Sheriff's Office**

Population: 3,404 County: Power

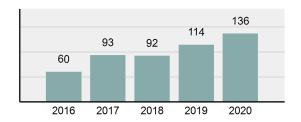
•	Offense Total	136
•	% change from 2019	19.3%
•	# of cleared offenses	48
•	Percent Cleared	35.29%
•	Group "A" Crime Rate per 100,000 population	3,995.30
•	Summary based reporting crime rate per 100,000 populated is calculated for other state crime comparisons only.	2,144.54

#### **Arrest Overview**

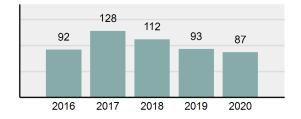
Offense Overview

•	Arrest Total	87
•	% change from 2019	-6.45%
•	Adult Arrest total	83
•	Juvenile Arrest total	4
•	Arrest Rate per 100,000 population	2,555.82

### Total Offenses - 5 year trend



#### Total Arrests - 5 year trend



	Offenses		Arrests	
Group "A" Offenses	# Reported	# Cleared	Adult	Juvenile
Murder	0	0	0	0
Negligent Manslaughter	0	0	0	0
Rape	2	1	0	0
Sodomy	0	0	0	0
Sexual Assault w/Obj	0	0	0	0
Fondling	3	0	0	0
Aggravated Assault	14	11	5	0
Simple Assault	15	7	4	0
Intimidation	0	0	0	0
Kidnapping	0	0	0	0
Incest	0	0	0	0
Statutory Rape	0	0	0	0
Human Trafficking, Commercial Sex Acts	0	0	0	0
Human Trafficking, Involuntary Servitude	0	0	0	0
Robbery	0	0	0	0
Burglary/Breaking and Entering	12	1	1	0
Larceny/Theft Offenses	30	4	0	0
Motor Vehicle Theft	14	1	1	0
Arson	1	0	0	0
Destruction Of Property	14	1	0	1
Counterfeiting/Forgery	0	0	0	0
Fraud Offenses	2	1	0	0
Embezzlement	0	0	0	0
Extortion/Blackmail	0	0	0	0
Bribery	0	0	0	0
Stolen Property Offenses	7	1	0	0
Drug/Narcotic Violations	8	7	6	2
Drug Equipment Violations	11	10	5	0
Gambling Offenses	0	0	0	0
Pornography/Obscene Material	0	0	0	0
Prostitution Offenses	0	0	0	0
Weapons Law Violations	3	3	2	0
Animal Cruelty	0	0	0	0
Total Group "A"	136	48	24	3

	Arrests		
Group "B" Arrests	Adult	Juvenile	
Bad Checks	0	0	
Curfew/Loitering/Vagrancy Violations	0	0	
Disorderly Conduct	0	0	
DUI	11	0	
Drunkenness	0	0	
Family Offenses, Nonviolent	0	0	
Liquor Law Violations	1	0	
Peeping Tom	0	0	
Trespass of Real Property	1	0	
All Other Offenses	46	1	
Total Group "B"	59	1	

# **Agency 2020 Crime Report**

## **Power County Total**

Offense Overview

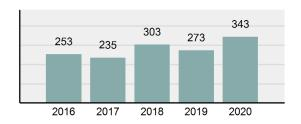
Population: 7,702 County: Power

•	Offense Total	343
•	% change from 2019	25.64%
•	# of cleared offenses	152
•	Percent Cleared	44.31%
•	Group "A" Crime Rate per 100,000 population	4,453.39
•	Summary based reporting crime rate per 100,000 populated is calculated for other state crime comparisons only.	1,947.55

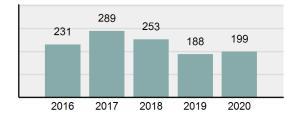
Arrest	Overview
Airest	O T C: T I C II

•	Arrest Total	199
•	% change from 2019	5.85%
•	Adult Arrest total	181
•	Juvenile Arrest total	18
•	Arrest Rate per 100,000 population	2,583.74

### Total Offenses - 5 year trend



#### Total Arrests - 5 year trend



	Offenses		Arrests	
Group "A" Offenses	# Reported	# Cleared	Adult	Juvenile
Murder	0	0	0	0
Negligent Manslaughter	0	0	0	0
Rape	2	1	0	0
Sodomy	0	0	0	0
Sexual Assault w/Obj	0	0	0	0
Fondling	7	1	0	0
Aggravated Assault	22	17	10	0
Simple Assault	55	42	19	3
Intimidation	0	0	0	0
Kidnapping	0	0	0	0
Incest	0	0	0	0
Statutory Rape	0	0	0	0
Human Trafficking, Commercial Sex Acts	0	0	0	0
Human Trafficking, Involuntary Servitude	0	0	0	0
Robbery	0	0	0	0
Burglary/Breaking and Entering	29	2	1	0
Larceny/Theft Offenses	70	25	5	0
Motor Vehicle Theft	25	2	1	0
Arson	2	1	1	0
Destruction Of Property	50	8	3	1
Counterfeiting/Forgery	2	1	1	0
Fraud Offenses	4	1	0	0
Embezzlement	0	0	0	0
Extortion/Blackmail	0	0	0	0
Bribery	0	0	0	0
Stolen Property Offenses	10	2	0	0
Drug/Narcotic Violations	26	19	19	3
Drug Equipment Violations	35	26	10	2
Gambling Offenses	0	0	0	0
Pornography/Obscene Material	0	0	0	0
Prostitution Offenses	0	0	0	0
Weapons Law Violations	4	4	3	0
Animal Cruelty	0	0	0	0
Total Group "A"	343	152	73	9

	Arrests	
Group "B" Arrests	Adult	Juvenile
Bad Checks	0	0
Curfew/Loitering/Vagrancy Violations	0	1
Disorderly Conduct	0	0
DUI	28	0
Drunkenness	0	0
Family Offenses, Nonviolent	0	0
Liquor Law Violations	2	1
Peeping Tom	0	0
Trespass of Real Property	3	0
All Other Offenses	75	7
Total Group "B"	108	9