Agency 2020 Crime Report

ID LOTTERY

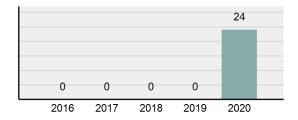
Offense Overview

•	Offense Total	24
•	% change from 2019	0
•	# of cleared offenses	9
•	Percent Cleared	37.5%

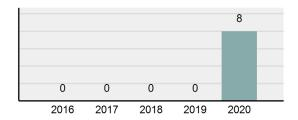
Arrest Overview

•	Arrest Total	8
•	% change from 2019	0
•	Adult Arrest total	8
•	Juvenile Arrest total	0

Total Offenses - 5 year trend



Total Arrests - 5 year trend



	Offe	nses	Arre	sts
Group "A" Offenses	# Reported	# Cleared	Adult	Juvenile
Murder	0	0	0	0
Negligent Manslaughter	0	0	0	0
Rape	0	0	0	0
Sodomy	0	0	0	0
Sexual Assault w/Obj	0	0	0	0
Fondling	0	0	0	0
Aggravated Assault	0	0	0	0
Simple Assault	0	0	0	0
Intimidation	0	0	0	0
Kidnapping	0	0	0	0
Incest	0	0	0	0
Statutory Rape	0	0	0	0
Human Trafficking, Commercial Sex Acts	0	0	0	0
Human Trafficking, Involuntary Servitude	0	0	0	0
Robbery	0	0	0	0
Burglary/Breaking and Entering	0	0	0	0
Larceny/Theft Offenses	19	7	8	0
Motor Vehicle Theft	0	0	0	0
Arson	0	0	0	0
Destruction Of Property	2	0	0	0
Counterfeiting/Forgery	0	0	0	0
Fraud Offenses	0	0	0	0
Embezzlement	3	2	0	0
Extortion/Blackmail	0	0	0	0
Bribery	0	0	0	0
Stolen Property Offenses	0	0	0	0
Drug/Narcotic Violations	0	0	0	0
Drug Equipment Violations	0	0	0	0
Gambling Offenses	0	0	0	0
Pornography/Obscene Material	0	0	0	0
Prostitution Offenses	0	0	0	0
Weapons Law Violations	0	0	0	0
Animal Cruelty	0	0	0	0
Total Group "A"	24	9	8	0

	Arrests		
Group "B" Arrests	Adult	Juvenile	
Bad Checks	0	0	
Curfew/Loitering/Vagrancy Violations	0	0	
Disorderly Conduct	0	0	
DUI	0	0	
Drunkenness	0	0	
Family Offenses, Nonviolent	0	0	
Liquor Law Violations	0	0	
Peeping Tom	0	0	
Trespass of Real Property	0	0	
All Other Offenses	0	0	
Total Group "B"	0	0	

Agency 2020 Crime Report

ID STATE POLICE

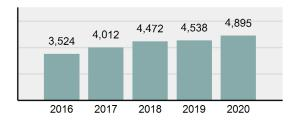
Offense Overview

•	Offense Total	4,895
•	% change from 2019	7.87%
•	# of cleared offenses	3,960
•	Percent Cleared	80.9%

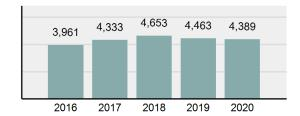
Arrest Overview

•	Arrest Total	4,389
•	% change from 2019	-1.66%
•	Adult Arrest total	4,278
•	Juvenile Arrest total	111

Total Offenses - 5 year trend



Total Arrests - 5 year trend



	Offenses		Arrests	
Group "A" Offenses	# Reported	# Cleared	Adult	Juvenile
Murder	5	0	0	0
Negligent Manslaughter	0	0	0	0
Rape	13	2	2	0
Sodomy	0	0	0	0
Sexual Assault w/Obj	0	0	0	0
Fondling	17	0	0	0
Aggravated Assault	24	13	9	1
Simple Assault	40	21	17	0
Intimidation	16	5	1	0
Kidnapping	3	2	1	0
Incest	0	0	0	0
Statutory Rape	0	0	0	0
Human Trafficking, Commercial Sex Acts	0	0	0	0
Human Trafficking, Involuntary Servitude	0	0	0	0
Robbery	0	0	0	0
Burglary/Breaking and Entering	4	1	2	0
Larceny/Theft Offenses	17	8	10	1
Motor Vehicle Theft	8	7	9	2
Arson	0	0	0	0
Destruction Of Property	17	7	3	0
Counterfeiting/Forgery	5	4	1	0
Fraud Offenses	35	25	32	2
Embezzlement	0	0	0	0
Extortion/Blackmail	2	0	0	0
Bribery	1	0	0	0
Stolen Property Offenses	52	50	43	1
Drug/Narcotic Violations	2,325	1,868	1779	50
Drug Equipment Violations	2,260	1,905	286	7
Gambling Offenses	2	0	0	0
Pornography/Obscene Material	0	0	0	0
Prostitution Offenses	3	0	0	0
Weapons Law Violations	46	42	22	1
Animal Cruelty	0	0	0	0
Total Group "A"	4,895	3,960	2,217	65

	Arrests		
Group "B" Arrests	Adult	Juvenile	
Bad Checks	0	0	
Curfew/Loitering/Vagrancy Violations	1	1	
Disorderly Conduct	7	0	
DUI	1,393	17	
Drunkenness	3	0	
Family Offenses, Nonviolent	1	0	
Liquor Law Violations	140	6	
Peeping Tom	0	0	
Trespass of Real Property	4	0	
All Other Offenses	512	22	
Total Group "B"	2,061	46	

Agency 2020 Crime Report

IDAHO ATTORNEY GENERAL

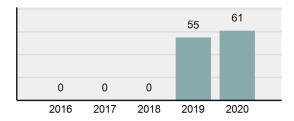
Offense Overview

•	Offense Total	61
•	% change from 2019	10.91%
•	# of cleared offenses	20
•	Percent Cleared	32.79%

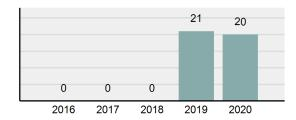
Arrest Overview

•	Arrest Total	20
•	% change from 2019	-4.76%
•	Adult Arrest total	20
	Invenile Arrest total	0

Total Offenses - 5 year trend



Total Arrests - 5 year trend



	Offenses		Arrests	
Group "A" Offenses	# Reported	# Cleared	Adult	Juvenile
Murder	0	0	0	0
Negligent Manslaughter	0	0	0	0
Rape	0	0	0	0
Sodomy	0	0	0	0
Sexual Assault w/Obj	0	0	0	0
Fondling	0	0	0	0
Aggravated Assault	0	0	0	0
Simple Assault	0	0	0	0
Intimidation	1	0	0	0
Kidnapping	0	0	0	0
Incest	0	0	0	0
Statutory Rape	0	0	0	0
Human Trafficking, Commercial Sex Acts	0	0	0	0
Human Trafficking, Involuntary Servitude	0	0	0	0
Robbery	0	0	0	0
Burglary/Breaking and Entering	0	0	0	0
Larceny/Theft Offenses	0	0	0	0
Motor Vehicle Theft	0	0	0	0
Arson	0	0	0	0
Destruction Of Property	0	0	0	0
Counterfeiting/Forgery	16	0	0	0
Fraud Offenses	24	0	0	0
Embezzlement	0	0	0	0
Extortion/Blackmail	0	0	0	0
Bribery	0	0	0	0
Stolen Property Offenses	0	0	0	0
Drug/Narcotic Violations	0	0	0	0
Drug Equipment Violations	0	0	0	0
Gambling Offenses	0	0	0	0
Pornography/Obscene Material	20	20	20	0
Prostitution Offenses	0	0	0	0
Weapons Law Violations	0	0	0	0
Animal Cruelty	0	0	0	0
Total Group "A"	61	20	20	0

	Arrests		
Group "B" Arrests	Adult	Juvenile	
Bad Checks	0	0	
Curfew/Loitering/Vagrancy Violations	0	0	
Disorderly Conduct	0	0	
DUI	0	0	
Drunkenness	0	0	
Family Offenses, Nonviolent	0	0	
Liquor Law Violations	0	0	
Peeping Tom	0	0	
Trespass of Real Property	0	0	
All Other Offenses	0	0	
Total Group "B"	0	0	