Agency 2020 Crime Report

IDAHO CITY Police Department

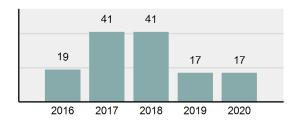
Population: 470 County: Boise

Offense Overview			
•	Offense Total	17	
•	% change from 2019	0%	
•	# of cleared offenses	10	
•	Percent Cleared	58.82%	
•	Group "A" Crime Rate per 100,000 population	3,617.02	
•	Summary based reporting crime rate per 100,000 populated is calculated for other state crime comparisons only.	425.53	

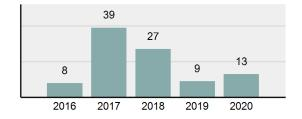
Arrest Overview

•	Arrest Total	13
•	% change from 2019	44.44%
•	Adult Arrest total	13
•	Juvenile Arrest total	0
•	Arrest Rate per 100,000 population	2,765.96

Total Offenses - 5 year trend



Total Arrests - 5 year trend



	Offer	nses	Arre	ests
Group "A" Offenses	# Reported	# Cleared	Adult	Juvenile
Murder	0	0	0	0
Negligent Manslaughter	0	0	0	0
Rape	2	0	0	0
Sodomy	0	0	0	0
Sexual Assault w/Obj	0	0	0	0
Fondling	0	0	0	0
Aggravated Assault	0	0	0	0
Simple Assault	2	1	1	0
Intimidation	0	0	0	0
Kidnapping	0	0	0	0
Incest	0	0	0	0
Statutory Rape	0	0	0	0
Human Trafficking, Commercial Sex Acts	0	0	0	0
Human Trafficking, Involuntary Servitude	0	0	0	0
Robbery	0	0	0	0
Burglary/Breaking and Entering	0	0	0	0
Larceny/Theft Offenses	0	0	0	0
Motor Vehicle Theft	0	0	0	0
Arson	0	0	0	0
Destruction Of Property	2	1	2	0
Counterfeiting/Forgery	0	0	0	0
Fraud Offenses	0	0	0	0
Embezzlement	0	0	0	0
Extortion/Blackmail	0	0	0	0
Bribery	0	0	0	0
Stolen Property Offenses	0	0	0	0
Drug/Narcotic Violations	6	4	4	0
Drug Equipment Violations	5	4	0	0
Gambling Offenses	0	0	0	0
Pornography/Obscene Material	0	0	0	0
Prostitution Offenses	0	0	0	0
Weapons Law Violations	0	0	0	0
Animal Cruelty	0	0	0	0
Total Group "A"	17	10	7	0

	Arrests		
Group "B" Arrests	Adult	Juvenile	
Bad Checks	0	0	
Curfew/Loitering/Vagrancy Violations	1	0	
Disorderly Conduct	0	0	
DUI	1	0	
Drunkenness	0	0	
Family Offenses, Nonviolent	0	0	
Liquor Law Violations	1	0	
Peeping Tom	0	0	
Trespass of Real Property	0	0	
All Other Offenses	3	0	
Total Group "B"	6	0	

Agency 2020 Crime Report

BOISE County Sheriff's Office

Population: 7,519 County: Boise

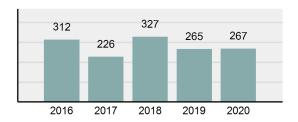
•	Offense Total	267
•	% change from 2019	0.75%
•	# of cleared offenses	147
•	Percent Cleared	55.06%
•	Group "A" Crime Rate per 100,000 population	3,551.00
•	Summary based reporting crime rate per 100,000 populated is calculated for other state crime comparisons only.	1,077.27

Arrest	

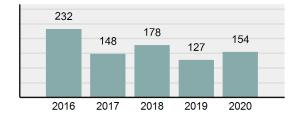
Offense Overview

•	Arrest Total	154
•	% change from 2019	21.26%
•	Adult Arrest total	152
•	Juvenile Arrest total	2
•	Arrest Rate per 100,000 population	2,048.14

Total Offenses - 5 year trend



Total Arrests - 5 year trend



	Offenses		Arrests	
Group "A" Offenses	# Reported	# Cleared	Adult	Juvenile
Murder	0	0	0	0
Negligent Manslaughter	0	0	0	0
Rape	3	1	0	0
Sodomy	0	0	0	0
Sexual Assault w/Obj	1	0	0	0
Fondling	5	2	0	0
Aggravated Assault	25	16	11	1
Simple Assault	51	34	16	0
Intimidation	17	10	3	0
Kidnapping	0	0	0	0
Incest	0	0	0	0
Statutory Rape	0	0	0	0
Human Trafficking, Commercial Sex Acts	0	0	0	0
Human Trafficking, Involuntary Servitude	0	0	0	0
Robbery	0	0	0	0
Burglary/Breaking and Entering	6	1	0	0
Larceny/Theft Offenses	36	4	0	0
Motor Vehicle Theft	9	4	3	0
Arson	2	1	0	0
Destruction Of Property	14	5	4	0
Counterfeiting/Forgery	2	0	0	0
Fraud Offenses	12	0	0	0
Embezzlement	0	0	0	0
Extortion/Blackmail	0	0	0	0
Bribery	0	0	0	0
Stolen Property Offenses	1	1	1	0
Drug/Narcotic Violations	33	29	19	1
Drug Equipment Violations	37	28	11	0
Gambling Offenses	0	0	0	0
Pornography/Obscene Material	2	2	0	0
Prostitution Offenses	0	0	0	0
Weapons Law Violations	11	9	5	0
Animal Cruelty	0	0	0	0
Total Group "A"	267	147	73	2

	Arrests		
Group "B" Arrests	Adult	Juvenile	
Bad Checks	0	0	
Curfew/Loitering/Vagrancy Violations	0	0	
Disorderly Conduct	4	0	
DUI	37	0	
Drunkenness	1	0	
Family Offenses, Nonviolent	0	0	
Liquor Law Violations	2	0	
Peeping Tom	0	0	
Trespass of Real Property	5	0	
All Other Offenses	30	0	
Total Group "B"	79	0	

Agency 2020 Crime Report

Boise County Total

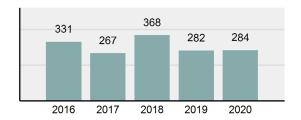
Population: 7,989 County: Boise

Offense Overview			
•	Offense Total	284	
•	% change from 2019	0.71%	
•	# of cleared offenses	157	
•	Percent Cleared	55.28%	
•	Group "A" Crime Rate per 100,000 population	3,554.89	
•	Summary based reporting crime rate per 100,000 populated is calculated for other state crime comparisons only.	1,038.93	

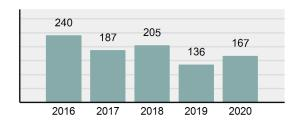
Arrest Overview

•	Arrest Total	167
•	% change from 2019	22.79%
•	Adult Arrest total	165
•	Juvenile Arrest total	2
•	Arrest Rate per 100,000 population	2,090.37

Total Offenses - 5 year trend



Total Arrests - 5 year trend



	Offenses		Arrests	
Group "A" Offenses	# Reported	# Cleared	Adult	Juvenile
Murder	0	0	0	0
Negligent Manslaughter	0	0	0	0
Rape	5	1	0	0
Sodomy	0	0	0	0
Sexual Assault w/Obj	1	0	0	0
Fondling	5	2	0	0
Aggravated Assault	25	16	11	1
Simple Assault	53	35	17	0
Intimidation	17	10	3	0
Kidnapping	0	0	0	0
Incest	0	0	0	0
Statutory Rape	0	0	0	0
Human Trafficking, Commercial Sex Acts	0	0	0	0
Human Trafficking, Involuntary Servitude	0	0	0	0
Robbery	0	0	0	0
Burglary/Breaking and Entering	6	1	0	0
Larceny/Theft Offenses	36	4	0	0
Motor Vehicle Theft	9	4	3	0
Arson	2	1	0	0
Destruction Of Property	16	6	6	0
Counterfeiting/Forgery	2	0	0	0
Fraud Offenses	12	0	0	0
Embezzlement	0	0	0	0
Extortion/Blackmail	0	0	0	0
Bribery	0	0	0	0
Stolen Property Offenses	1	1	1	0
Drug/Narcotic Violations	39	33	23	1
Drug Equipment Violations	42	32	11	0
Gambling Offenses	0	0	0	0
Pornography/Obscene Material	2	2	0	0
Prostitution Offenses	0	0	0	0
Weapons Law Violations	11	9	5	0
Animal Cruelty	0	0	0	0
Total Group "A"	284	157	80	2

	Arrests	
Group "B" Arrests	Adult	Juvenile
Bad Checks	0	0
Curfew/Loitering/Vagrancy Violations	1	0
Disorderly Conduct	4	0
DUI	38	0
Drunkenness	1	0
Family Offenses, Nonviolent	0	0
Liquor Law Violations	3	0
Peeping Tom	0	0
Trespass of Real Property	5	0
All Other Offenses	33	0
Total Group "B"	85	0