## **PONDERAY Police Department**

Population: 1,170 County: Bonner

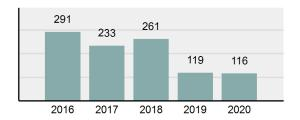
•	Offense Total	116
•	% change from 2019	-2.52%
•	# of cleared offenses	95
•	Percent Cleared	81.9%
•	Group "A" Crime Rate per 100,000 population	9,914.53
•	Summary based reporting crime rate per 100,000 populated is calculated for other state crime comparisons only.	2,393.16

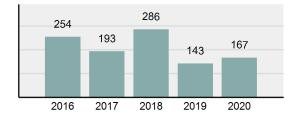
#### **Arrest Overview**

Offense Overview

•	Arrest Total	167
•	% change from 2019	16.78%
•	Adult Arrest total	158
•	Juvenile Arrest total	9
•	Arrest Rate per 100,000 population	14,273.50

### Total Offenses - 5 year trend





	Offer	nses	Arre	ests
Group "A" Offenses	# Reported	# Cleared	Adult	Juvenile
Murder	0	0	0	0
Negligent Manslaughter	0	0	0	0
Rape	0	0	0	0
Sodomy	0	0	0	0
Sexual Assault w/Obj	0	0	0	0
Fondling	1	0	1	0
Aggravated Assault	1	1	1	1
Simple Assault	13	13	8	2
Intimidation	2	2	3	0
Kidnapping	0	0	0	0
Incest	0	0	0	0
Statutory Rape	1	1	0	0
Human Trafficking, Commercial Sex Acts	0	0	0	0
Human Trafficking, Involuntary Servitude	0	0	0	0
Robbery	0	0	0	0
Burglary/Breaking and Entering	1	1	7	0
Larceny/Theft Offenses	25	15	11	1
Motor Vehicle Theft	1	0	0	0
Arson	0	0	0	0
Destruction Of Property	3	0	1	0
Counterfeiting/Forgery	1	1	0	0
Fraud Offenses	1	0	0	0
Embezzlement	0	0	0	0
Extortion/Blackmail	0	0	0	0
Bribery	0	0	0	0
Stolen Property Offenses	0	0	0	0
Drug/Narcotic Violations	36	32	24	1
Drug Equipment Violations	24	23	2	0
Gambling Offenses	0	0	0	0
Pornography/Obscene Material	0	0	0	0
Prostitution Offenses	0	0	0	0
Weapons Law Violations	6	6	1	0
Animal Cruelty	0	0	0	0
Total Group "A"	116	95	59	5

	Arrests		
Group "B" Arrests	Adult	Juvenile	
Bad Checks	0	0	
Curfew/Loitering/Vagrancy Violations	0	0	
Disorderly Conduct	3	0	
DUI	21	0	
Drunkenness	0	0	
Family Offenses, Nonviolent	1	0	
Liquor Law Violations	1	1	
Peeping Tom	0	0	
Trespass of Real Property	3	0	
All Other Offenses	70	3	
Total Group "B"	99	4	

## PRIEST RIVER Police Department

Population: 1,911 County: Bonner

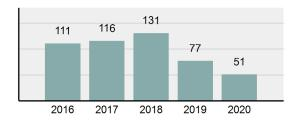
•	Offense Total	51
•	% change from 2019	-33.77%
•	# of cleared offenses	40
•	Percent Cleared	78.43%
•	Group "A" Crime Rate per 100,000 population	2,668.76
•	Summary based reporting crime rate per 100,000 populated is calculated for other state crime comparisons only.	1,255.89

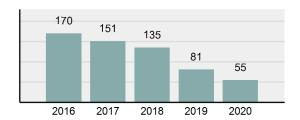
#### **Arrest Overview**

Offense Overview

•	Arrest Total	55
•	% change from 2019	-32.1%
•	Adult Arrest total	51
•	Juvenile Arrest total	4
•	Arrest Rate per 100,000 population	2,878.07

### Total Offenses - 5 year trend





	Offer	nses	Arre	ests
Group "A" Offenses	# Reported	# Cleared	Adult	Juvenile
Murder	0	0	0	0
Negligent Manslaughter	0	0	0	0
Rape	0	0	1	0
Sodomy	0	0	0	0
Sexual Assault w/Obj	0	0	0	0
Fondling	2	2	1	0
Aggravated Assault	0	0	1	0
Simple Assault	6	5	0	0
Intimidation	0	0	0	0
Kidnapping	0	0	0	0
Incest	0	0	0	0
Statutory Rape	0	0	0	0
Human Trafficking, Commercial Sex Acts	0	0	0	0
Human Trafficking, Involuntary Servitude	0	0	0	0
Robbery	1	1	0	0
Burglary/Breaking and Entering	3	1	0	1
Larceny/Theft Offenses	18	15	14	1
Motor Vehicle Theft	2	0	0	0
Arson	0	0	0	0
Destruction Of Property	3	2	0	0
Counterfeiting/Forgery	2	1	0	0
Fraud Offenses	1	0	0	0
Embezzlement	0	0	0	0
Extortion/Blackmail	0	0	0	0
Bribery	0	0	0	0
Stolen Property Offenses	1	1	0	0
Drug/Narcotic Violations	6	6	3	0
Drug Equipment Violations	5	5	3	0
Gambling Offenses	0	0	0	0
Pornography/Obscene Material	0	0	0	0
Prostitution Offenses	0	0	0	0
Weapons Law Violations	1	1	0	0
Animal Cruelty	0	0	0	0
Total Group "A"	51	40	23	2

	Arrests		
Group "B" Arrests	Adult	Juvenile	
Bad Checks	0	0	
Curfew/Loitering/Vagrancy Violations	0	0	
Disorderly Conduct	1	0	
DUI	4	0	
Drunkenness	0	0	
Family Offenses, Nonviolent	0	0	
Liquor Law Violations	0	0	
Peeping Tom	0	0	
Trespass of Real Property	1	0	
All Other Offenses	22	2	
Total Group "B"	28	2	

## **SANDPOINT Police Department**

Population: 9,111 County: Bonner

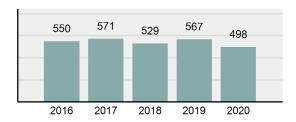
•	Offense Total	498
•	% change from 2019	-12.17%
•	# of cleared offenses	195
•	Percent Cleared	39.16%
•	Group "A" Crime Rate per 100,000 population	5,465.92
•	Summary based reporting crime rate per 100,000 populated is calculated for other state crime comparisons only.	1,986.61

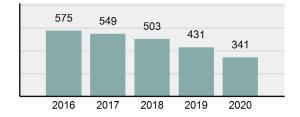
Arrest	Overview

Offense Overview

•	Arrest Total	341
•	% change from 2019	-20.88%
•	Adult Arrest total	292
•	Juvenile Arrest total	49
•	Arrest Rate per 100,000 population	3,742.73

### Total Offenses - 5 year trend





	Offer	nses	Arre	ests
Group "A" Offenses	# Reported	# Cleared	Adult	Juvenile
Murder	0	0	0	0
Negligent Manslaughter	0	0	0	0
Rape	1	1	3	0
Sodomy	0	0	0	0
Sexual Assault w/Obj	0	0	0	0
Fondling	22	7	3	0
Aggravated Assault	4	3	6	1
Simple Assault	88	36	27	2
Intimidation	1	1	0	1
Kidnapping	0	0	0	0
Incest	0	0	0	0
Statutory Rape	0	0	0	0
Human Trafficking, Commercial Sex Acts	0	0	0	0
Human Trafficking, Involuntary Servitude	0	0	0	0
Robbery	0	0	0	0
Burglary/Breaking and Entering	49	11	1	13
Larceny/Theft Offenses	120	15	13	3
Motor Vehicle Theft	7	1	0	0
Arson	0	0	0	0
Destruction Of Property	51	4	1	6
Counterfeiting/Forgery	7	2	2	0
Fraud Offenses	10	1	1	0
Embezzlement	0	0	0	0
Extortion/Blackmail	0	0	0	0
Bribery	0	0	0	0
Stolen Property Offenses	1	1	2	0
Drug/Narcotic Violations	81	66	60	10
Drug Equipment Violations	54	45	5	2
Gambling Offenses	0	0	0	0
Pornography/Obscene Material	0	0	0	0
Prostitution Offenses	0	0	0	0
Weapons Law Violations	2	1	0	1
Animal Cruelty	0	0	0	0
Total Group "A"	498	195	124	39

	Arrests		
Group "B" Arrests	Adult	Juvenile	
Bad Checks	0	0	
Curfew/Loitering/Vagrancy Violations	0	0	
Disorderly Conduct	0	0	
DUI	69	0	
Drunkenness	0	1	
Family Offenses, Nonviolent	0	0	
Liquor Law Violations	5	2	
Peeping Tom	0	0	
Trespass of Real Property	5	0	
All Other Offenses	89	7	
Total Group "B"	168	10	

## **BONNER County Sheriff's Office**

Population: 34,465 County: Bonner

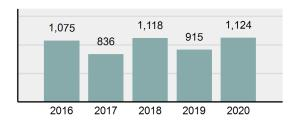
•	Offense Total	1,124
•	% change from 2019	22.84%
•	# of cleared offenses	595
•	Percent Cleared	52.94%
•	Group "A" Crime Rate per 100,000 population	3,261.28
•	Summary based reporting crime rate per 100,000 populated is calculated for other state crime comparisons only.	1,024.23

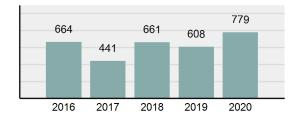
#### **Arrest Overview**

Offense Overview

•	Arrest Total	779
•	% change from 2019	28.13%
•	Adult Arrest total	760
•	Juvenile Arrest total	19
•	Arrest Rate per 100,000 population	2,260.26

### Total Offenses - 5 year trend





	Offer	nses	Arre	ests
Group "A" Offenses	# Reported	# Cleared	Adult	Juvenile
Murder	2	2	3	0
Negligent Manslaughter	0	0	0	0
Rape	9	5	3	0
Sodomy	1	0	0	0
Sexual Assault w/Obj	0	0	0	0
Fondling	25	8	9	0
Aggravated Assault	40	35	14	3
Simple Assault	139	88	32	1
Intimidation	3	2	1	0
Kidnapping	4	2	2	0
Incest	0	0	0	0
Statutory Rape	4	3	0	0
Human Trafficking, Commercial Sex Acts	0	0	0	0
Human Trafficking, Involuntary Servitude	0	0	0	0
Robbery	0	0	0	0
Burglary/Breaking and Entering	92	14	18	2
Larceny/Theft Offenses	180	24	14	0
Motor Vehicle Theft	28	3	0	0
Arson	2	1	0	0
Destruction Of Property	97	9	4	2
Counterfeiting/Forgery	5	1	0	0
Fraud Offenses	31	1	0	0
Embezzlement	2	0	0	0
Extortion/Blackmail	0	0	0	0
Bribery	0	0	0	0
Stolen Property Offenses	7	6	4	0
Drug/Narcotic Violations	250	208	169	6
Drug Equipment Violations	185	168	26	1
Gambling Offenses	0	0	0	0
Pornography/Obscene Material	1	1	1	0
Prostitution Offenses	0	0	0	0
Weapons Law Violations	17	14	2	0
Animal Cruelty	0	0	0	0
Total Group "A"	1,124	595	302	15

	Arrests		
Group "B" Arrests	Adult	Juvenile	
Bad Checks	0	0	
Curfew/Loitering/Vagrancy Violations	0	0	
Disorderly Conduct	2	0	
DUI	92	0	
Drunkenness	1	0	
Family Offenses, Nonviolent	2	0	
Liquor Law Violations	10	0	
Peeping Tom	0	0	
Trespass of Real Property	10	0	
All Other Offenses	341	4	
Total Group "B"	458	4	

## **Bonner County Total**

Offense Overview

Population: 46,657 County: Bonner

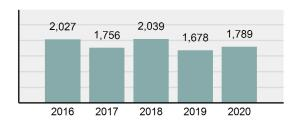
•	Offense Total	1,789
•	% change from 2019	6.62%
•	# of cleared offenses	925
•	Percent Cleared	51.7%
•	Group "A" Crime Rate per 100,000 population	3,834.37
•	Summary based reporting crime rate per 100,000 populated is calculated for other state crime comparisons only.	1,255.97

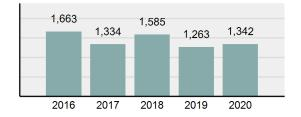
•	Offense Total	1,789
•	% change from 2019	6.62%
•	# of cleared offenses	925
•	Percent Cleared	51.7%
•	Group "A" Crime Rate per 100,000 population	3,834.37
•	Summary based reporting crime rate per 100,000 populated is calculated for other state crime comparisons only.	1,255.97

#### **Arrest Overview**

•	Arrest Total	1,342
•	% change from 2019	6.25%
•	Adult Arrest total	1,261
•	Juvenile Arrest total	81
•	Arrest Rate per 100,000 population	2,876.31

### Total Offenses - 5 year trend





	Offenses		Arrests	
Group "A" Offenses	# Reported	# Cleared	Adult	Juvenile
Murder	2	2	3	0
Negligent Manslaughter	0	0	0	0
Rape	10	6	7	0
Sodomy	1	0	0	0
Sexual Assault w/Obj	0	0	0	0
Fondling	50	17	14	0
Aggravated Assault	45	39	22	5
Simple Assault	246	142	67	5
Intimidation	6	5	4	1
Kidnapping	4	2	2	0
Incest	0	0	0	0
Statutory Rape	5	4	0	0
Human Trafficking, Commercial Sex Acts	0	0	0	0
Human Trafficking, Involuntary Servitude	0	0	0	0
Robbery	1	1	0	0
Burglary/Breaking and Entering	145	27	26	16
Larceny/Theft Offenses	343	69	52	5
Motor Vehicle Theft	38	4	0	0
Arson	2	1	0	0
Destruction Of Property	154	15	6	8
Counterfeiting/Forgery	15	5	2	0
Fraud Offenses	43	2	1	0
Embezzlement	2	0	0	0
Extortion/Blackmail	0	0	0	0
Bribery	0	0	0	0
Stolen Property Offenses	9	8	6	0
Drug/Narcotic Violations	373	312	256	17
Drug Equipment Violations	268	241	36	3
Gambling Offenses	0	0	0	0
Pornography/Obscene Material	1	1	1	0
Prostitution Offenses	0	0	0	0
Weapons Law Violations	26	22	3	1
Animal Cruelty	0	0	0	0
Total Group "A"	1,789	925	508	61

	Arrests		
Group "B" Arrests	Adult	Juvenile	
Bad Checks	0	0	
Curfew/Loitering/Vagrancy Violations	0	0	
Disorderly Conduct	6	0	
DUI	186	0	
Drunkenness	1	1	
Family Offenses, Nonviolent	3	0	
Liquor Law Violations	16	3	
Peeping Tom	0	0	
Trespass of Real Property	19	0	
All Other Offenses	522	16	
Total Group "B"	753	20	