Agency 2021 Crime Report

Group "A" Offenses

Negligent Manslaughter

Murder

Rape

RIGBY Police Department

Offense Overview

Population: 4,482 County: Jefferson

Adult

Arrests

Juvenile

Offenses

Cleared

Reported

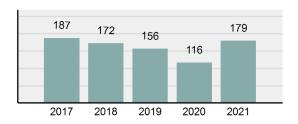
•	Offense Total	179
•	% change from 2020	54.31%
•	# of cleared offenses	96
•	Percent Cleared	53.63%
•	Group "A" Crime Rate per 100,000 population	3,993.75
•	Summary based reporting crime rate per 100,000 populated is calculated for other state crime comparisons only.	1,137.88

• (Offense Total	179
• (% change from 2020	54.31%
• ;	# of cleared offenses	96
•	Percent Cleared	53.63%
	Group "A" Crime Rate per 100,000 population	3,993.75
(Summary based reporting crime rate per 100,000 populated is calculated for other state crime comparisons only.	1,137.88
Arrest O	verview	

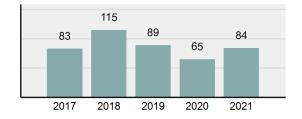
Arrest Total 29.23% % change from 2020 Adult Arrest total Juvenile Arrest total 1,874.16 Arrest Rate per 100,000 population

Sodomy Sexual Assault w/Obj Fondling Aggravated Assault Simple Assault Intimidation Kidnapping Incest Statutory Rape Human Trafficking, Commercial Sex Acts Human Trafficking, Involuntary Servitude Robbery Burglary/Breaking and Entering Larceny/Theft Offenses Motor Vehicle Theft Arson **Destruction Of Property** Counterfeiting/Forgery Fraud Offenses Embezzlement Extortion/Blackmail Bribery Stolen Property Offenses Drug/Narcotic Violations **Drug Equipment Violations** Gambling Offenses Pornography/Obscene Material **Prostitution Offenses** Weapons Law Violations **Animal Cruelty** Total Group "A"

Total Offenses - 5 year trend



Total Arrests - 5 year trend



	Arrests	
Group "B" Arrests	Adult	Juvenile
Bad Checks	0	0
Curfew/Loitering/Vagrancy Violations	0	0
Disorderly Conduct	3	0
DUI	13	0
Drunkenness	0	0
Family Offenses, Nonviolent	0	0
Liquor Law Violations	1	0
Peeping Tom	0	0
Trespass of Real Property	2	0
All Other Offenses	12	0
Total Group "B"	31	0

Agency 2021 Crime Report

JEFFERSON County Sheriff's Office

Population: 27,336 County: Jefferson

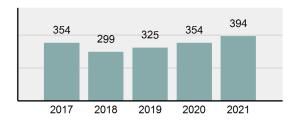
	0.000.000	
•	Offense Total	394
•	% change from 2020	11.3%
•	# of cleared offenses	142
•	Percent Cleared	36.04%
•	Group "A" Crime Rate per 100,000 population	1,441.32
•	Summary based reporting crime rate per 100,000 populated is calculated for other state crime comparisons only.	504.83

Arrest Overview

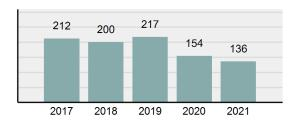
Offense Overview

•	Arrest Total	136
•	% change from 2020	-11.69%
•	Adult Arrest total	103
•	Juvenile Arrest total	33
•	Arrest Rate per 100,000 population	497.51

Total Offenses - 5 year trend



Total Arrests - 5 year trend



	Offenses		Arrests	
Group "A" Offenses	# Reported	# Cleared	Adult	Juvenile
Murder	1	0	0	0
Negligent Manslaughter	0	0	0	0
Rape	2	1	1	0
Sodomy	0	0	0	0
Sexual Assault w/Obj	0	0	0	0
Fondling	14	14	0	5
Aggravated Assault	21	19	10	2
Simple Assault	53	33	16	4
Intimidation	14	4	0	0
Kidnapping	0	0	0	0
Incest	0	0	0	0
Statutory Rape	0	0	0	0
Human Trafficking, Commercial Sex Acts	0	0	0	0
Human Trafficking, Involuntary Servitude	0	0	0	0
Robbery	1	1	0	0
Burglary/Breaking and Entering	17	3	2	1
Larceny/Theft Offenses	88	7	5	1
Motor Vehicle Theft	8	4	2	2
Arson	0	0	0	0
Destruction Of Property	53	3	0	2
Counterfeiting/Forgery	4	0	0	0
Fraud Offenses	44	2	0	1
Embezzlement	0	0	0	0
Extortion/Blackmail	0	0	0	0
Bribery	0	0	0	0
Stolen Property Offenses	1	0	0	0
Drug/Narcotic Violations	31	23	15	6
Drug Equipment Violations	33	24	2	0
Gambling Offenses	0	0	0	0
Pornography/Obscene Material	0	0	0	0
Prostitution Offenses	0	0	0	0
Weapons Law Violations	9	4	0	3
Animal Cruelty	0	0	0	0
Total Group "A"	394	142	53	27

	Arrests		
Group "B" Arrests	Adult	Juvenile	
Bad Checks	0	0	
Curfew/Loitering/Vagrancy Violations	0	0	
Disorderly Conduct	3	6	
DUI	29	0	
Drunkenness	0	0	
Family Offenses, Nonviolent	0	0	
Liquor Law Violations	1	0	
Peeping Tom	0	0	
Trespass of Real Property	2	0	
All Other Offenses	15	0	
Total Group "B"	50	6	

Agency 2021 Crime Report

Jefferson County Total

Offense Overview

Arrest Overview

Arrest Total

% change from 2020

Arrest Rate per 100,000

Adult Arrest total Juvenile Arrest total Population: 31,818 County: Jefferson

Adult

Arrests

Juvenile

•	Offense Total	573
•	% change from 2020	21.91%
•	# of cleared offenses	238
•	Percent Cleared	41.54%
•	Group "A" Crime Rate per 100,000 population	1,800.87
•	Summary based reporting crime rate per 100,000 populated is calculated for other state crime comparisons only.	594.00

	Offer	ises
Group "A" Offenses	# Reported	# Cleared
Murder	2	1
Negligent Manslaughter	0	0
Rape	3	1
Sodomy	0	0
Sexual Assault w/Obj	0	0
Fondling	15	15
Aggravated Assault	24	21
Simple Assault	72	43
Intimidation	19	7
Kidnapping	0	0
Incest	0	0
Statutory Rape	0	0
Human Trafficking, Commercial Sex Acts	0	0
Human Trafficking, Involuntary Servitude	0	0
Robbery	1	1
Burglary/Breaking and Entering	21	6
Larceny/Theft Offenses	127	12
Motor Vehicle Theft	11	5
Arson	0	0

220

186

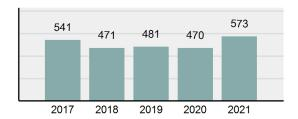
34

0.46%

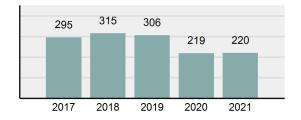
691.43

population

Total Offenses - 5 year trend



Total Arrests - 5 year trend



Negligent Manslaughter	0	0	0	0
Rape	3	1	1	0
Sodomy	0	0	0	0
Sexual Assault w/Obj	0	0	0	0
Fondling	15	15	0	5
Aggravated Assault	24	21	11	2
Simple Assault	72	43	20	4
Intimidation	19	7	0	0
Kidnapping	0	0	0	0
Incest	0	0	0	0
Statutory Rape	0	0	0	0
Human Trafficking, Commercial Sex Acts	0	0	0	0
Human Trafficking, Involuntary Servitude	0	0	0	0
Robbery	1	1	0	0
Burglary/Breaking and Entering	21	6	3	1
Larceny/Theft Offenses	127	12	8	1
Motor Vehicle Theft	11	5	2	2
Arson	0	0	0	0
Destruction Of Property	67	5	1	2
Counterfeiting/Forgery	6	0	0	0
Fraud Offenses	54	2	0	1
Embezzlement	0	0	0	0
Extortion/Blackmail	0	0	0	0
Bribery	0	0	0	0
Stolen Property Offenses	1	0	0	0
Drug/Narcotic Violations	70	58	48	6
Drug Equipment Violations	67	56	9	1
Gambling Offenses	0	0	0	0
Pornography/Obscene Material	0	0	0	0
Prostitution Offenses	0	0	0	0
Weapons Law Violations	12	4	0	3
Animal Cruelty	1	1	1	0
Total Group "A"	573	238	105	28
	Arrests			

Offenses

	Arrests		
Group "B" Arrests	Adult	Juvenile	
Bad Checks	0	0	
Curfew/Loitering/Vagrancy Violations	0	0	
Disorderly Conduct	6	6	
DUI	42	0	
Drunkenness	0	0	
Family Offenses, Nonviolent	0	0	
Liquor Law Violations	2	0	
Peeping Tom	0	0	
Trespass of Real Property	4	0	
All Other Offenses	27	0	
Total Group "B"	81	6	