# **Agency 2021 Crime Report**

## JEROME Police Department

Population: 12,231 County: Jerome

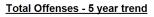
•	Offense Total	485
•	% change from 2020	-30.22%
•	# of cleared offenses	271
•	Percent Cleared	55.88%
•	Group "A" Crime Rate per 100,000 population	3,965.33
•	Summary based reporting crime rate per 100,000 populated is calculated for other state crime comparisons only.	1,398.09

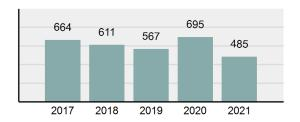
485	
-30.22%	
271	
55.88%	
3,965.33	
1,398.09	
232	
-30.95%	

## **Arrest Overview**

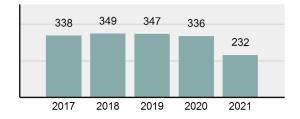
Offense Overview

•	Arrest Total	232
•	% change from 2020	-30.95%
•	Adult Arrest total	190
•	Juvenile Arrest total	42
•	Arrest Rate per 100,000 population	1,896.82





### Total Arrests - 5 year trend



	Offenses		Arrests	
Group "A" Offenses	# Reported	# Cleared	Adult	Juvenile
Murder	0	0	1	0
Negligent Manslaughter	0	0	0	0
Rape	17	13	5	0
Sodomy	3	3	0	1
Sexual Assault w/Obj	0	0	0	0
Fondling	9	3	1	0
Aggravated Assault	24	20	11	2
Simple Assault	49	42	11	6
Intimidation	7	5	3	0
Kidnapping	3	3	1	0
Incest	0	0	0	0
Statutory Rape	1	1	0	0
Human Trafficking, Commercial Sex Acts	0	0	0	0
Human Trafficking, Involuntary Servitude	0	0	0	0
Robbery	2	1	0	0
Burglary/Breaking and Entering	20	4	3	1
Larceny/Theft Offenses	85	11	7	0
Motor Vehicle Theft	20	3	2	0
Arson	3	2	0	4
Destruction Of Property	58	14	5	1
Counterfeiting/Forgery	3	0	1	0
Fraud Offenses	20	4	1	0
Embezzlement	1	1	1	0
Extortion/Blackmail	5	0	0	0
Bribery	0	0	0	0
Stolen Property Offenses	1	1	3	0
Drug/Narcotic Violations	71	69	44	19
Drug Equipment Violations	65	62	15	0
Gambling Offenses	0	0	0	0
Pornography/Obscene Material	4	2	0	1
Prostitution Offenses	0	0	0	0
Weapons Law Violations	14	7	4	0
Animal Cruelty	0	0	0	0
Total Group "A"	485	271	119	35

	Arrests	
Group "B" Arrests	Adult	Juvenile
Bad Checks	0	0
Curfew/Loitering/Vagrancy Violations	0	0
Disorderly Conduct	8	4
DUI	41	1
Drunkenness	0	0
Family Offenses, Nonviolent	0	0
Liquor Law Violations	1	0
Peeping Tom	0	0
Trespass of Real Property	5	0
All Other Offenses	16	2
Total Group "B"	71	7

# **Agency 2021 Crime Report**

## JEROME County Sheriff's Office

Population: 13,180 County: Jerome

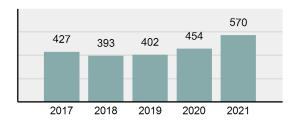
Offense Overview			
•	Offense Total	570	
•	% change from 2020	25.55%	
•	# of cleared offenses	324	
•	Percent Cleared	56.84%	
•	Group "A" Crime Rate per 100,000 population	4,324.73	
•	Summary based reporting crime rate per 100,000 populated is calculated for other state crime comparisons only.	1,449.17	

•	Offense Total	570
•	% change from 2020	25.55%
•	# of cleared offenses	324
•	Percent Cleared	56.84%
•	Group "A" Crime Rate per 100,000 population	4,324.73
•	Summary based reporting crime rate per 100,000 populated is calculated for other state crime comparisons only.	1,449.17

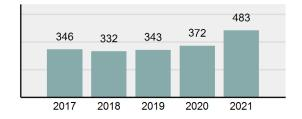
### **Arrest Overview**

•	Arrest Total	483
•	% change from 2020	29.84%
•	Adult Arrest total	463
•	Juvenile Arrest total	20
•	Arrest Rate per 100,000 population	3,664.64

## Total Offenses - 5 year trend



### Total Arrests - 5 year trend



	Offenses		Arrests	
Group "A" Offenses	# Reported	# Cleared	Adult	Juvenile
Murder	0	0	0	0
Negligent Manslaughter	0	0	0	0
Rape	2	2	2	0
Sodomy	1	0	0	0
Sexual Assault w/Obj	0	0	0	0
Fondling	5	2	2	0
Aggravated Assault	42	28	26	0
Simple Assault	52	30	20	0
Intimidation	4	0	0	0
Kidnapping	1	1	1	0
Incest	0	0	0	0
Statutory Rape	0	0	0	0
Human Trafficking, Commercial Sex Acts	0	0	0	0
Human Trafficking, Involuntary Servitude	0	0	0	0
Robbery	0	0	0	0
Burglary/Breaking and Entering	42	18	13	1
Larceny/Theft Offenses	79	19	14	0
Motor Vehicle Theft	24	8	2	0
Arson	2	0	0	0
Destruction Of Property	44	10	4	0
Counterfeiting/Forgery	4	0	0	0
Fraud Offenses	15	1	1	0
Embezzlement	0	0	0	0
Extortion/Blackmail	0	0	0	0
Bribery	0	0	0	0
Stolen Property Offenses	8	2	0	0
Drug/Narcotic Violations	123	103	108	7
Drug Equipment Violations	109	92	18	0
Gambling Offenses	0	0	0	0
Pornography/Obscene Material	0	0	0	0
Prostitution Offenses	0	0	0	0
Weapons Law Violations	13	8	4	1
Animal Cruelty	0	0	0	0
Total Group "A"	570	324	215	9

	Arrests	
Group "B" Arrests	Adult	Juvenile
Bad Checks	0	0
Curfew/Loitering/Vagrancy Violations	0	0
Disorderly Conduct	6	0
DUI	48	1
Drunkenness	0	0
Family Offenses, Nonviolent	0	0
Liquor Law Violations	9	0
Peeping Tom	0	0
Trespass of Real Property	0	0
All Other Offenses	185	10
Total Group "B"	248	11

# **Agency 2021 Crime Report**

## **Jerome County Total**

Offense Overview

Population: 25,411 County: Jerome

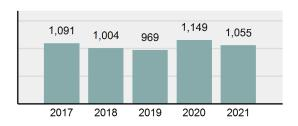
•	Offense Total	1,055
•	% change from 2020	-8.18%
•	# of cleared offenses	595
•	Percent Cleared	56.4%
•	Group "A" Crime Rate per 100,000 population	4,151.75
•	Summary based reporting crime rate per 100,000 populated is calculated for other state crime comparisons only.	1,424.58

•	Offense Total	1,055
•	% change from 2020	-8.18%
•	# of cleared offenses	595
•	Percent Cleared	56.4%
•	Group "A" Crime Rate per 100,000 population	4,151.75
•	Summary based reporting crime rate per 100,000 populated is calculated for other state crime comparisons only.	1,424.58
roct	Overview	

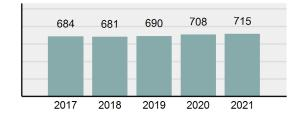
#### **Arrest Overview**

•	Arrest Total	715
•	% change from 2020	0.99%
•	Adult Arrest total	653
•	Juvenile Arrest total	62
•	Arrest Rate per 100,000 population	2,813.74

## Total Offenses - 5 year trend



### Total Arrests - 5 year trend



	Offenses		Arrests	
Group "A" Offenses	# Reported	# Cleared	Adult	Juvenile
Murder	0	0	1	0
Negligent Manslaughter	0	0	0	0
Rape	19	15	7	0
Sodomy	4	3	0	1
Sexual Assault w/Obj	0	0	0	0
Fondling	14	5	3	0
Aggravated Assault	66	48	37	2
Simple Assault	101	72	31	6
Intimidation	11	5	3	0
Kidnapping	4	4	2	0
Incest	0	0	0	0
Statutory Rape	1	1	0	0
Human Trafficking, Commercial Sex Acts	0	0	0	0
Human Trafficking, Involuntary Servitude	0	0	0	0
Robbery	2	1	0	0
Burglary/Breaking and Entering	62	22	16	2
Larceny/Theft Offenses	164	30	21	0
Motor Vehicle Theft	44	11	4	0
Arson	5	2	0	4
Destruction Of Property	102	24	9	1
Counterfeiting/Forgery	7	0	1	0
Fraud Offenses	35	5	2	0
Embezzlement	1	1	1	0
Extortion/Blackmail	5	0	0	0
Bribery	0	0	0	0
Stolen Property Offenses	9	3	3	0
Drug/Narcotic Violations	194	172	152	26
Drug Equipment Violations	174	154	33	0
Gambling Offenses	0	0	0	0
Pornography/Obscene Material	4	2	0	1
Prostitution Offenses	0	0	0	0
Weapons Law Violations	27	15	8	1
Animal Cruelty	0	0	0	0
Total Group "A"	1,055	595	334	44

	Arrests	
Group "B" Arrests	Adult	Juvenile
Bad Checks	0	0
Curfew/Loitering/Vagrancy Violations	0	0
Disorderly Conduct	14	4
DUI	89	2
Drunkenness	0	0
Family Offenses, Nonviolent	0	0
Liquor Law Violations	10	0
Peeping Tom	0	0
Trespass of Real Property	5	0
All Other Offenses	201	12
Total Group "B"	319	18