## **CHUBBUCK Police Department**

Population: 16,168 County: Bannock

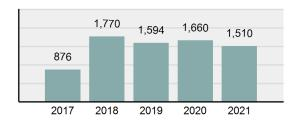
•	Offense Total	1,510
•	% change from 2020	-9.04%
•	# of cleared offenses	449
•	Percent Cleared	29.74%
•	Group "A" Crime Rate per 100,000 population	9,339.44
•	Summary based reporting crime rate per 100,000 populated is calculated for other state crime comparisons only.	2,944.09

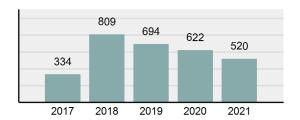
#### **Arrest Overview**

Offense Overview

•	Arrest Total	520
•	% change from 2020	-16.4%
•	Adult Arrest total	483
•	Juvenile Arrest total	37
•	Arrest Rate per 100,000 population	3,216.23

### Total Offenses - 5 year trend





	Offer	nses	Arre	ests
Group "A" Offenses	# Reported	# Cleared	Adult	Juvenile
Murder	0	0	0	0
Negligent Manslaughter	0	0	0	0
Rape	4	1	0	0
Sodomy	2	1	0	1
Sexual Assault w/Obj	4	2	1	0
Fondling	6	2	1	1
Aggravated Assault	41	20	10	1
Simple Assault	288	139	41	3
Intimidation	51	6	0	0
Kidnapping	8	4	1	0
Incest	0	0	0	0
Statutory Rape	1	1	1	0
Human Trafficking, Commercial Sex Acts	0	0	0	0
Human Trafficking, Involuntary Servitude	0	0	0	0
Robbery	5	1	0	0
Burglary/Breaking and Entering	62	12	2	4
Larceny/Theft Offenses	332	75	64	3
Motor Vehicle Theft	29	5	0	4
Arson	3	2	0	2
Destruction Of Property	94	16	6	1
Counterfeiting/Forgery	21	3	3	0
Fraud Offenses	223	22	4	1
Embezzlement	3	2	2	0
Extortion/Blackmail	4	0	0	0
Bribery	0	0	0	0
Stolen Property Offenses	3	3	4	0
Drug/Narcotic Violations	143	71	46	1
Drug Equipment Violations	113	58	5	1
Gambling Offenses	0	0	0	0
Pornography/Obscene Material	5	1	0	0
Prostitution Offenses	0	0	0	0
Weapons Law Violations	62	1	0	0
Animal Cruelty	3	1	1	0
Total Group "A"	1,510	449	192	23

	Arrests		
Group "B" Arrests	Adult	Juvenile	
Bad Checks	0	0	
Curfew/Loitering/Vagrancy Violations	0	0	
Disorderly Conduct	5	6	
DUI	33	1	
Drunkenness	14	0	
Family Offenses, Nonviolent	2	0	
Liquor Law Violations	5	0	
Peeping Tom	0	0	
Trespass of Real Property	8	0	
All Other Offenses	224	7	
Total Group "B"	291	14	

## **POCATELLO Police Department**

Population: 57,306 County: Bannock

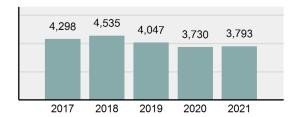
	0 0 101 11011	
•	Offense Total	3,793
•	% change from 2020	1.69%
•	# of cleared offenses	1,520
•	Percent Cleared	40.07%
•	Group "A" Crime Rate per 100,000 population	6,618.85
•	Summary based reporting crime rate per 100,000 populated is calculated for other state crime comparisons only.	2,296.44

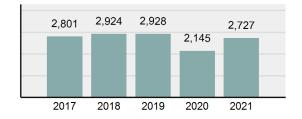
#### **Arrest Overview**

Offense Overview

•	Arrest Total	2,727
•	% change from 2020	27.13%
•	Adult Arrest total	1,994
•	Juvenile Arrest total	733
•	Arrest Rate per 100,000 population	4,758.66

### Total Offenses - 5 year trend





	Offer	nses	Arre	ests
Group "A" Offenses	# Reported	# Cleared	Adult	Juvenile
Murder	4	3	1	0
Negligent Manslaughter	0	0	0	0
Rape	19	9	3	2
Sodomy	4	1	1	0
Sexual Assault w/Obj	3	1	1	0
Fondling	34	11	5	3
Aggravated Assault	154	102	68	13
Simple Assault	698	416	225	62
Intimidation	58	36	21	7
Kidnapping	5	4	4	0
Incest	0	0	0	0
Statutory Rape	0	0	0	0
Human Trafficking, Commercial Sex Acts	0	0	0	0
Human Trafficking, Involuntary Servitude	0	0	0	0
Robbery	10	6	8	0
Burglary/Breaking and Entering	183	39	30	9
Larceny/Theft Offenses	821	160	115	38
Motor Vehicle Theft	122	15	7	5
Arson	3	1	0	2
Destruction Of Property	330	103	41	30
Counterfeiting/Forgery	64	15	8	0
Fraud Offenses	406	52	17	1
Embezzlement	7	4	1	1
Extortion/Blackmail	1	0	0	0
Bribery	0	0	0	0
Stolen Property Offenses	12	9	10	3
Drug/Narcotic Violations	426	279	214	35
Drug Equipment Violations	354	226	23	15
Gambling Offenses	0	0	0	0
Pornography/Obscene Material	11	2	1	3
Prostitution Offenses	0	0	0	0
Weapons Law Violations	64	26	10	12
Animal Cruelty	0	0	0	0
Total Group "A"	3,793	1,520	814	241

	Arrests		
Group "B" Arrests	Adult	Juvenile	
Bad Checks	2	0	
Curfew/Loitering/Vagrancy Violations	0	31	
Disorderly Conduct	82	98	
DUI	288	4	
Drunkenness	80	1	
Family Offenses, Nonviolent	41	0	
Liquor Law Violations	25	12	
Peeping Tom	0	0	
Trespass of Real Property	63	2	
All Other Offenses	599	344	
Total Group "B"	1,180	492	

## **BANNOCK County Sheriff's Office**

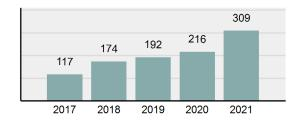
Population: 18,131 County: Bannock

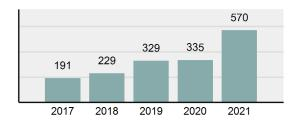
Offense Overview			
•	Offense Total	309	
•	% change from 2020	43.06%	
•	# of cleared offenses	169	
•	Percent Cleared	54.69%	
•	Group "A" Crime Rate per 100,000 population	1,704.26	
•	Summary based reporting crime rate per 100,000 populated is calculated for other state crime comparisons only.	512.93	

#### **Arrest Overview**

•	Arrest Total	570
•	% change from 2020	70.15%
•	Adult Arrest total	542
•	Juvenile Arrest total	28
•	Arrest Rate per 100,000 population	3,143.79

### Total Offenses - 5 year trend





	Offer	nses	Arre	ests
Group "A" Offenses	# Reported	# Cleared	Adult	Juvenile
Murder	0	0	0	0
Negligent Manslaughter	0	0	0	0
Rape	2	0	0	0
Sodomy	0	0	0	0
Sexual Assault w/Obj	0	0	0	0
Fondling	5	5	2	0
Aggravated Assault	13	12	9	0
Simple Assault	51	42	23	2
Intimidation	6	6	3	0
Kidnapping	0	0	0	0
Incest	0	0	0	0
Statutory Rape	0	0	0	0
Human Trafficking, Commercial Sex Acts	0	0	0	0
Human Trafficking, Involuntary Servitude	0	0	0	0
Robbery	0	0	0	0
Burglary/Breaking and Entering	22	0	0	0
Larceny/Theft Offenses	47	5	3	2
Motor Vehicle Theft	9	1	0	0
Arson	0	0	0	0
Destruction Of Property	47	10	4	3
Counterfeiting/Forgery	0	0	0	0
Fraud Offenses	0	0	1	0
Embezzlement	0	0	0	0
Extortion/Blackmail	0	0	0	0
Bribery	0	0	0	0
Stolen Property Offenses	1	1	1	0
Drug/Narcotic Violations	52	43	34	2
Drug Equipment Violations	51	41	8	1
Gambling Offenses	0	0	0	0
Pornography/Obscene Material	0	0	0	0
Prostitution Offenses	0	0	0	0
Weapons Law Violations	3	3	3	0
Animal Cruelty	0	0	0	0
Total Group "A"	309	169	91	10

	Arrests		
Group "B" Arrests	Adult	Juvenile	
Bad Checks	0	0	
Curfew/Loitering/Vagrancy Violations	0	0	
Disorderly Conduct	8	4	
DUI	38	0	
Drunkenness	6	0	
Family Offenses, Nonviolent	2	0	
Liquor Law Violations	7	1	
Peeping Tom	0	0	
Trespass of Real Property	9	0	
All Other Offenses	381	13	
Total Group "B"	451	18	

## **Bannock County Total**

Offense Overview

Population: 91,605 County: Bannock

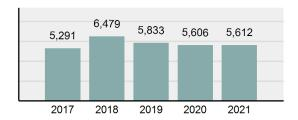
•	Offense Total	5,612
•	% change from 2020	0.11%
•	# of cleared offenses	2,138
•	Percent Cleared	38.1%
•	Group "A" Crime Rate per 100,000 population	6,126.30
•	Summary based reporting crime rate per 100,000 populated is calculated for other state crime comparisons only.	2,057.75

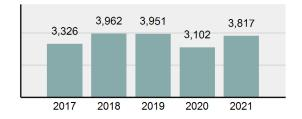
•	Offense Total	5,612
•	% change from 2020	0.11%
•	# of cleared offenses	2,138
•	Percent Cleared	38.1%
•	Group "A" Crime Rate per 100,000 population	6,126.30
•	Summary based reporting crime rate per 100,000 populated is calculated for other state crime comparisons only.	2,057.75
rest	Overview	

### Ar

•	Arrest Total	3,817
•	% change from 2020	23.05%
•	Adult Arrest total	3,019
•	Juvenile Arrest total	798
•	Arrest Rate per 100,000 population	4,166.80

### Total Offenses - 5 year trend





	Offenses		Arrests	
Group "A" Offenses	# Reported	# Cleared	Adult	Juvenile
Murder	4	3	1	0
Negligent Manslaughter	0	0	0	0
Rape	25	10	3	2
Sodomy	6	2	1	1
Sexual Assault w/Obj	7	3	2	0
Fondling	45	18	8	4
Aggravated Assault	208	134	87	14
Simple Assault	1,037	597	289	67
Intimidation	115	48	24	7
Kidnapping	13	8	5	0
Incest	0	0	0	0
Statutory Rape	1	1	1	0
Human Trafficking, Commercial Sex Acts	0	0	0	0
Human Trafficking, Involuntary Servitude	0	0	0	0
Robbery	15	7	8	0
Burglary/Breaking and Entering	267	51	32	13
Larceny/Theft Offenses	1,200	240	182	43
Motor Vehicle Theft	160	21	7	9
Arson	6	3	0	4
Destruction Of Property	471	129	51	34
Counterfeiting/Forgery	85	18	11	0
Fraud Offenses	629	74	22	2
Embezzlement	10	6	3	1
Extortion/Blackmail	5	0	0	0
Bribery	0	0	0	0
Stolen Property Offenses	16	13	15	3
Drug/Narcotic Violations	621	393	294	38
Drug Equipment Violations	518	325	36	17
Gambling Offenses	0	0	0	0
Pornography/Obscene Material	16	3	1	3
Prostitution Offenses	0	0	0	0
Weapons Law Violations	129	30	13	12
Animal Cruelty	3	1	1	0
Total Group "A"	5,612	2,138	1,097	274

	Arrests		
Group "B" Arrests	Adult	Juvenile	
Bad Checks	2	0	
Curfew/Loitering/Vagrancy Violations	0	31	
Disorderly Conduct	95	108	
DUI	359	5	
Drunkenness	100	1	
Family Offenses, Nonviolent	45	0	
Liquor Law Violations	37	13	
Peeping Tom	0	0	
Trespass of Real Property	80	2	
All Other Offenses	1,204	364	
Total Group "B"	1,922	524	