Agency 2021 Crime Report

LEWISTON Police Department

Population: 33,153
County: Nez Perce

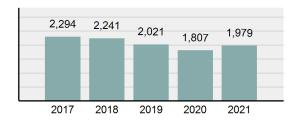
	0 0 101 11011	
•	Offense Total	1,979
•	% change from 2020	9.52%
•	# of cleared offenses	868
•	Percent Cleared	43.86%
•	Group "A" Crime Rate per 100,000 population	5,969.29
•	Summary based reporting crime rate per 100,000 populated is calculated for other state crime comparisons only.	2,443.22

Arrest	Overview

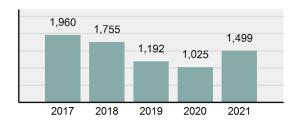
Offense Overview

•	Arrest Total	1,499
•	% change from 2020	46.24%
•	Adult Arrest total	1,358
•	Juvenile Arrest total	141
•	Arrest Rate per 100,000 population	4,521.46

Total Offenses - 5 year trend



Total Arrests - 5 year trend



	Offenses		Arre	ests
Group "A" Offenses	# Reported	# Cleared	Adult	Juvenile
Murder	4	2	2	1
Negligent Manslaughter	1	1	1	0
Rape	19	11	6	1
Sodomy	2	0	0	0
Sexual Assault w/Obj	1	0	0	0
Fondling	27	7	5	4
Aggravated Assault	34	26	22	9
Simple Assault	268	206	159	29
Intimidation	35	30	19	3
Kidnapping	1	0	0	0
Incest	4	0	0	0
Statutory Rape	1	0	0	0
Human Trafficking, Commercial Sex Acts	0	0	0	0
Human Trafficking, Involuntary Servitude	0	0	0	0
Robbery	2	1	2	0
Burglary/Breaking and Entering	158	33	44	8
Larceny/Theft Offenses	553	87	72	13
Motor Vehicle Theft	39	5	1	0
Arson	1	1	1	1
Destruction Of Property	254	70	36	16
Counterfeiting/Forgery	10	0	1	0
Fraud Offenses	129	3	0	1
Embezzlement	5	1	0	0
Extortion/Blackmail	0	0	0	0
Bribery	0	0	0	0
Stolen Property Offenses	12	4	0	1
Drug/Narcotic Violations	198	182	159	12
Drug Equipment Violations	196	186	56	5
Gambling Offenses	0	0	0	0
Pornography/Obscene Material	3	1	0	2
Prostitution Offenses	0	0	0	0
Weapons Law Violations	22	11	4	1
Animal Cruelty	0	0	0	0
Total Group "A"	1,979	868	590	107

	Arrests	
Group "B" Arrests	Adult	Juvenile
Bad Checks	0	0
Curfew/Loitering/Vagrancy Violations	0	0
Disorderly Conduct	81	10
DUI	128	4
Drunkenness	0	0
Family Offenses, Nonviolent	17	2
Liquor Law Violations	10	3
Peeping Tom	0	0
Trespass of Real Property	21	2
All Other Offenses	511	13
Total Group "B"	768	34

Agency 2021 Crime Report

NEZ PERCE County Sheriff's Office

Population: 8,752
County: Nez Perce

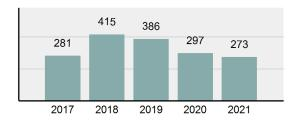
•	Offense Total	273
•	% change from 2020	-8.08%
•	# of cleared offenses	207
•	Percent Cleared	75.82%
•	Group "A" Crime Rate per 100,000 population	3,119.29
•	Summary based reporting crime rate per 100,000 populated is calculated for other state crime comparisons only.	651.28

Arrest	Overview
Allest	CACIAICM

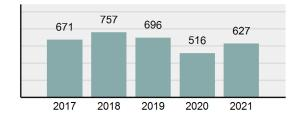
Offense Overview

•	Arrest Total	627
•	% change from 2020	21.51%
•	Adult Arrest total	620
•	Juvenile Arrest total	7
•	Arrest Rate per 100,000 population	7,164.08

Total Offenses - 5 year trend



Total Arrests - 5 year trend



	Offenses		Arrests	
Group "A" Offenses	# Reported	# Cleared	Adult	Juvenile
Murder	0	0	0	0
Negligent Manslaughter	0	0	0	0
Rape	3	0	0	0
Sodomy	0	0	0	0
Sexual Assault w/Obj	0	0	0	0
Fondling	2	2	0	0
Aggravated Assault	8	8	9	0
Simple Assault	28	28	25	1
Intimidation	0	0	0	0
Kidnapping	0	0	0	0
Incest	0	0	0	0
Statutory Rape	0	0	0	0
Human Trafficking, Commercial Sex Acts	0	0	0	0
Human Trafficking, Involuntary Servitude	0	0	0	0
Robbery	0	0	0	0
Burglary/Breaking and Entering	17	5	6	0
Larceny/Theft Offenses	27	3	4	0
Motor Vehicle Theft	2	0	1	0
Arson	0	0	0	0
Destruction Of Property	14	7	4	1
Counterfeiting/Forgery	2	0	0	0
Fraud Offenses	0	0	1	0
Embezzlement	1	0	0	0
Extortion/Blackmail	0	0	0	0
Bribery	0	0	0	0
Stolen Property Offenses	1	1	0	0
Drug/Narcotic Violations	93	84	79	3
Drug Equipment Violations	75	69	15	0
Gambling Offenses	0	0	0	0
Pornography/Obscene Material	0	0	0	0
Prostitution Offenses	0	0	0	0
Weapons Law Violations	0	0	0	0
Animal Cruelty	0	0	0	0
Total Group "A"	273	207	144	5

	Arrests	
Group "B" Arrests	Adult	Juvenile
Bad Checks	0	0
Curfew/Loitering/Vagrancy Violations	0	0
Disorderly Conduct	9	0
DUI	45	1
Drunkenness	0	0
Family Offenses, Nonviolent	1	0
Liquor Law Violations	4	0
Peeping Tom	0	0
Trespass of Real Property	2	1
All Other Offenses	415	0
Total Group "B"	476	2

Agency 2021 Crime Report

Nez Perce County Total

Population: 41,905 County: Nez Perce

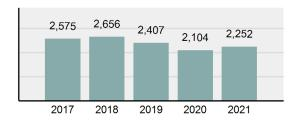
Offense Overview			
•	Offense Total	2,252	
•	% change from 2020	7.03%	
•	# of cleared offenses	1,075	
•	Percent Cleared	47.74%	
•	Group "A" Crime Rate per 100,000 population	5,374.06	
•	Summary based reporting crime rate per 100,000 populated is calculated for other state crime comparisons only.	2,068.97	

•	Offense Total	2,252
•	% change from 2020	7.03%
•	# of cleared offenses	1,075
•	Percent Cleared	47.74%
•	Group "A" Crime Rate per 100,000 population	5,374.06
•	Summary based reporting crime rate per 100,000 populated is calculated for other state crime comparisons only.	2,068.97
est	Overview	

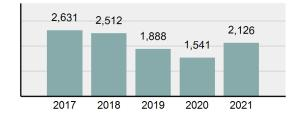
Arrest Overview

•	Arrest Total	2,126
•	% change from 2020	37.96%
•	Adult Arrest total	1,978
•	Juvenile Arrest total	148
•	Arrest Rate per 100,000 population	5,073.38

Total Offenses - 5 year trend



Total Arrests - 5 year trend



	Offenses		Arrests	
Group "A" Offenses	# Reported	# Cleared	Adult	Juvenile
Murder	4	2	2	1
Negligent Manslaughter	1	1	1	0
Rape	22	11	6	1
Sodomy	2	0	0	0
Sexual Assault w/Obj	1	0	0	0
Fondling	29	9	5	4
Aggravated Assault	42	34	31	9
Simple Assault	296	234	184	30
Intimidation	35	30	19	3
Kidnapping	1	0	0	0
Incest	4	0	0	0
Statutory Rape	1	0	0	0
Human Trafficking, Commercial Sex Acts	0	0	0	0
Human Trafficking, Involuntary Servitude	0	0	0	0
Robbery	2	1	2	0
Burglary/Breaking and Entering	175	38	50	8
Larceny/Theft Offenses	580	90	76	13
Motor Vehicle Theft	41	5	2	0
Arson	1	1	1	1
Destruction Of Property	268	77	40	17
Counterfeiting/Forgery	12	0	1	0
Fraud Offenses	129	3	1	1
Embezzlement	6	1	0	0
Extortion/Blackmail	0	0	0	0
Bribery	0	0	0	0
Stolen Property Offenses	13	5	0	1
Drug/Narcotic Violations	291	266	238	15
Drug Equipment Violations	271	255	71	5
Gambling Offenses	0	0	0	0
Pornography/Obscene Material	3	1	0	2
Prostitution Offenses	0	0	0	0
Weapons Law Violations	22	11	4	1
Animal Cruelty	0	0	0	0
Total Group "A"	2,252	1,075	734	112

	Arrests	
Group "B" Arrests	Adult	Juvenile
Bad Checks	0	0
Curfew/Loitering/Vagrancy Violations	0	0
Disorderly Conduct	90	10
DUI	173	5
Drunkenness	0	0
Family Offenses, Nonviolent	18	2
Liquor Law Violations	14	3
Peeping Tom	0	0
Trespass of Real Property	23	3
All Other Offenses	926	13
Total Group "B"	1,244	36