Agency 2021 Crime Report

AMERICAN FALLS Police Department

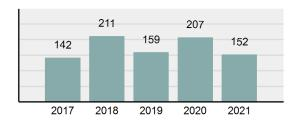
Population: 4,280 County: Power

Offense Overview			
•	Offense Total	152	
•	% change from 2020	-26.57%	
•	# of cleared offenses	103	
•	Percent Cleared	67.76%	
•	Group "A" Crime Rate per 100,000 population	3,551.40	
•	Summary based reporting crime rate per 100,000 populated is calculated for other state crime comparisons only.	1,074.77	

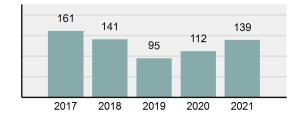
Arrest Overview

•	Arrest Total	139
•	% change from 2020	24.11%
•	Adult Arrest total	126
•	Juvenile Arrest total	13
•	Arrest Rate per 100,000 population	3,247.66

Total Offenses - 5 year trend



Total Arrests - 5 year trend



	Offenses		Arre	ests
Group "A" Offenses	# Reported	# Cleared	Adult	Juvenile
Murder	0	0	0	0
Negligent Manslaughter	0	0	0	0
Rape	0	0	0	0
Sodomy	0	0	0	0
Sexual Assault w/Obj	0	0	0	0
Fondling	0	0	0	0
Aggravated Assault	5	4	3	0
Simple Assault	30	29	15	1
Intimidation	0	0	0	0
Kidnapping	0	0	0	0
Incest	0	0	0	0
Statutory Rape	0	0	0	0
Human Trafficking, Commercial Sex Acts	0	0	0	0
Human Trafficking, Involuntary Servitude	0	0	0	0
Robbery	1	1	3	0
Burglary/Breaking and Entering	2	0	0	0
Larceny/Theft Offenses	27	9	1	0
Motor Vehicle Theft	10	6	3	0
Arson	1	1	0	1
Destruction Of Property	28	10	3	5
Counterfeiting/Forgery	0	0	0	0
Fraud Offenses	2	1	1	0
Embezzlement	0	0	0	0
Extortion/Blackmail	0	0	0	0
Bribery	0	0	0	0
Stolen Property Offenses	3	3	1	0
Drug/Narcotic Violations	20	18	19	2
Drug Equipment Violations	21	19	5	0
Gambling Offenses	0	0	0	0
Pornography/Obscene Material	0	0	0	0
Prostitution Offenses	0	0	0	0
Weapons Law Violations	2	2	2	0
Animal Cruelty	0	0	0	0
Total Group "A"	152	103	56	9

	Arrests	
Group "B" Arrests	Adult	Juvenile
Bad Checks	0	0
Curfew/Loitering/Vagrancy Violations	0	0
Disorderly Conduct	0	0
DUI	21	1
Drunkenness	1	0
Family Offenses, Nonviolent	0	0
Liquor Law Violations	2	1
Peeping Tom	0	0
Trespass of Real Property	4	0
All Other Offenses	42	2
Total Group "B"	70	4

Agency 2021 Crime Report

POWER County Sheriff's Office

Population: 3,511 County: Power

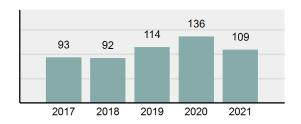
•	Offense Total	109
•	% change from 2020	-19.85%
•	# of cleared offenses	53
•	Percent Cleared	48.62%
•	Group "A" Crime Rate per 100,000 population	3,104.53
•	Summary based reporting crime rate per 100,000 populated is calculated for other state crime comparisons only.	1,082.31

Arrest	

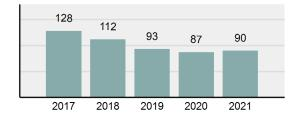
Offense Overview

•	Arrest Total	90
•	% change from 2020	3.45%
•	Adult Arrest total	82
•	Juvenile Arrest total	8
•	Arrest Rate per 100,000 population	2,563.37

Total Offenses - 5 year trend



Total Arrests - 5 year trend



	Offenses		Arrests	
Group "A" Offenses	# Reported	# Cleared	Adult	Juvenile
Murder	0	0	0	0
Negligent Manslaughter	0	0	0	0
Rape	1	1	0	0
Sodomy	0	0	0	0
Sexual Assault w/Obj	0	0	0	0
Fondling	1	1	0	0
Aggravated Assault	4	4	2	0
Simple Assault	22	18	8	1
Intimidation	1	1	1	0
Kidnapping	0	0	0	0
Incest	0	0	0	0
Statutory Rape	0	0	0	0
Human Trafficking, Commercial Sex Acts	0	0	0	0
Human Trafficking, Involuntary Servitude	0	0	0	0
Robbery	0	0	0	0
Burglary/Breaking and Entering	6	1	1	0
Larceny/Theft Offenses	22	6	2	1
Motor Vehicle Theft	5	0	0	0
Arson	0	0	0	0
Destruction Of Property	17	1	1	0
Counterfeiting/Forgery	0	0	0	0
Fraud Offenses	2	0	0	0
Embezzlement	0	0	0	0
Extortion/Blackmail	0	0	0	0
Bribery	0	0	0	0
Stolen Property Offenses	5	2	1	0
Drug/Narcotic Violations	10	9	4	1
Drug Equipment Violations	12	8	4	1
Gambling Offenses	0	0	0	0
Pornography/Obscene Material	0	0	0	0
Prostitution Offenses	0	0	0	0
Weapons Law Violations	1	1	0	0
Animal Cruelty	0	0	0	0
Total Group "A"	109	53	24	4

	Arrests	
Group "B" Arrests	Adult	Juvenile
Bad Checks	0	0
Curfew/Loitering/Vagrancy Violations	0	0
Disorderly Conduct	0	0
DUI	15	0
Drunkenness	0	0
Family Offenses, Nonviolent	0	0
Liquor Law Violations	1	0
Peeping Tom	0	0
Trespass of Real Property	4	0
All Other Offenses	38	4
Total Group "B"	58	4

Agency 2021 Crime Report

Power County Total

Offense Overview

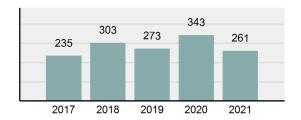
Population: 7,791 County: Power

•	Offense Total	261
•	% change from 2020	-23.91%
•	# of cleared offenses	156
•	Percent Cleared	59.77%
•	Group "A" Crime Rate per 100,000 population	3,350.02
•	Summary based reporting crime rate per 100,000 populated is calculated for other state crime comparisons only.	1,078.17

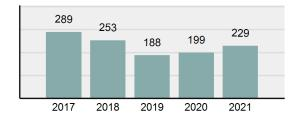
Arrest	Overview

•	Arrest Total	229
•	% change from 2020	15.08%
•	Adult Arrest total	208
•	Juvenile Arrest total	21
•	Arrest Rate per 100,000 population	2,939.29

Total Offenses - 5 year trend



Total Arrests - 5 year trend



	Offenses		Arrests	
Group "A" Offenses	# Reported	# Cleared	Adult	Juvenile
Murder	0	0	0	0
Negligent Manslaughter	0	0	0	0
Rape	1	1	0	0
Sodomy	0	0	0	0
Sexual Assault w/Obj	0	0	0	0
Fondling	1	1	0	0
Aggravated Assault	9	8	5	0
Simple Assault	52	47	23	2
Intimidation	1	1	1	0
Kidnapping	0	0	0	0
Incest	0	0	0	0
Statutory Rape	0	0	0	0
Human Trafficking, Commercial Sex Acts	0	0	0	0
Human Trafficking, Involuntary Servitude	0	0	0	0
Robbery	1	1	3	0
Burglary/Breaking and Entering	8	1	1	0
Larceny/Theft Offenses	49	15	3	1
Motor Vehicle Theft	15	6	3	0
Arson	1	1	0	1
Destruction Of Property	45	11	4	5
Counterfeiting/Forgery	0	0	0	0
Fraud Offenses	4	1	1	0
Embezzlement	0	0	0	0
Extortion/Blackmail	0	0	0	0
Bribery	0	0	0	0
Stolen Property Offenses	8	5	2	0
Drug/Narcotic Violations	30	27	23	3
Drug Equipment Violations	33	27	9	1
Gambling Offenses	0	0	0	0
Pornography/Obscene Material	0	0	0	0
Prostitution Offenses	0	0	0	0
Weapons Law Violations	3	3	2	0
Animal Cruelty	0	0	0	0
Total Group "A"	261	156	80	13

	Arrests		
Group "B" Arrests	Adult	Juvenile	
Bad Checks	0	0	
Curfew/Loitering/Vagrancy Violations	0	0	
Disorderly Conduct	0	0	
DUI	36	1	
Drunkenness	1	0	
Family Offenses, Nonviolent	0	0	
Liquor Law Violations	3	1	
Peeping Tom	0	0	
Trespass of Real Property	8	0	
All Other Offenses	80	6	
Total Group "B"	128	8	